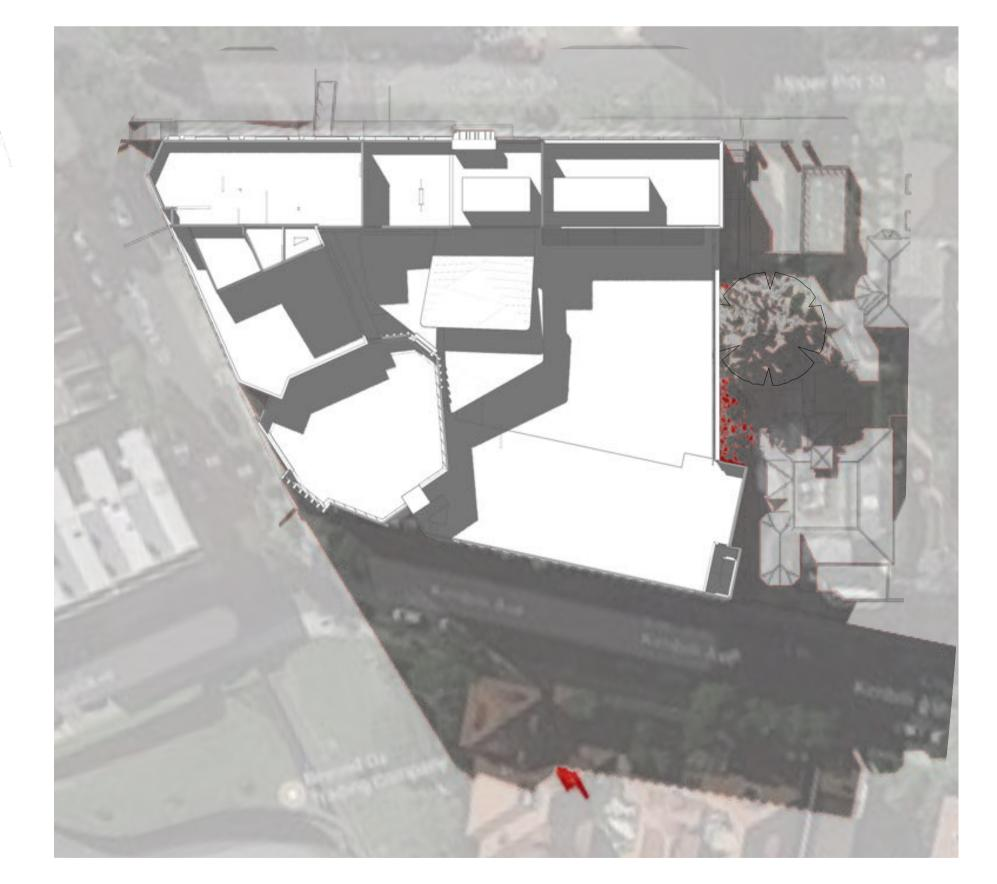
Azimuth 343.13° Elevation 30.76°

## Equinox





## Winter Solstice



Shadow Diagram 1pm June 21st Scale: 1:500

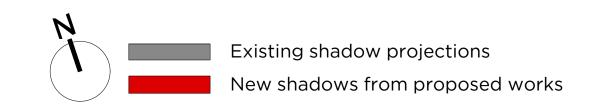


2 Shadow Diagram East Neighbour 1pm March/Sept 21st Scale: 1:200



Shadow Diagram East Neighbour 1pm June 21st Scale: 1:200








| PROJEC   | St. Aloysius' C                    | ollege SS | SDA  |    | PROJEC* | Т#  |
|----------|------------------------------------|-----------|------|----|---------|-----|
| CLIENT   | St Aloysius' C                     | ollege    |      |    | DWG#    |     |
| DWG      | Shadow Diagr                       | am Eleva  | tion | 1p | m       | DAU |
| CLIENT F | REF & CONTACT St Aloysius' College | DATE JUL  | +    | AL | REVISIO | N   |

C 9/4/18 SSDA Submission

pmdl.com.au

PMDL ARCHITECTURE + DESIGN PTY LTD AE NSW NOMINATED ARCHITECTS: ANDREW PENDER 5317 DAVID MORRIS 5865 PETER



AD MAJORA NATUS