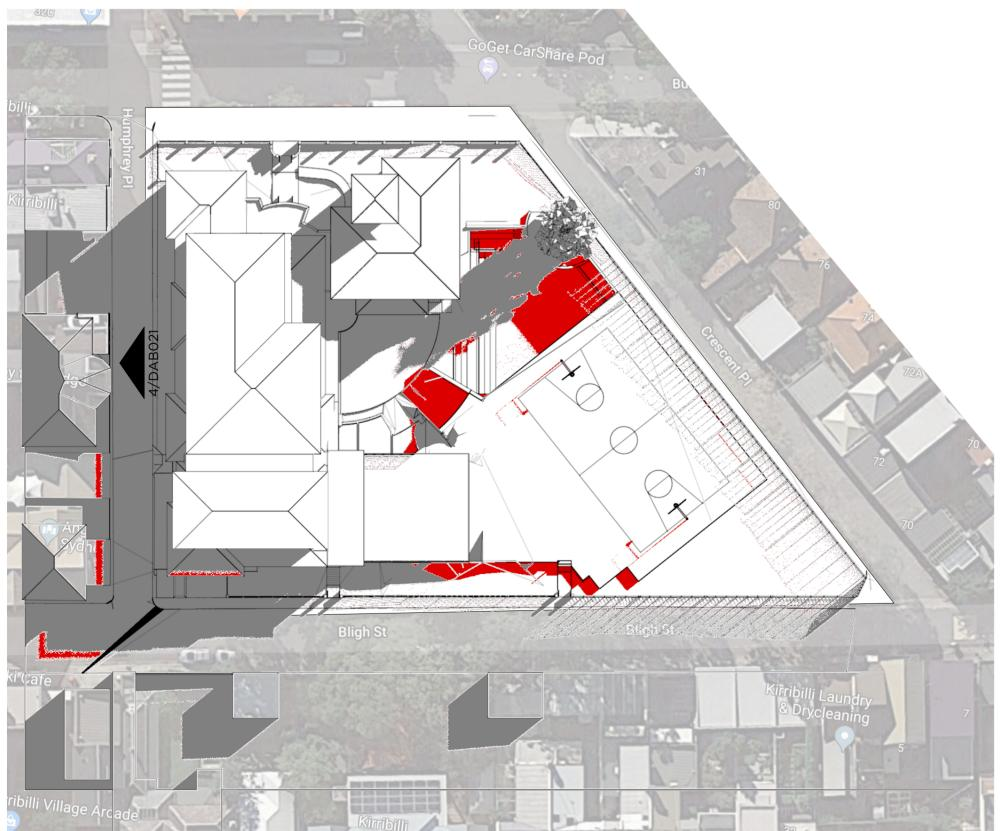
32C

Equinox - March/September 21st


Shadow Diagram 9am March/Sept 21st Scale: 1:500

## Winter Solstice - June 21st










Eastern elevation of neighbouring buildings along Humphrey Place





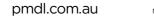
Eastern elevation of neighbouring buildings along Humphrey Place

Shadow Diagram 9am June 21st - Elevation Scale: 1:200 4

Existing shadow projections New shadows from proposed works

Λ

**PMDL** ARCHITECTURE INTERIORS MASTERPLANNING





DO NOT SCALE FROM DRAWING. USE FIGURED DIMENSIONS ONLY. CHECK ALL DIMENSIONS ON SITE BEFORE MANUFACTURE OR CONSTRUCTION. PROJECT # St. Aloysius' College SSDA CLIENT St Aloysius' College

Burton St - Shadow Diagrams

St Aloysius' College

DATE Feb 2018 DRAWN AL RE

SCALE 1:500@A1

100mm

2670

С

DAB021

C 9/4/18 SSDA Submission ISSUE DATE REVISION

