



1. moveable furniture



2. tree in raised deck


3. amphitheatre seating

## SSDA12 - W1 | Darling Drive Student Accommodation Client: **Urbanest ASPECT Studios**<sup>™</sup>





4. posts for temporary event bunting



5. moonlight cinema





Drawn: **RD/LN** Checked: **LN/SC** 





6. fixed and movable furniture



SECTION 1 - NORTH/SOUTH


## SSDA12 - W1 | Darling Drive Student Accommodation Client: **Urbanest ASPECT Studios**<sup>™</sup>



1. Lush planting with decorative climber








4. Dynamic paving



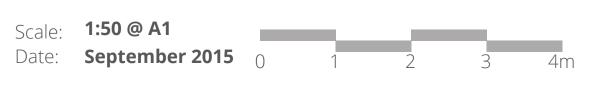


Drawn: **RD/LN** Checked: **LN/SC** 

urba**nest** 




5. Potential art lighting under





Dwg no. : **15027-SSDA12-05** Rev: **A** 





1. Expanded mesh fence - 1800 high



1. Mesh fence - 1800 high

## SSDA12 - W1 | Darling Drive Student Accommodation Client: **Urbanest ASPECT Studios**<sup>™</sup>

2. Chainwire fence with decorative climber



3. Seat steps



4. Playful 'button' overlay

SECTION 3 - EAST / WEST DETAIL OF AMPHITHEATRE AND FENCE

