SUTHERLAND HOSPITAL KINGSWAY & KAREENA RD, CARINGBAH, NSW

DRAWING SCHEDULE

DRAWING TITLE DRAWING NO.

COVER SHEET 000

LANDSCAPE MASTERPLAN 100

201	SETOUT AND GRADING- GROUND FLOOR
202	SETOUT AND GRADING- GROUND FLOOR
203	SETOUT AND GRADING- GROUND FLOOR
204	SETOUT AND GRADING- GROUND FLOOR
205	SETOUT AND GRADING- GROUND FLOOR
300	MATERIALS SCHEDULE
301	HARDWORKS-GROUND FLOOR
302	HARDWORKS-GROUND FLOOR
303	HARDWORKS-GROUND FLOOR
304	HARDWORKS-GROUND FLOOR
305	HARDWORKS-GROUND FLOOR

400	PLANTING SCHEDULE
401	PLANTING PLAN
402	PLANTING PLAN
403	PLANTING PLAN
404	PLANTING PLAN
405	PLANTING PLAN

501	SECTIONS
502	SECTIONS

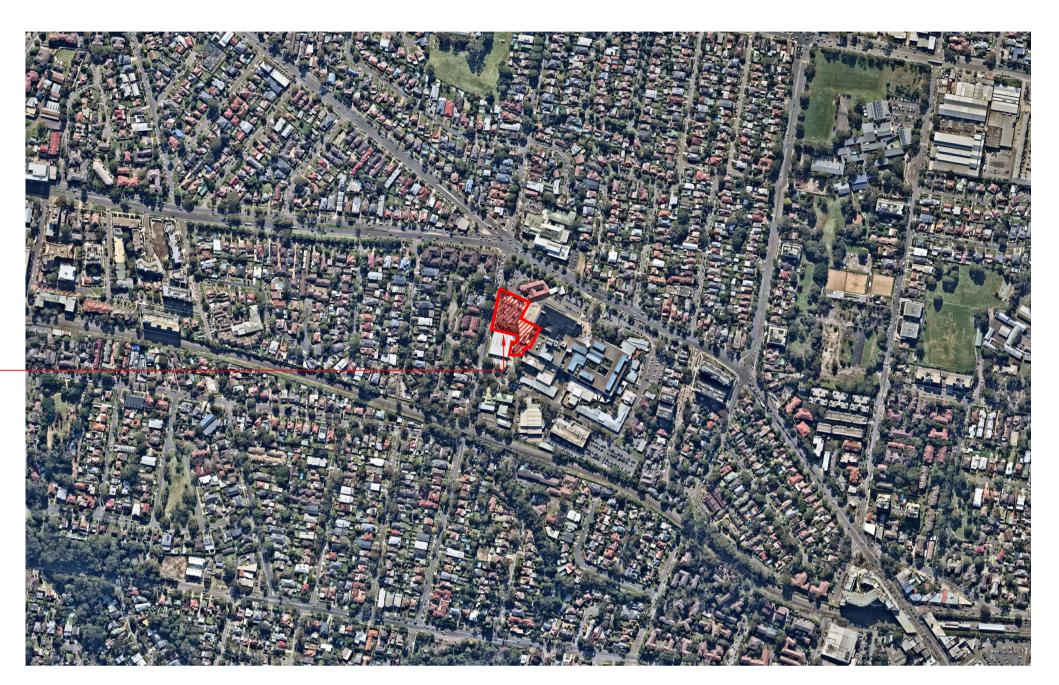
600	LANDSCAPE DETAILS
620	LANDSCAPE DETAILS
630	LANDSCAPE DETAILS
631	LANDSCAPE DETAILS
650	LANDSCAPE DETAILS

LANDSCAPE SPECIFICATION L-SP001



LOCATION PLAN

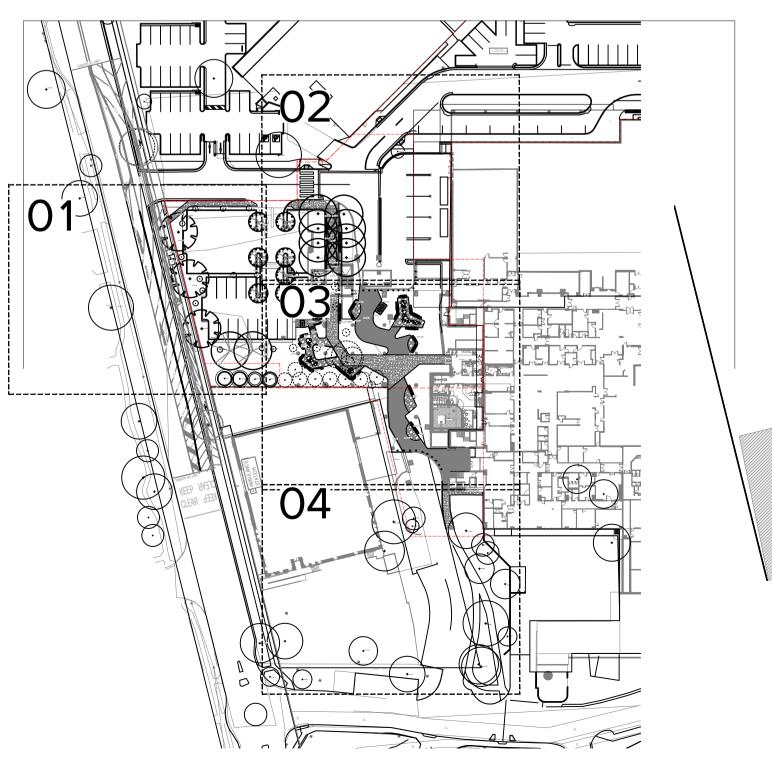
SCALE: NTS



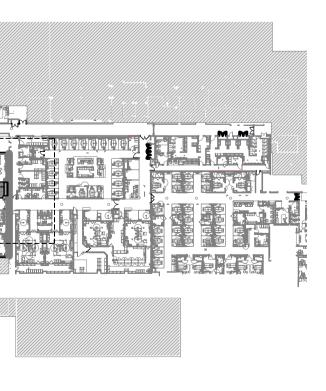
SITE-

KEY PLAN

LANDSCAPE MASTERPLAN SCALE: 1:1000@A1



Copyright remains the property of Arcadia Design Group Pty Ltd. Use only figured dimensions. Any other required dimensions are to be referred to and supplied by the landscape architect. All discrepancies to be referred to the project manager and Arcadia Design Group Pty Ltd prior to construction. Ensure compliance with the Building Code of Australia and all relevant Australian Standards and Authority requirements.



E05-

Key Plan



1 70% TENDER Issue Revision Description Drawn Check Date Not for Construction

SE CT 23.02.21

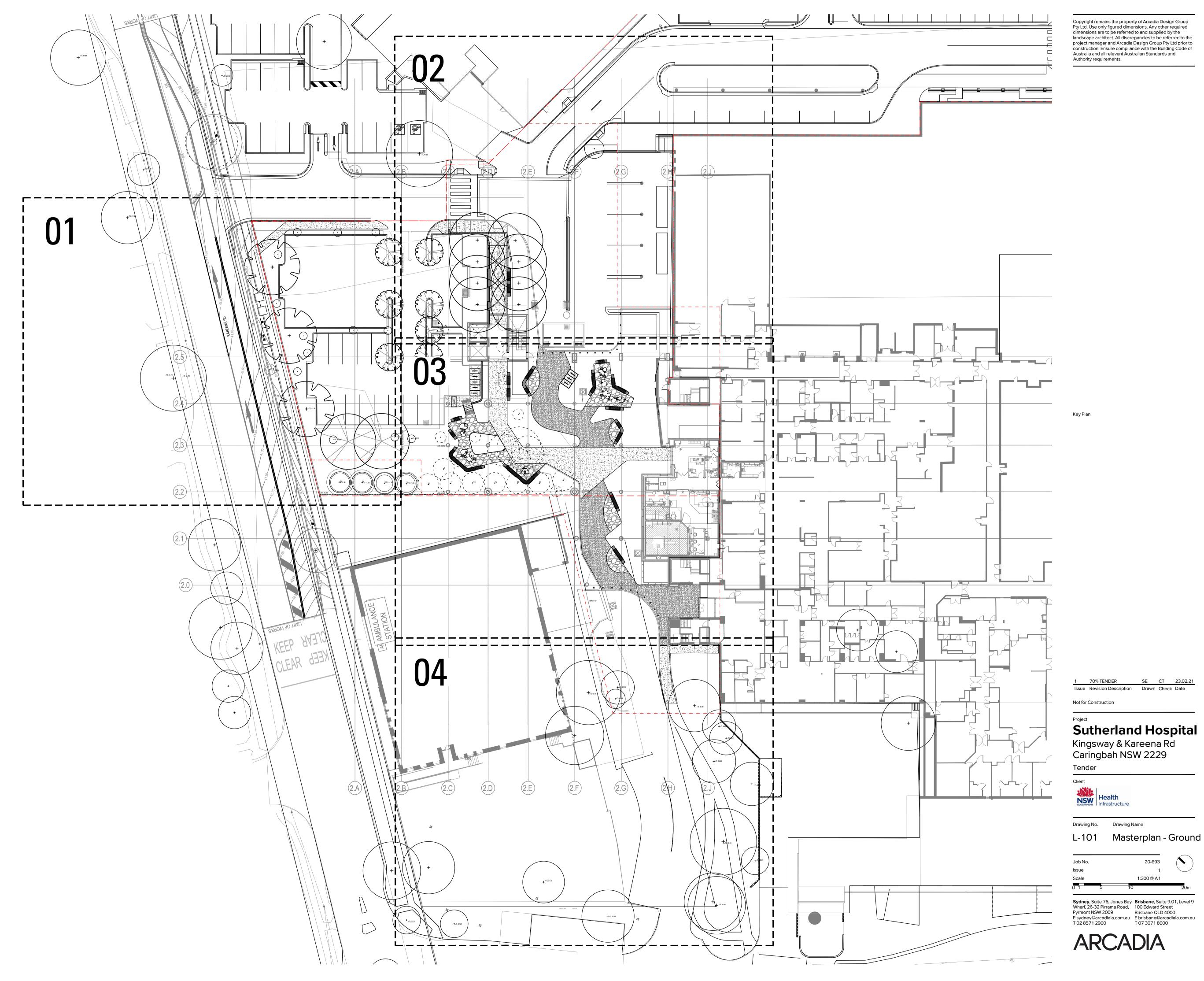
Project **Sutherland Hospital** Kingsway & Kareena Rd Caringbah NSW 2229 Tender Client **NSW** GOVERNMENT Health Infrastructure Drawing No. Drawing Name L-100 Coversheet

20-693 Job No 1:100@A1 4 5

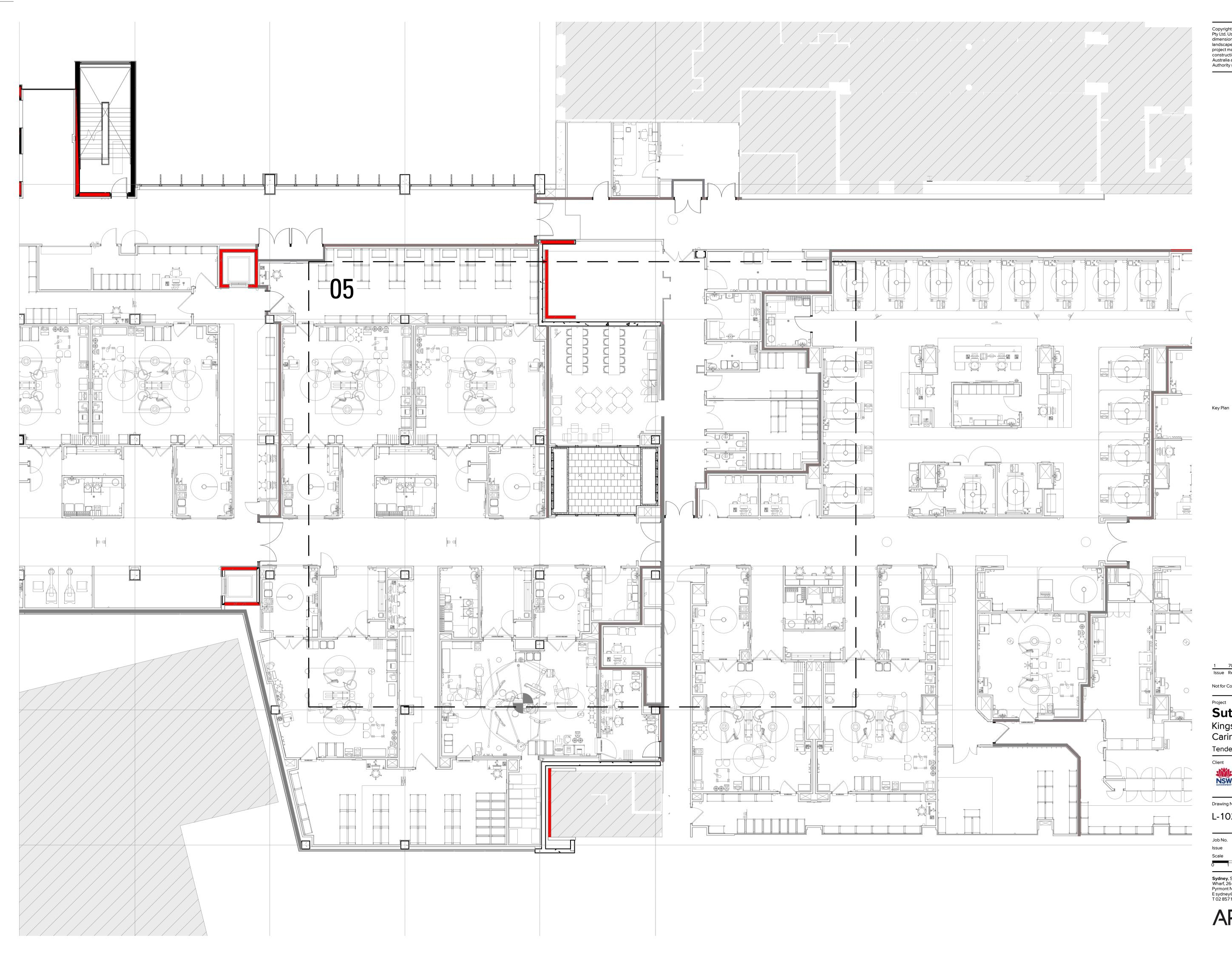
Esydney@arcadiala.com.au T 02 8571 2900 T 07 3071 8000

Sydney, Suite 76, Jones BayBrisbane, Suite 9.01, Level 9Wharf, 26-32 Pirrama Road,
Pyrmont NSW 2009100 Edward StreetBrisbane QLD 4000Brisbane QLD 4000

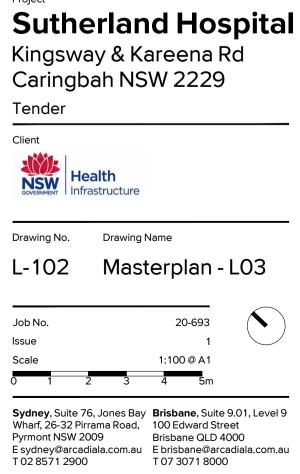
ARCADIA



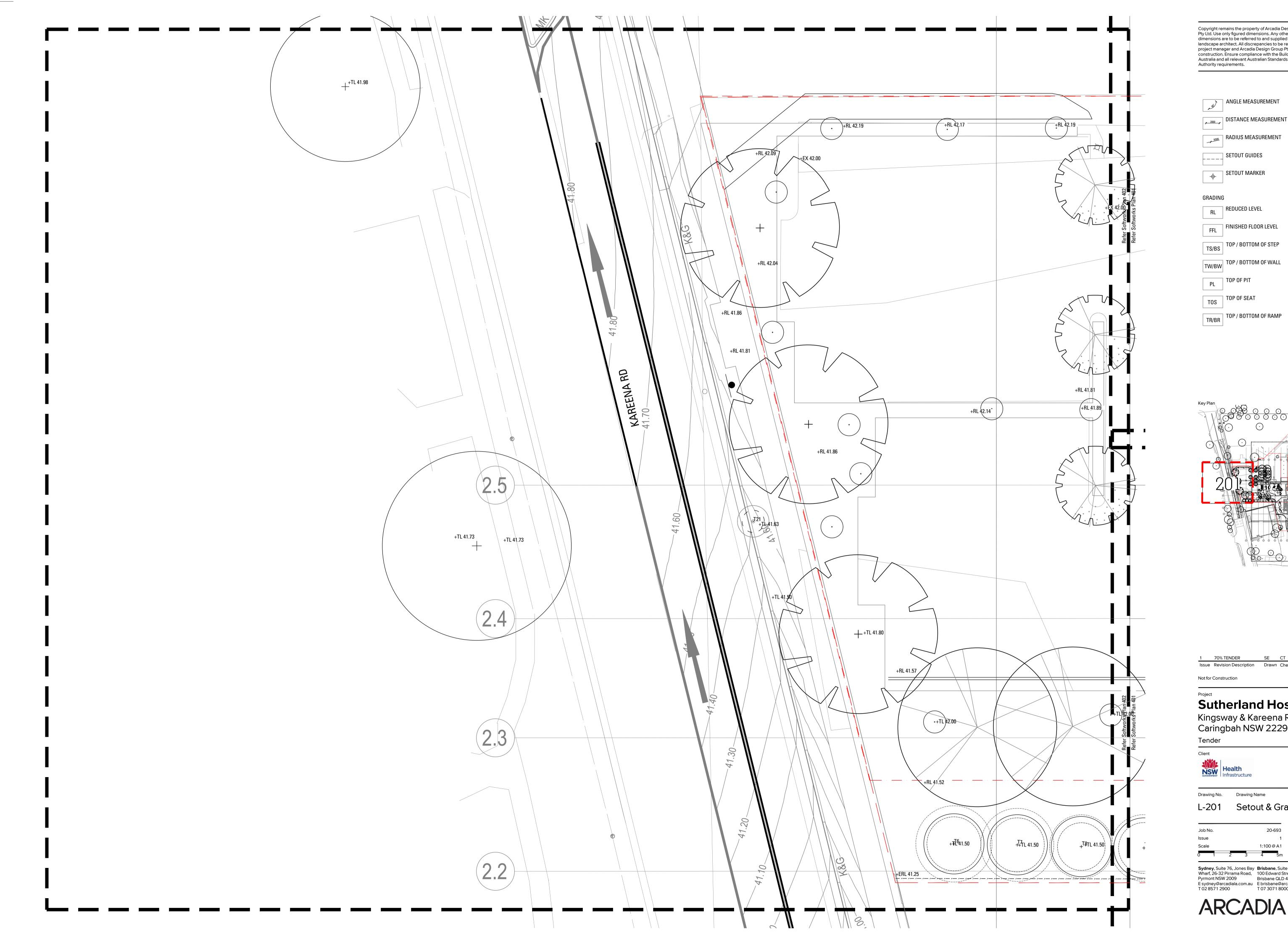
1	70% TENDER	SE	СТ	23.02.21			
Issue	Revision Description	Drawn	Check	Date			
Not for Construction							

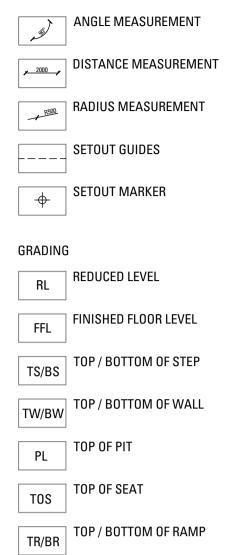


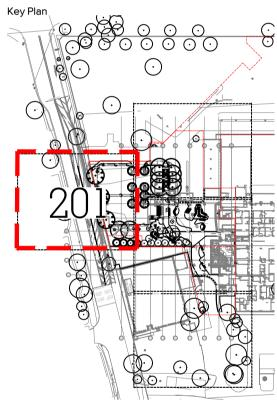
1	70% TENDER	SE	СТ	23.02.21			
Issue	Revision Description	Drawn	Check	Date			
Not for Construction							
Project							
Sutherland Hospital							



ARCADIA

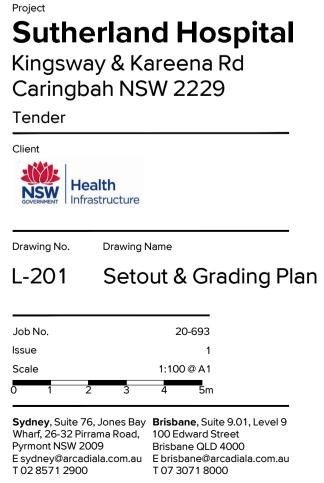


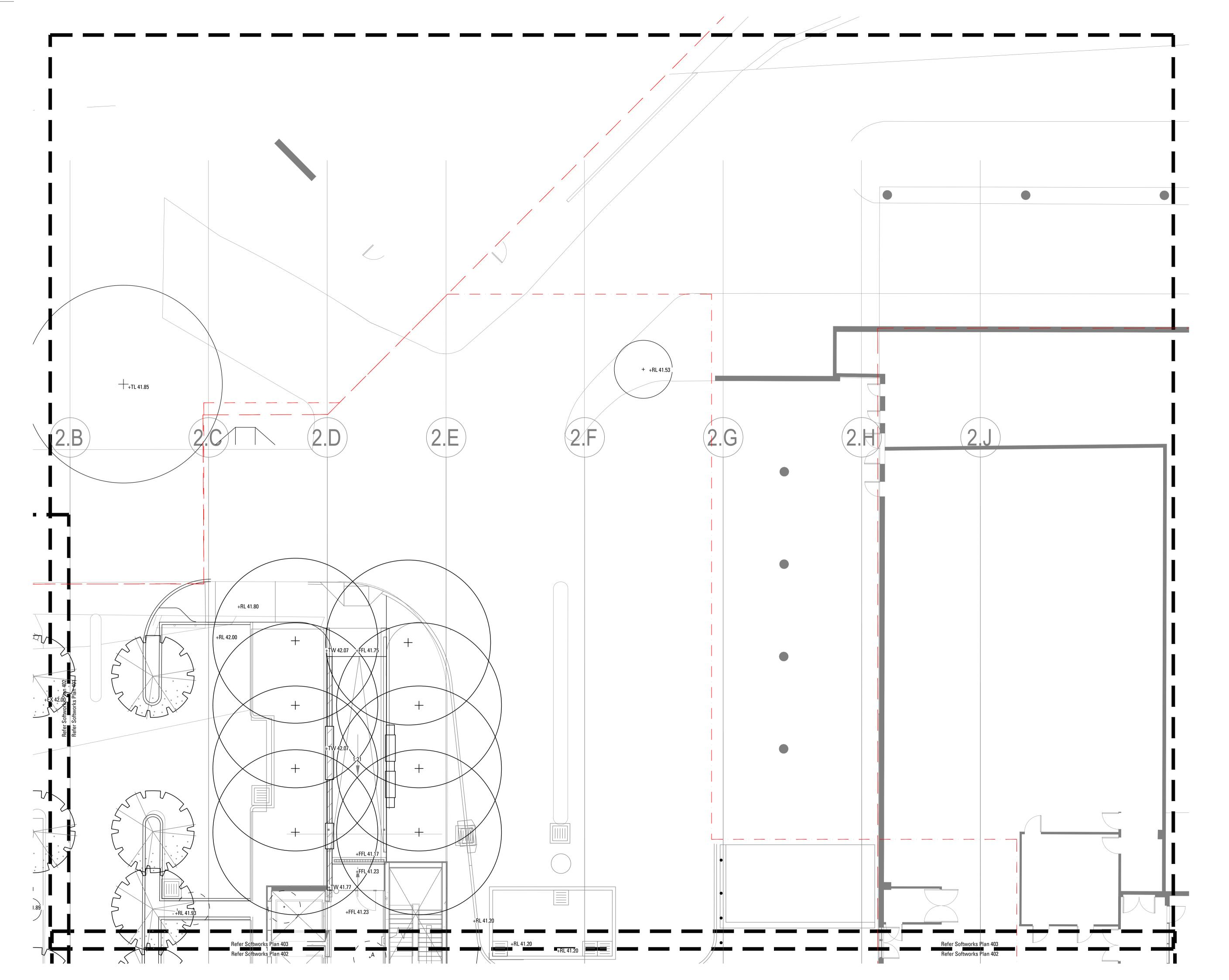


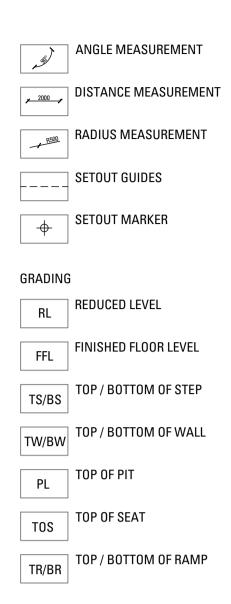


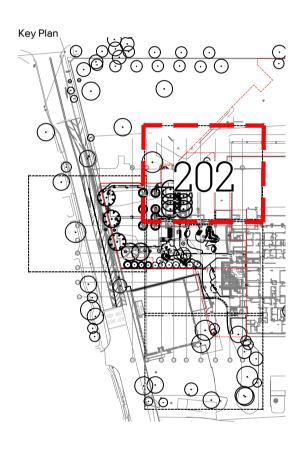
SE CT 23.02.21 1 70% TENDER Issue Revision Description Drawn Check Date



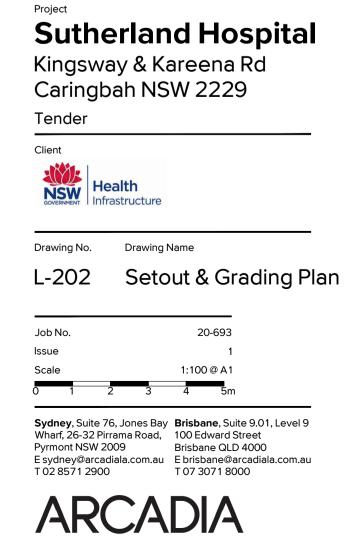


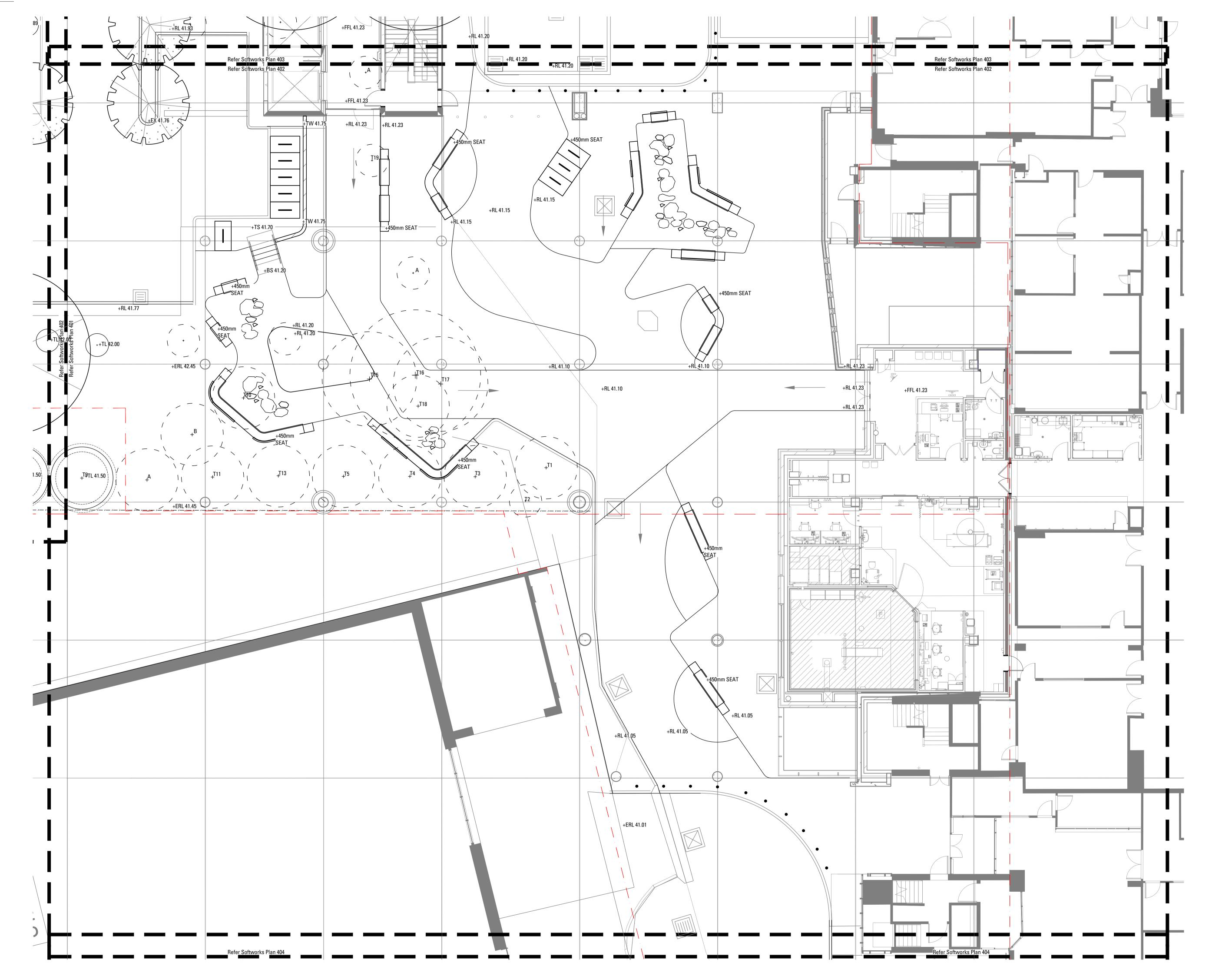


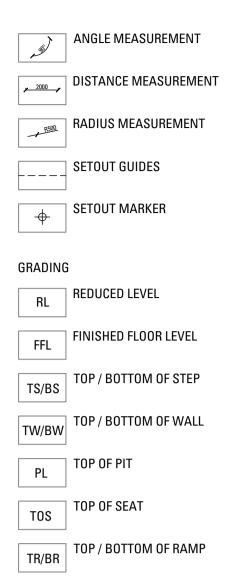


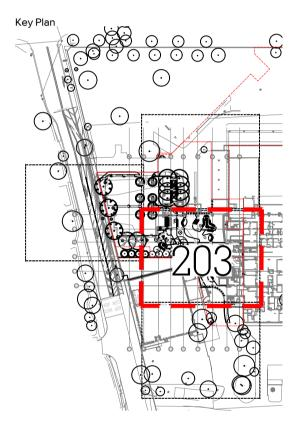


1 70% TENDER SE CT 23.02.21 Issue Revision Description Drawn Check Date

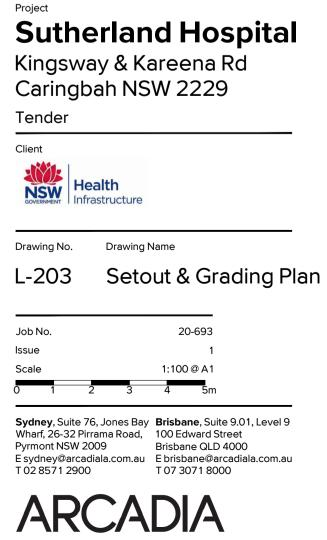


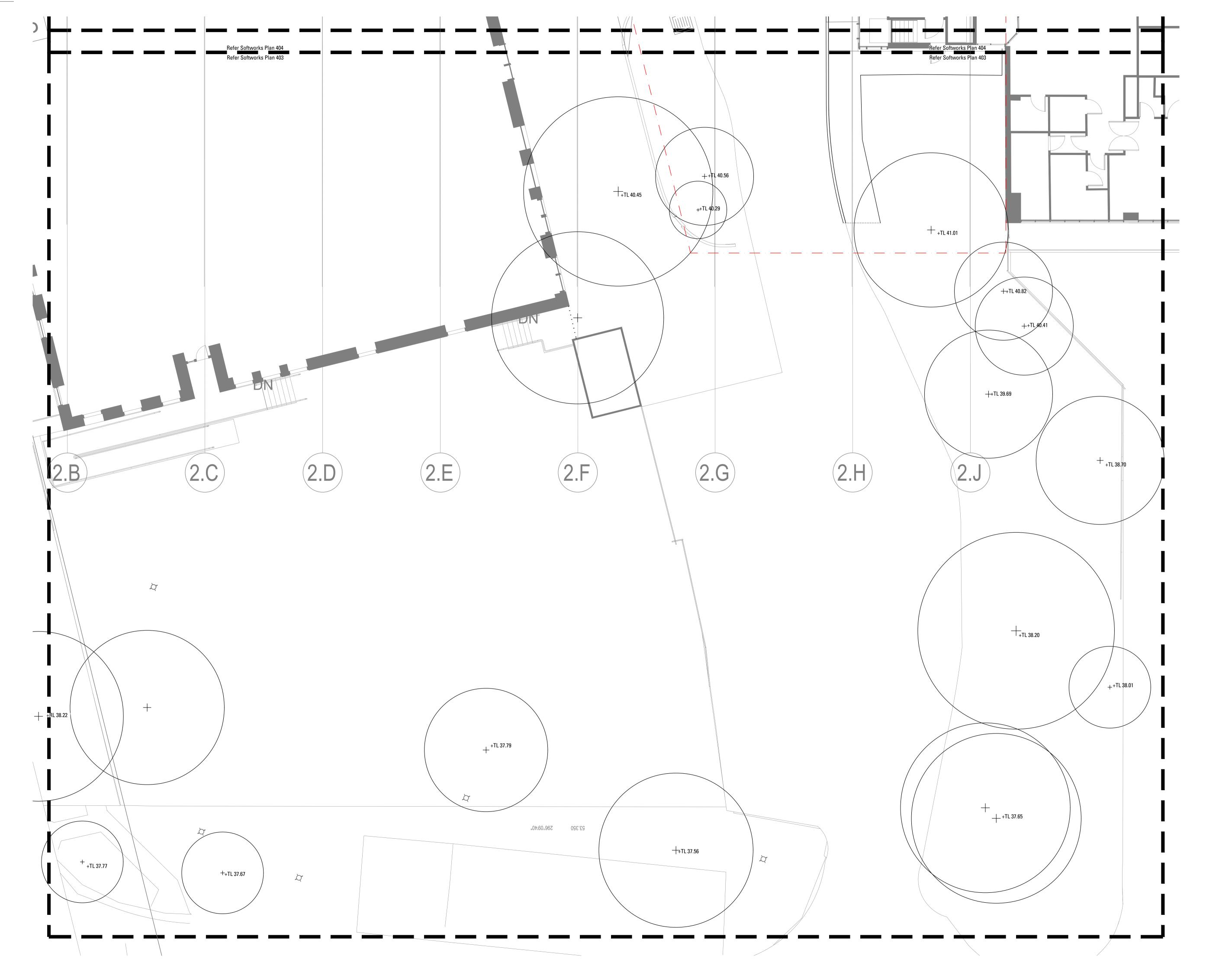


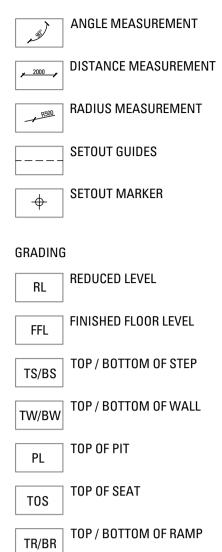


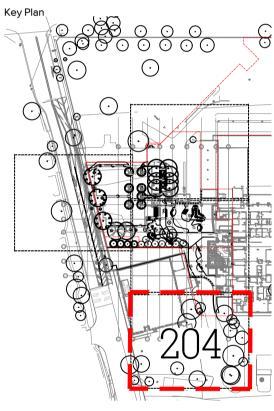


1	70% TENDER	SE	СТ	23.02.21				
lssue	Revision Description	Drawn	Check	Date				
Net for Construction								







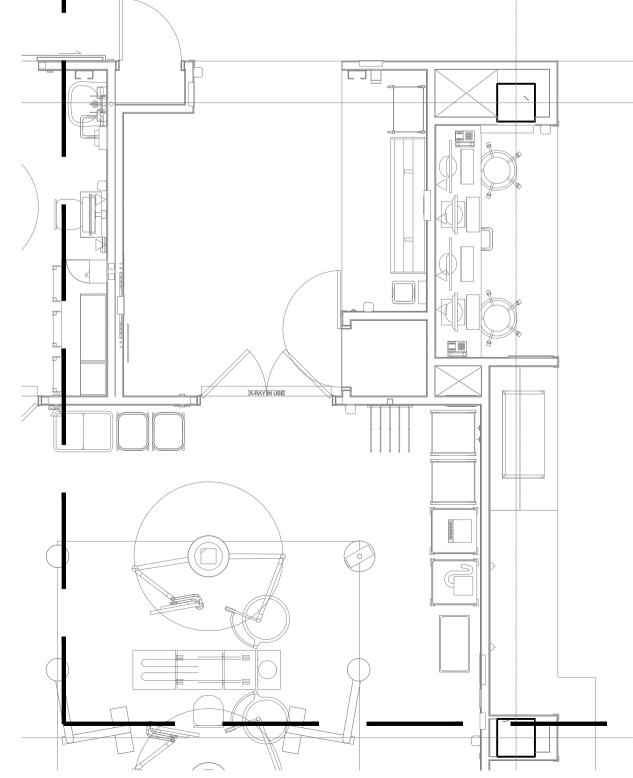


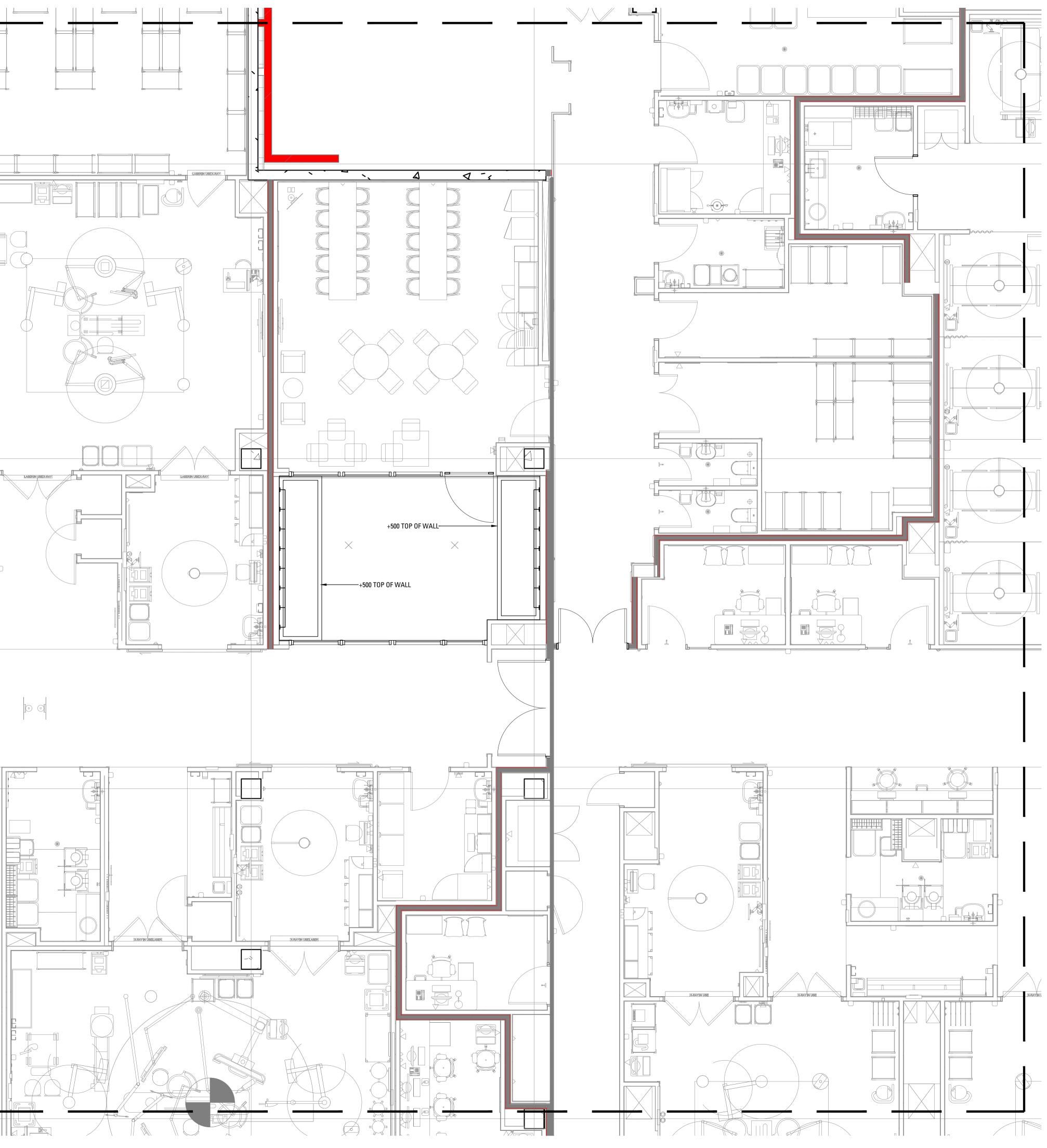
1	70% TENDER	SE	СТ	23.02.21				
Issue	Revision Description	Drawn	Check	Date				
Not for Construction								

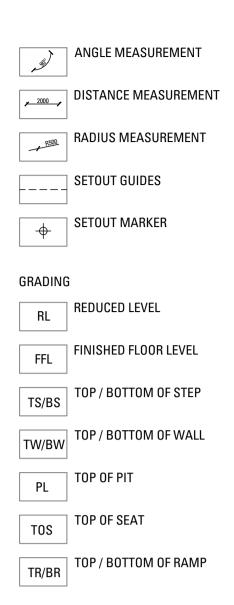
Project Sutherland Hospital Kingsway & Kareena Rd Caringbah NSW 2229 Tender Client Health Infrastructure Drawing No. Drawing Name L-204 Setout & Grading Plan Job No. 20-693 Issue 1 1:100@A1 Scale 4 5m 2 3 Sydney, Suite 76, Jones BayBrisbane, Suite 9.01, Level 9Wharf, 26-32 Pirrama Road,
Pyrmont NSW 2009100 Edward StreetBrisbane QLD 4000Brisbane@arcadiala.com.auT 02 8571 2900T 07 3071 8000

ARCADIA

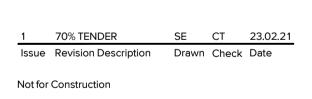








Key Plan 205 5666 000



Project Sutherland Hospital Kingsway & Kareena Rd Caringbah NSW 2229					
Tender					
Client					
Health Infrastructure					
Drawing No. Drawing Name					
L-205 Setout & Grading Plan					
Job No. 20-693					
Issue 1					
Scale 1:50 @ A1					
0 0.5 1 1.5 2 2.5m					
Sydney, Suite 76, Jones Bay Wharf, 26-32 Pirrama Road, Pyrmont NSW 2009Brisbane, Suite 9.01, Level 9Esydney@arcadiala.com.au T 02 8571 2900100 Edward Street Brisbane QLD 4000 E brisbane@arcadiala.com.au T 07 3071 8000					

ARCADIA

CODE	ТҮРЕ	DETAIL	LOCATION	PRODUCT INFORMATION	MATERIAL	CONSTRUCTION NOTES
	PAVING & SURFACES					
Pl		01/600	Refer Landscape Plans	Colour - Grey Cement, Finish - Exposed Aggregate	Insitu concrete to Engineers Specification	Refer to Detail and Specificatio
P2	Unit pavers on pedestals	03/600	Refer Landscape Plans		-	Refer to Detail and Specification
P3	Feature unit pavers on grade	04/600	Refer Landscape Plans	Equal to Gosford Quarries	30mm thick Sandstone Crazy Pave, mortar to match sandstone colour	Refer to Detail and Specification
P4	Exposed Ag Paving	05/600	Refer Landscape Plans	Grey Cement CCS.Oxide Colour: Ghost Gum; Exposed Aggregate	Concrete to Engineers specification.	Refer to Detail and Specificatio
TGSI	Tactile Studs	N/A	Stairs, Ramps, Refer Landscape Plans	Equal to Allsafe Flooring, TIS 008-8BK	Aluminium, black, epoxy fixed	Refer to Detail and Specificatio
	EDGING					
SE		06/600	Refer Landscape Plans	Galvanised Mild steel, 100x3mm in longest lengths; 10x10x200mm long	Mild galvanised steel with galvanised fixings	Refer to Detail and Specification
	WALLS					
Wla		01/610	Refer Landscape Plans	Formed Insitu Concrete.	Concrete to Engineers Specification	Refer to Detail and Specificatio
Wllb	Insitu Concrete Wall with Seat	02/610	Refer Landscape Plans	Formed Insitu Concrete.	Concrete to Engineers Specification	Refer to Detail and Specification
W2	Sandstone Wall	03/610	Refer Landscape Plans	Equal to Gosford Quarries	Concrete Footing to Engineers Specification	Refer to Detail and Specification
	HANDRAILS AND FENCING	G				
Hl	Handrail type l	01/620	Refer Landscape Plans	Tubular SS 38DIA handrails	Stainless Steel	Refer to Detail and Specification
	TIDNITIDE & DIVTIDEC					
Fla	FURNITURE & FIXTURES Bench seat on concrete	01/630	Refer Landscape Plans	Custom Design Refer to Detail	Aluminium Frame (Meteor); 30 x 40mm Innowood Slats FS04030S. Colour: Golden Oak; Concrete to Engineers Specification	Refer to Detail and Specification
Flb	Bench seat on concrete with backrest	02/630		Custom Design Refer to Detail	Aluminium Frame (Meteor); 30 x 40mm Innowood Slats FS04030S. Colour: Golden Oak; Concrete to Engineers Specification	Refer to Detail and Specificatio
F2a	Bench seat on sandstone	03/630	Refer Landscape Plans	Custom Design Refer to Detail	Aluminium Frame (Meteor); 30 x 40mm Innowood Slats FS04030S. Colour: Golden Oak; 500x500x1000 Sandstone Logs	Refer to Detail and Specification
F2b	Benchseat on sandstone with backrest	04/630	Refer Landscape Plans	Custom Design Refer to Detail	Aluminium Frame (Meteor); 30 x 40mm Innowood Slats FS04030S. Colour: Golden Oak; 500x500x1000 Sandstone Logs	Refer to Detail and Specificatio
F3	Sandstone Boulders	01/631	Refer Landscape Plans	Equal to Gosford Quarries	Boulders from Gosford Quarries to be selected by Landscape Architect	Refer to Detail and Specification
B1	Fixed Bollard	02/631	Refer Landscape Plans	Equal to Street Furniture Australia Slim Bollard B5, flat top		Refer to Specification
B2	Removable Bollard	03/631	Refer Landscape Plans	Equal to Street Furniture Australia Slim Bollard B5, flat top	Stainless Steel	Refer to Specification
BR	Bike Rack	04/631	Refer Landscape Plans	Equal to D.O.Smith and Sons, B004		Refer to Specification
PT	Planting trellis	06/650	Refer Landscape Plans	Equal to Ronstan AGS5 Easy Green Wire Trellis, Vertical	Trellis: Stainless steel AGS5	Refer to Specification

HARDWORKS
Refer Landscape Specification
UNIT PAVING ON PEDESTAL Refer Landscape Specification
UNIT PAVING ON GRADE Refer Landscape Specification
FEATURE CRAZY PAVING Refer Landscape Specification
P4 Refer Landscape Specification
ST1 STEPS TYPE 1 Refer Landscape Specification
DIRECTIONAL TACTILE Refer Landscape Specification
HANDRAIL TYPE 1 H1 Refer Landscape Specification
PRAM RAMP Refer Landscape Specification
STEEL EDGING Refer Landscape Specification
W1a INSITU CONCRETE WALL Refer Landscape Specification
W1b INSITU CONCRETE SEATING WALL Refer Landscape Specification
W2 SANDSTONE WALL Refer Landscape Specification
F1a BENCH SEAT - ON CONCRETE
F1b BENCH SEAT 1- ON SANDSTONE Refer Landscape Specification
F2a BENCH SEAT 2- ON SANDSTONE Refer Landscape Specification
F2b BENCH SEAT 2- ON SANDSTONE Refer Landscape Specification
BIKE RACK Refer Landscape Specification
• BOLLARD - FIXED B1 Refer Landscape Specification
• BOLLARD - REMOVABLE B2 Refer Landscape Specification
F3 SANDSTONE BOULDERS Refer Landscape Specification

Copyright remains the property of Arcadia Design Group Pty Ltd. Use only figured dimensions. Any other required dimensions are to be referred to and supplied by the landscape architect. All discrepancies to be referred to the project manager and Arcadia Design Group Pty Ltd prior to construction. Ensure compliance with the Building Code of Australia and all relevant Australian Standards and Authority requirements.

Key Plan

Not for Construction Project Sutherland Hospital Kingsway & Kareena Rd Caringbah NSW 2229 Tender Client Health Infrastructure Drawing No. Drawing Name

1 70% TENDER SE CT 23.02.21 Issue Revision Description Drawn Check Date

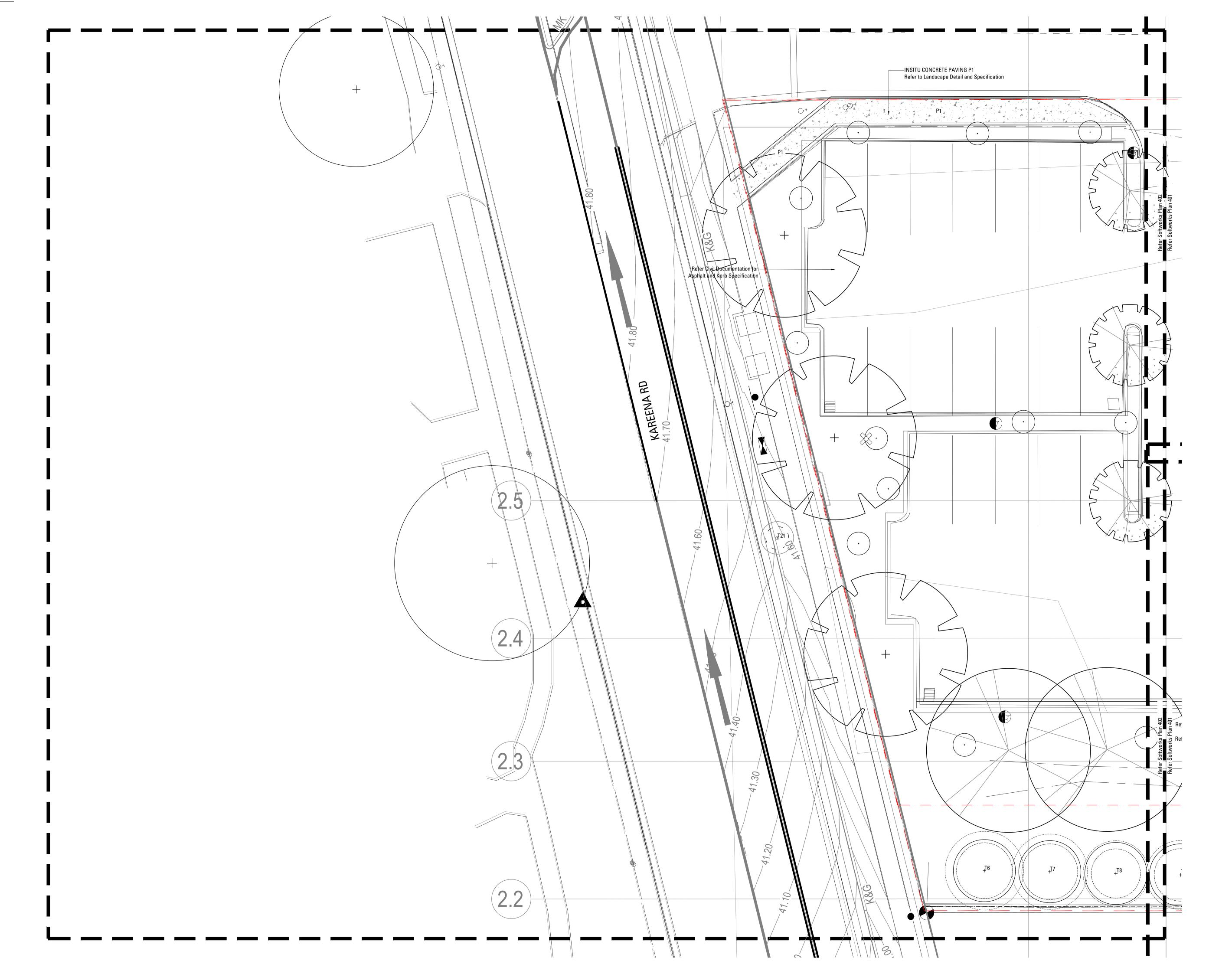
L-300 Materials Schedule

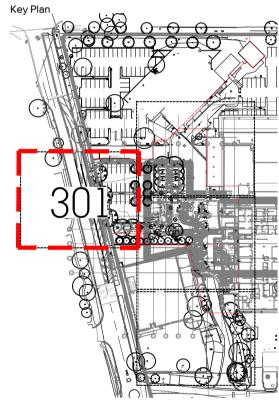
Job No. Issue Scale

20-693 1

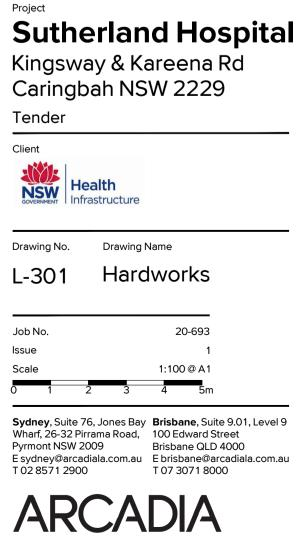
Sydney, Suite 76, Jones BayBrisbane, Suite 9.01, Level 9Wharf, 26-32 Pirrama Road,
Pyrmont NSW 2009100 Edward StreetBrisbane QLD 4000Brisbane@arcadiala.com.auT 02 8571 2900T 07 3071 8000

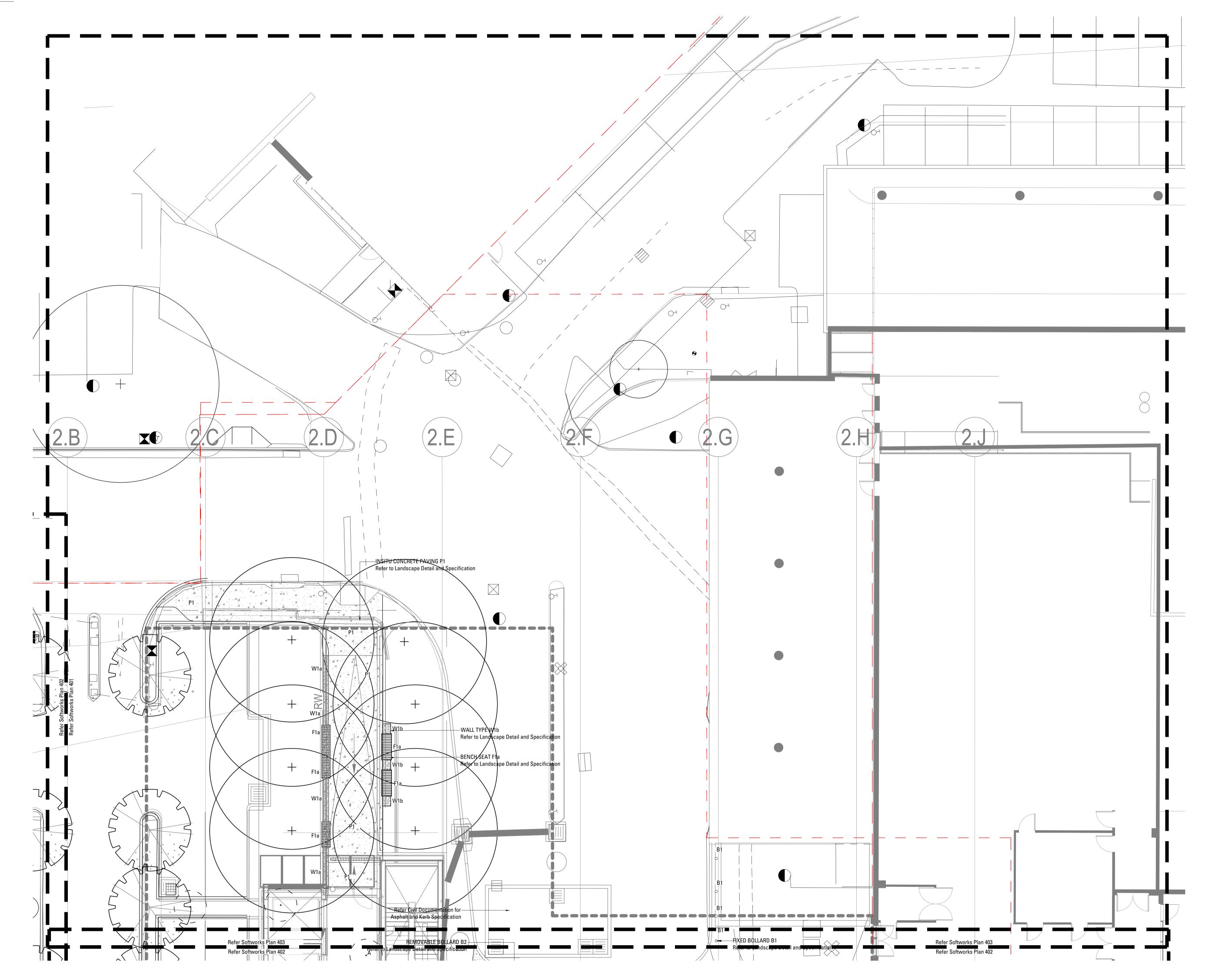
ARCADIA

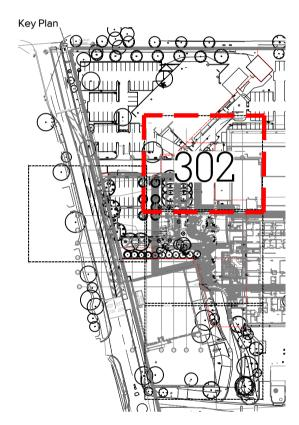




	1	70% TENDER	SE	СТ	23.02.21		
	Issue	Revision Description	Drawn	Check	Date		
Not for Construction							

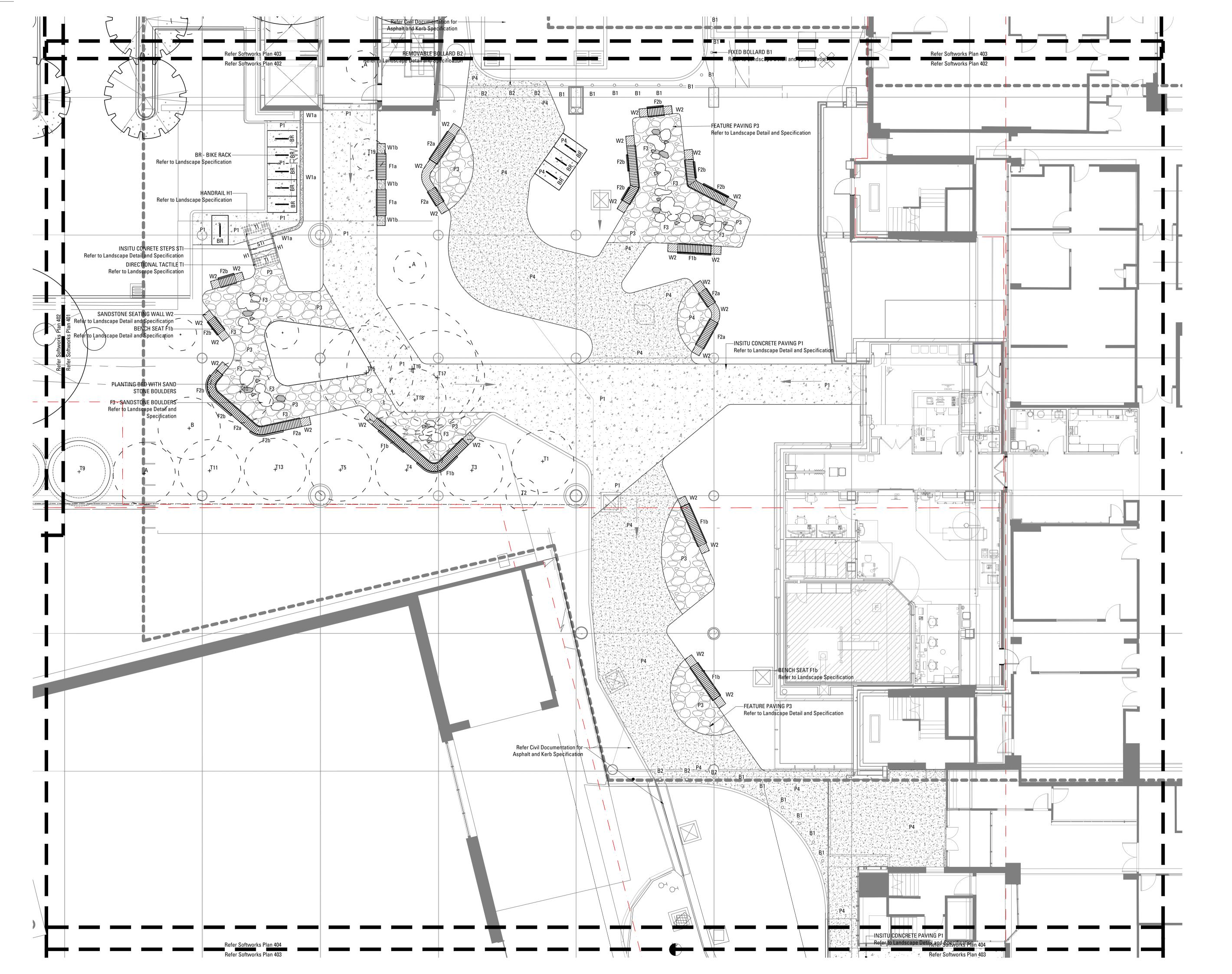


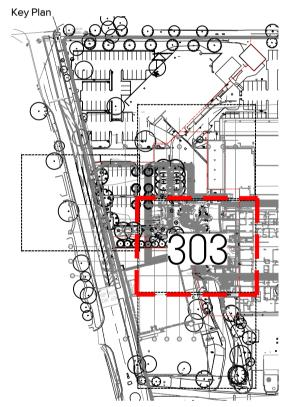




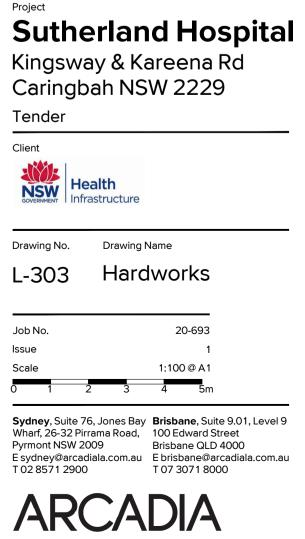
170% TENDERSECT23.02.21IssueRevision DescriptionDrawnCheckDate

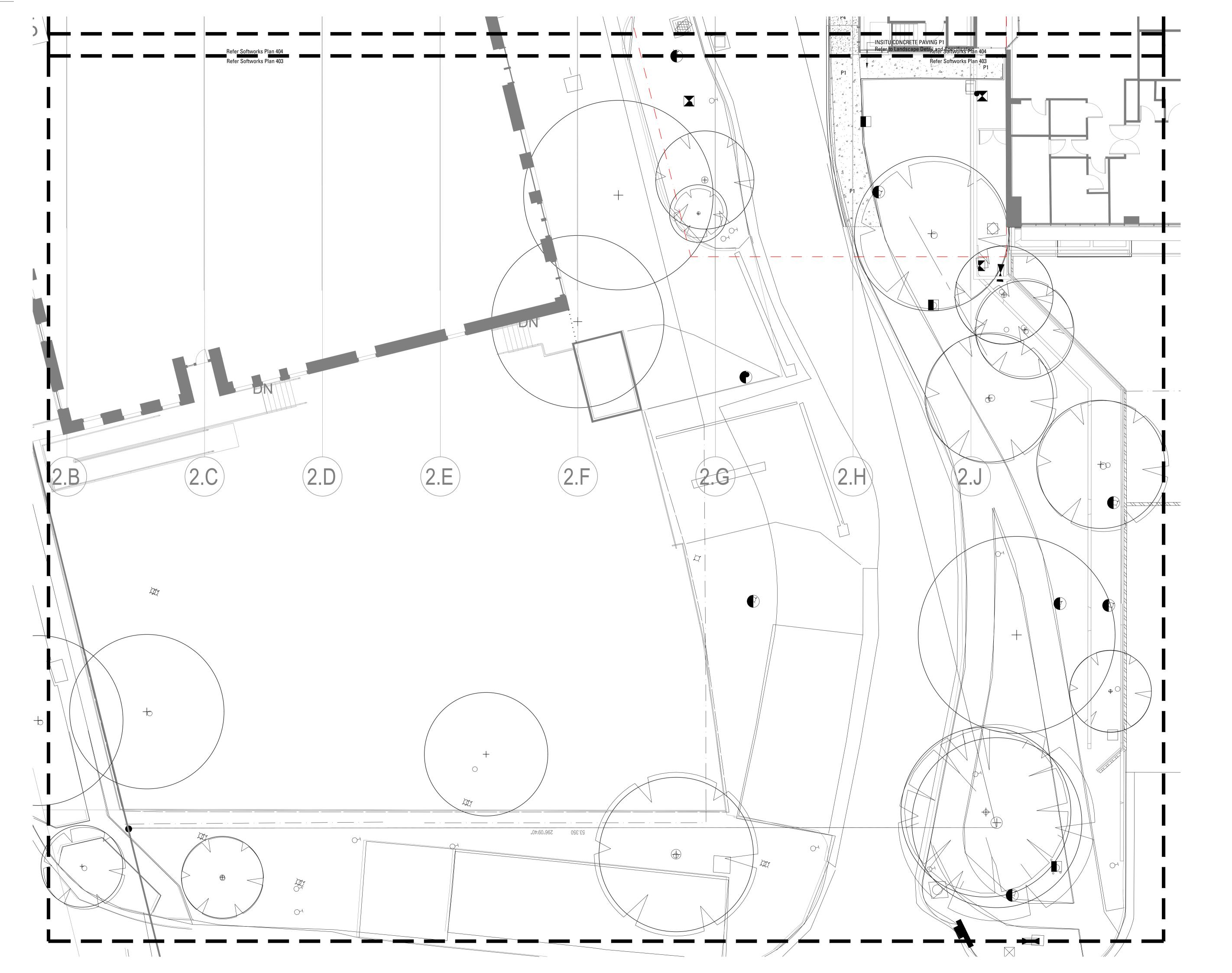


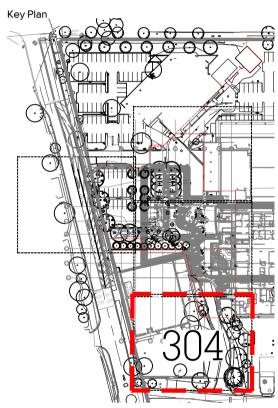




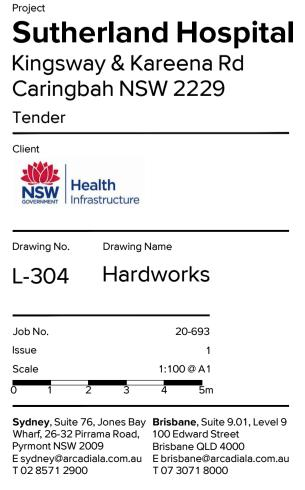
1	70% TENDER	SE	СТ	23.02.21
Issue	Revision Description	Drawn	Check	Date







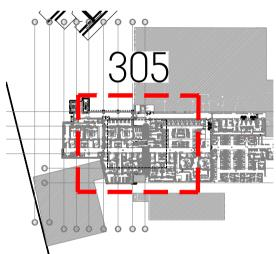
1	70% TENDER	SE	СТ	23.02.21
Issue	Revision Description	Drawn	Check	Date
Not for	Construction			



ARCADIA



Key Plan



 1
 70% TENDER
 SE
 CT
 23.02.21

 Issue
 Revision Description
 Drawn
 Check
 Date

Not for Construction

Project Sutherland Hospital Kingsway & Kareena Rd Caringbah NSW 2229 Tender Client Health Infrastructure Drawing No. Drawing Name L-305 Hardworks 20-693 Job No. Issue 1 1:50 @ A1 Scale 1.5 2 2.5m Sydney, Suite 76, Jones BayBrisbane, Suite 9.01, Level 9Wharf, 26-32 Pirrama Road,100 Edward StreetPyrmont NSW 2009Brisbane QLD 4000E sydney@arcadiala.com.auT 02 8571 2900T 07 3071 8000

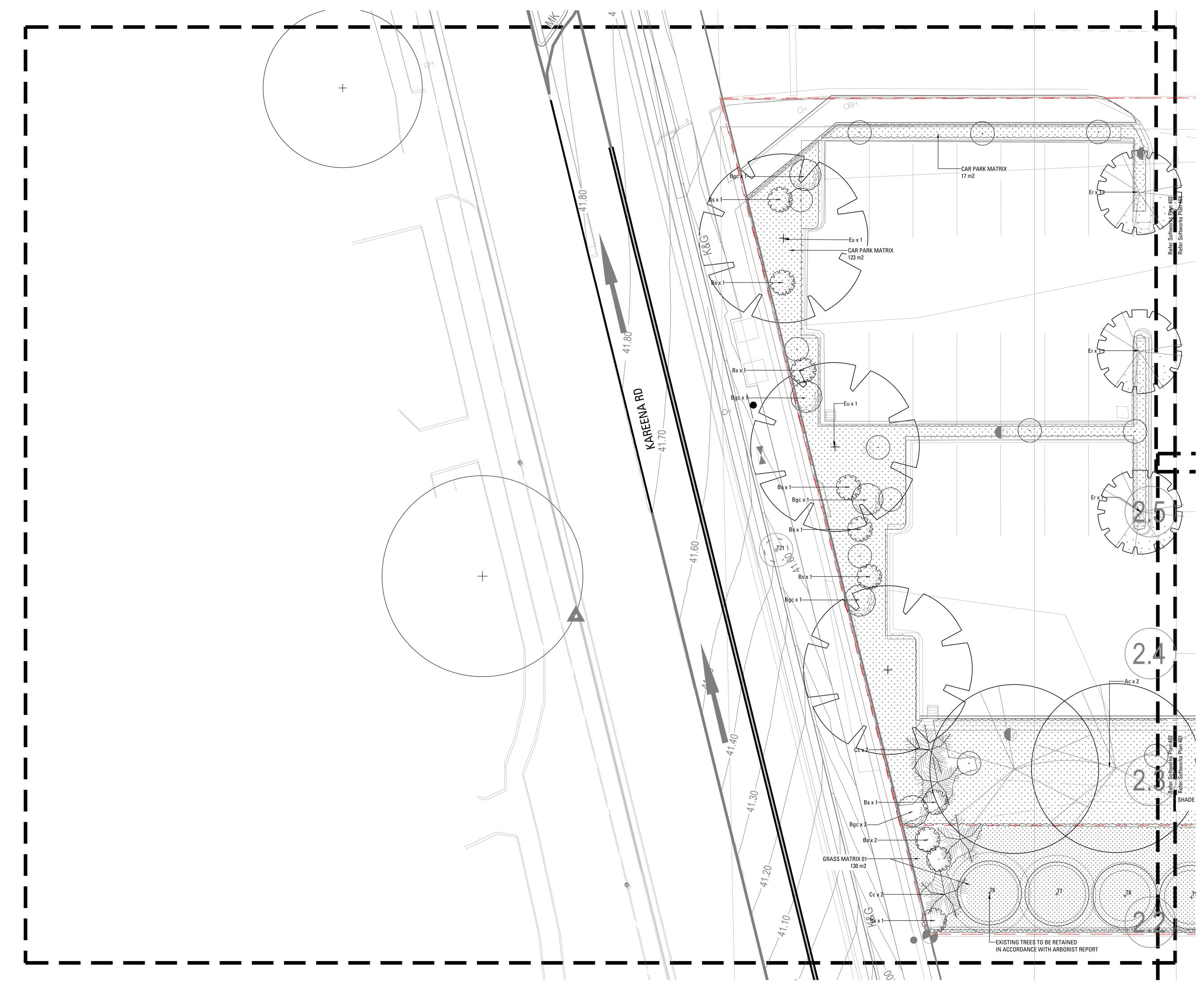
ARCADIA

-03,	B SUTHERLAND HOSPITAL P										
ODE	BOTANIC NAME	COMMON NAME N		PROPOSED POT SIZE	QUANTITY						
			(h x w) (m)								
	TREES & PALMS						SHADE MATRIX 01				
Ac	Angophora costata	Smooth-Barked Apple	20 x 10	100L	2						
Eu	Eucalyptus umbra	Broad-leaved white mahogony	20 x 10	100L	2	Dr	Dianella revoluta	Spreading Flax Lily	1 x 1.5	150mm	51
Cm	Corymbia maculata	Spotted Gum	25 x 15	200L	8	Hv	Hardenbergia violacea	False Sarsaparilla	0.25 x spreading	150mm	183
Er	Elaeocarpus reticulatus	Blueberry Ash	8 x 5	100L	7	Dc	Dianella caerula	Flax Lily	0.5 x 0.5	150mm	86
	SHRUBS & ACCENTS					Wc	Wahlenbergia communis	Blue Bells	0.15 x 0.15	200mm	114
Bs	Banksia serrata	Saw Banksia	3 x 2	200mm	10	Lm	Liriope muscari	Liriope	0.4 x 0.5	150mm	11
BGC	Banksia spinulosa 'Giant Candles'	Giant Candles Banksia	1.5 x 1	200mm	6						
Bs	Boronia serrulata	Native Rose	1 x 0.6	200mm	10						
Cc	Callistemon citrinus	Bottlebrush	6 x 3	200mm	6		SHADE MATRIX 02				
Fe	Ficus elastic	Rubber Fig	2 x 2	300mm	8						
Ab	Alocasia brisbanensis	Cunjevoi Lily/ Elephant Ears	2.5 x 1	300mm	186	Ad	Adiantum aethiopicum	Maidenhair Fern	0.5 x 0.5	200mm	75
CBM	Colocasia 'Black Magic'	Black Elephant Ears	1 x 1.5	300mm	42	DSF	Dichondra repens 'Silver Falls'	Silver Falls	0.2 x spreading	150mm	168
FI	Ficus lyrata	Fiddleleaf Fig	5 x 3	300mm	26	Aa	Asplenium australasicum	Birds Nest Fern	1.5 x 1.5	200mm	37
						Hm	Hypolepis muellerii	Harsh Ground Fern	0.3 x 1	200mm	70
	GROUNDCOVERS & CLIMBERS					Cc	Cyathea cooperi	Tree Fern	5 x 2	200mm	14
DSF	Dichondra repens 'Silver Falls'	Silver Falls	0.2 x spreading	150mm	155	Cco	Calomnion complanatum	Calomnion Moss	0.1 x spreading	200mm	56
Hv	Hardenbergia violacea	False Sarsaparilla	0.25 x spreading	150mm	212	000			0.1 X Spiedulliy	20011111	50
Vh	Viola hederacea	Native Violet	0.2 x 0.5	150mm	384						
Са	Cissus antarctica	Kangeroo Vine	0.5 x spreading	150mm	16						
Uu			0.0 X oprodding		10		SHADE MATRIX 03				
						Ca	Cyathea australis	Rough Tree Fern	5 x 2	200mm	8
	CAR PARK MATRIX					Bc	Barbula calycina	Barbula Moss	0.1 x Spreading	200mm	80
_						Bn	Blechnum nudum	Fishbone water fern	1 x 1	200mm	96
Dr	Dianella revoluta	Spreading Flax Lily	1 x 1.5	150mm	226	Af	Adiantum formosum	Giant Maidenhair	1.2 x 0.6	200mm	60
	Lomandra longifolia	Spiny Headed Mat Rush	1 x 1	150mm	180	Da	Dicksonia antarctica	Scaly Tree Fern	9 x 4	200mm	12
Та	Themeda australis	Kangaroo Grass	1 x 1	150mm	361	Vh	Viola hederacea	Native Violet	0.2 x 0.5	150mm	64
Wg	Wahlenbergia gracilis	Blue Bells	0.2 x 0.2	200mm	120	DSF	Dichondra repens 'Silver Falls'	Silver Falls	0.2 x spreading	150mm	12
Sc	Scaevola calendulacea	Dune Fan Flower	0.5 x 0.5	200mm	120	Lm	Liriope muscari	Liriope	0.4 x 0.5	150mm	64
Sr	Scaevola ramosissima	Hairy Fan Flower	0.4 x 0.1	200mm	120						
Smc	Scaevola aemula	Fan Flower	0.25 x 1	200mm	120						
Sa	Scaevola albida	White fan flower	0.2 x 2	200mm	120						
GG	Grevillea 'Gaudichaudii'	Grevillea	0.2 x 1.5	150mm	120						
	GRASS MATRIX 01					-					
ο	Dianalla varialista	Open odine v Elses Liber	44 F	150	04						
Dr	Dianella revoluta	Spreading Flax Lily	1 x 1.5	150mm	94						
LI	Lomandra longifolia	Spiny Headed Mat Rush	1 x 1	150mm	78						
Lm	Lomandra multiflora	Mat Rush	1 x 1	150mm	62						
Та	Themeda australis	Kangaroo Grass	1 x 1	150mm	94						
Cg	Carpobrotus glaucescens	Pig Face	0.25 x spreading	150mm	83						
BRC	Banksia integrifolia 'Roller Coaster'	Banksia	0.5 x 4	150mm	83						
	ENTRANCE MATRIX										
Sa	Scaevola albida	White fan flower	0.2 x 2	200mm	102						
Dd	Dampiera diversifolia	Dampiera	0.4 x 1	150mm	45						
	Dianella caerulea	Flax Lily	0.5 x 0.5	150mm	68						
Ta	Themeda australis	Kangaroo Grass	1 x 1	150mm	102						
		Rangaroo Grado	1.4.1		102						

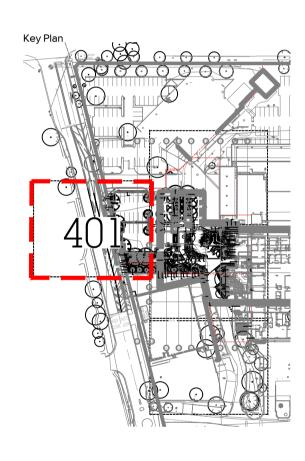
Copyright remains the property of Arcadia Design Group Pty Ltd. Use only figured dimensions. Any other required dimensions are to be referred to and supplied by the landscape architect. All discrepancies to be referred to the project manager and Arcadia Design Group Pty Ltd prior to construction. Ensure compliance with the Building Code of Australia and all relevant Australian Standards and Authority requirements.

Key Plan

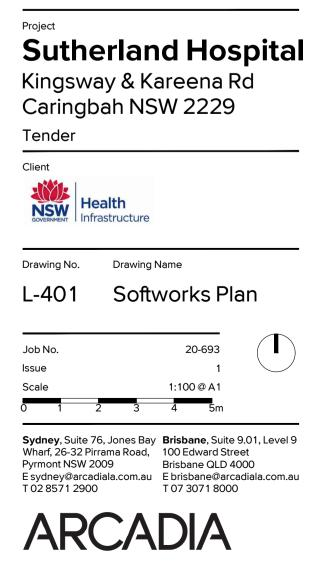


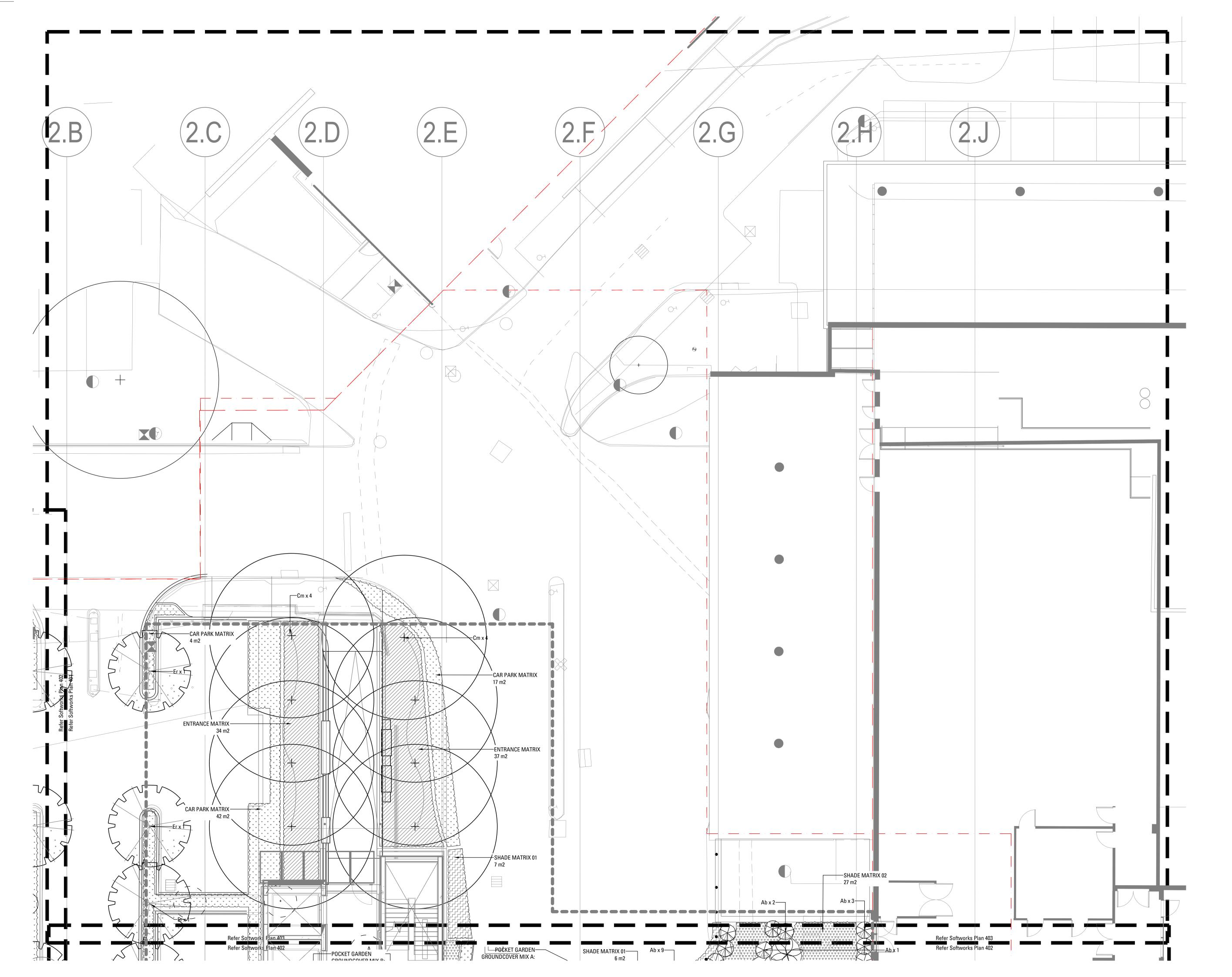


EXISTING TREES TO BE RETAINED Refer Landscape Specification
EXISTING TREES TO BE REMOVED
FEATURE TREE PLANTING Refer Landscape Specification
SHRUB AND ACCENT PLANTING Refer Landscape Specification
CAR PARK MATRIX Refer Landscape Specification
ENTRANCE MATRIX Refer Landscape Specification
GRASS MATRIX Refer Landscape Specification
SHADE MATRIX 01 Refer Landscape Specification
SHADE MATRIX 02 Refer Landscape Specification
SHADE MATRIX 03 Refer Landscape Specification
TURF Refer Landscape Specification

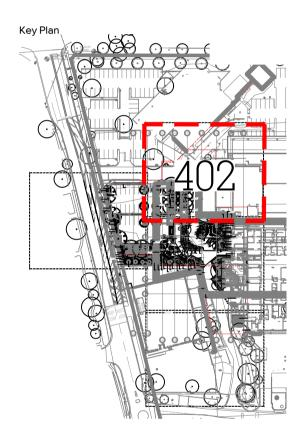


1 70% TENDER SE CT 23.02.21 Issue Revision Description Drawn Check Date

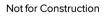


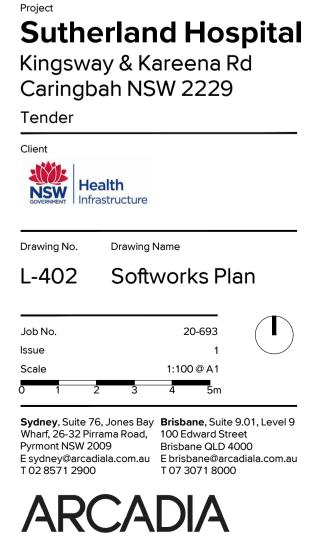


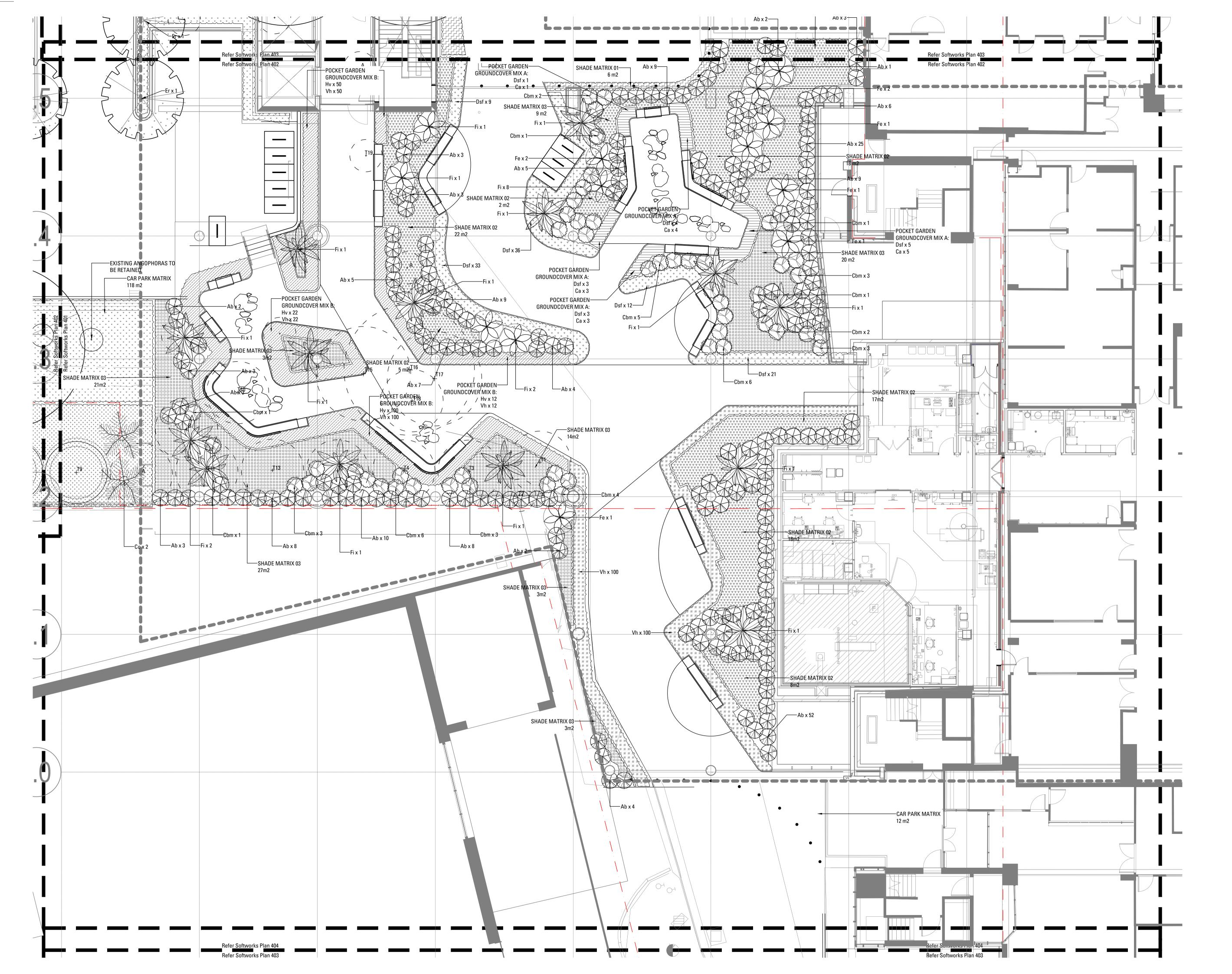
1 + 1	EXISTING TREES TO BE RETAINED Refer Landscape Specification
1 1	EXISTING TREES TO BE REMOVED Refer Landscape Specification
1 b - 7	FEATURE TREE PLANTING Refer Landscape Specification
	SHRUB AND ACCENT PLANTING Refer Landscape Specification
	CAR PARK MATRIX Refer Landscape Specification
	ENTRANCE MATRIX Refer Landscape Specification
	GRASS MATRIX Refer Landscape Specification
[FFFFFFFFFFF	SHADE MATRIX 01 Refer Landscape Specification
	SHADE MATRIX 02 Refer Landscape Specification
000000000000000000000000000000000000000	SHADE MATRIX 03 Refer Landscape Specification
1. 1. 1. 1. 1. 1. 1. 1. 1. 1. 1. 1. 1. 1	TURF Refer Landscape Specification



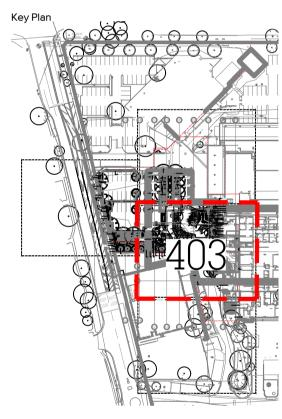
1 70% TENDER SE CT 23.02.21 Issue Revision Description Drawn Check Date



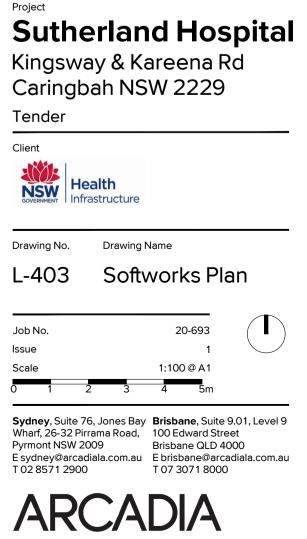


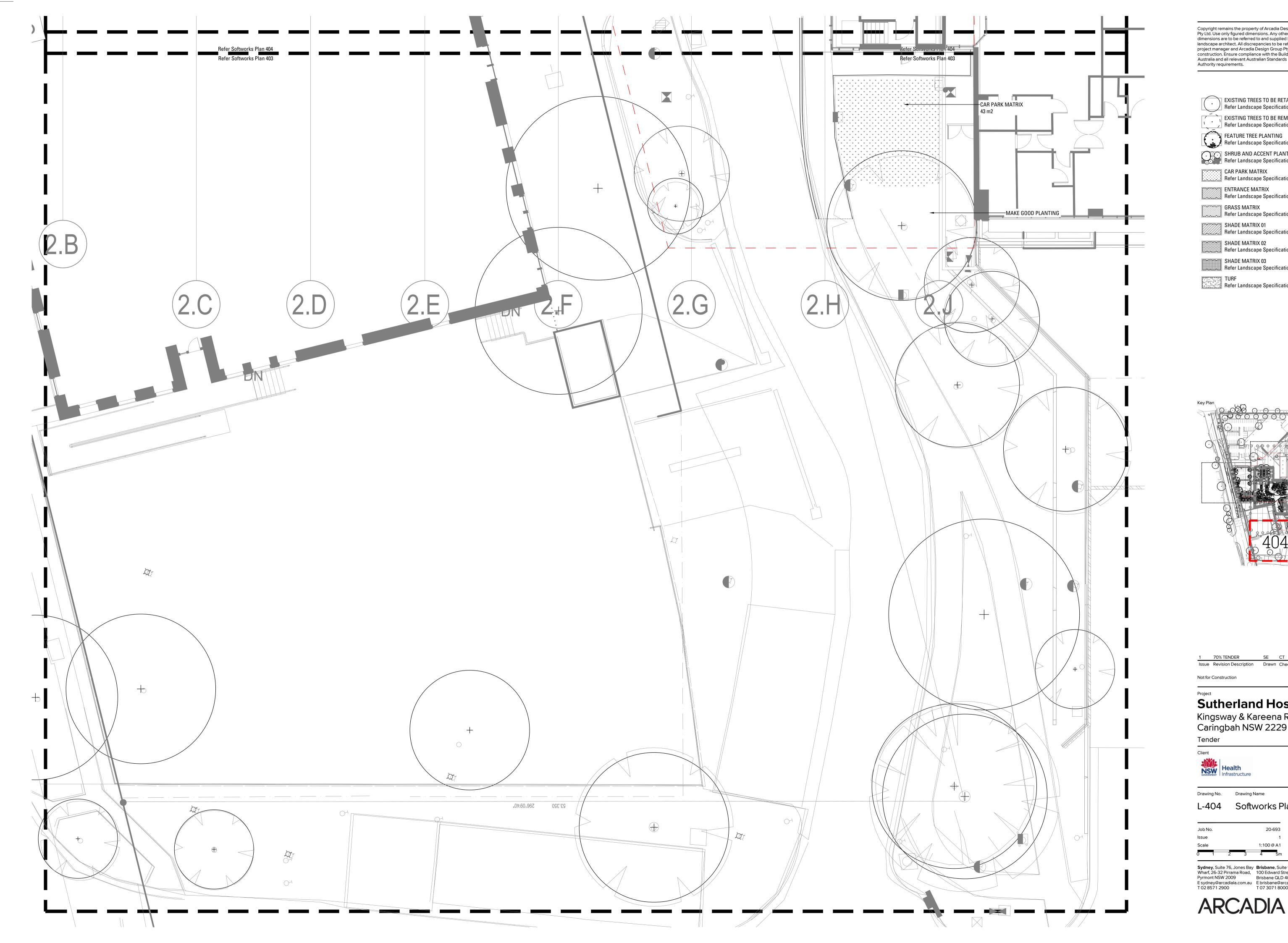


\bigcirc	EXISTING TREES TO BE RETAINED Refer Landscape Specification
	EXISTING TREES TO BE REMOVED Refer Landscape Specification
\bigcirc	FEATURE TREE PLANTING Refer Landscape Specification
	SHRUB AND ACCENT PLANTING Refer Landscape Specification
	CAR PARK MATRIX Refer Landscape Specification
	ENTRANCE MATRIX Refer Landscape Specification
	GRASS MATRIX Refer Landscape Specification
	SHADE MATRIX 01 Refer Landscape Specification
	SHADE MATRIX 02 Refer Landscape Specification
	SHADE MATRIX 03 Refer Landscape Specification
	TURF Refer Landscape Specification

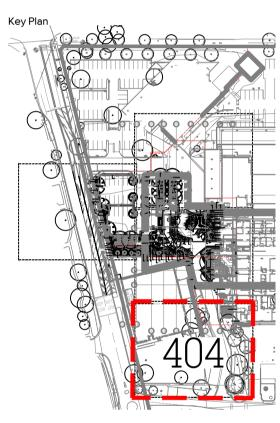


1	70% TENDER	SE	СТ	23.02.21
Issue	Revision Description	Drawn	Check	Date
Not for	Construction			





\bigcirc	EXISTING TREES TO BE RETAINED Refer Landscape Specification
	EXISTING TREES TO BE REMOVED Refer Landscape Specification
\bigcirc	FEATURE TREE PLANTING Refer Landscape Specification
	SHRUB AND ACCENT PLANTING Refer Landscape Specification
	CAR PARK MATRIX Refer Landscape Specification
	ENTRANCE MATRIX Refer Landscape Specification
	GRASS MATRIX Refer Landscape Specification
	SHADE MATRIX 01 Refer Landscape Specification
	SHADE MATRIX 02 Refer Landscape Specification
	SHADE MATRIX 03 Refer Landscape Specification
	TURF Refer Landscape Specification



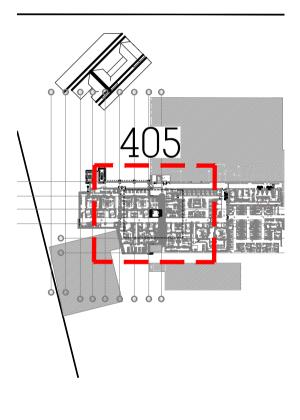
SE CT 23.02.21 1 70% TENDER Issue Revision Description Drawn Check Date Not for Construction

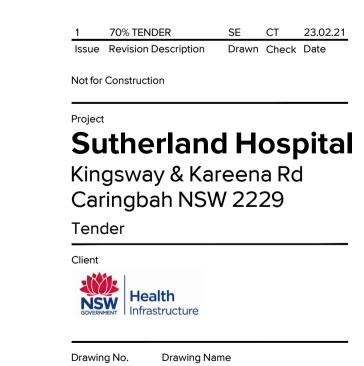




\bigcirc	EXISTING TREES TO BE RETAINED Refer Landscape Specification
	EXISTING TREES TO BE REMOVED Refer Landscape Specification
\bigcirc	FEATURE TREE PLANTING Refer Landscape Specification
O	SHRUB AND ACCENT PLANTING Refer Landscape Specification
	CAR PARK MATRIX Refer Landscape Specification
	ENTRANCE MATRIX Refer Landscape Specification
	GRASS MATRIX Refer Landscape Specification
	SHADE MATRIX 01 Refer Landscape Specification
	SHADE MATRIX 02 Refer Landscape Specification
	SHADE MATRIX 03 Refer Landscape Specification
	TURF Refer Landscape Specification

Key Plan





L-405

Job No.

Issue

Scale

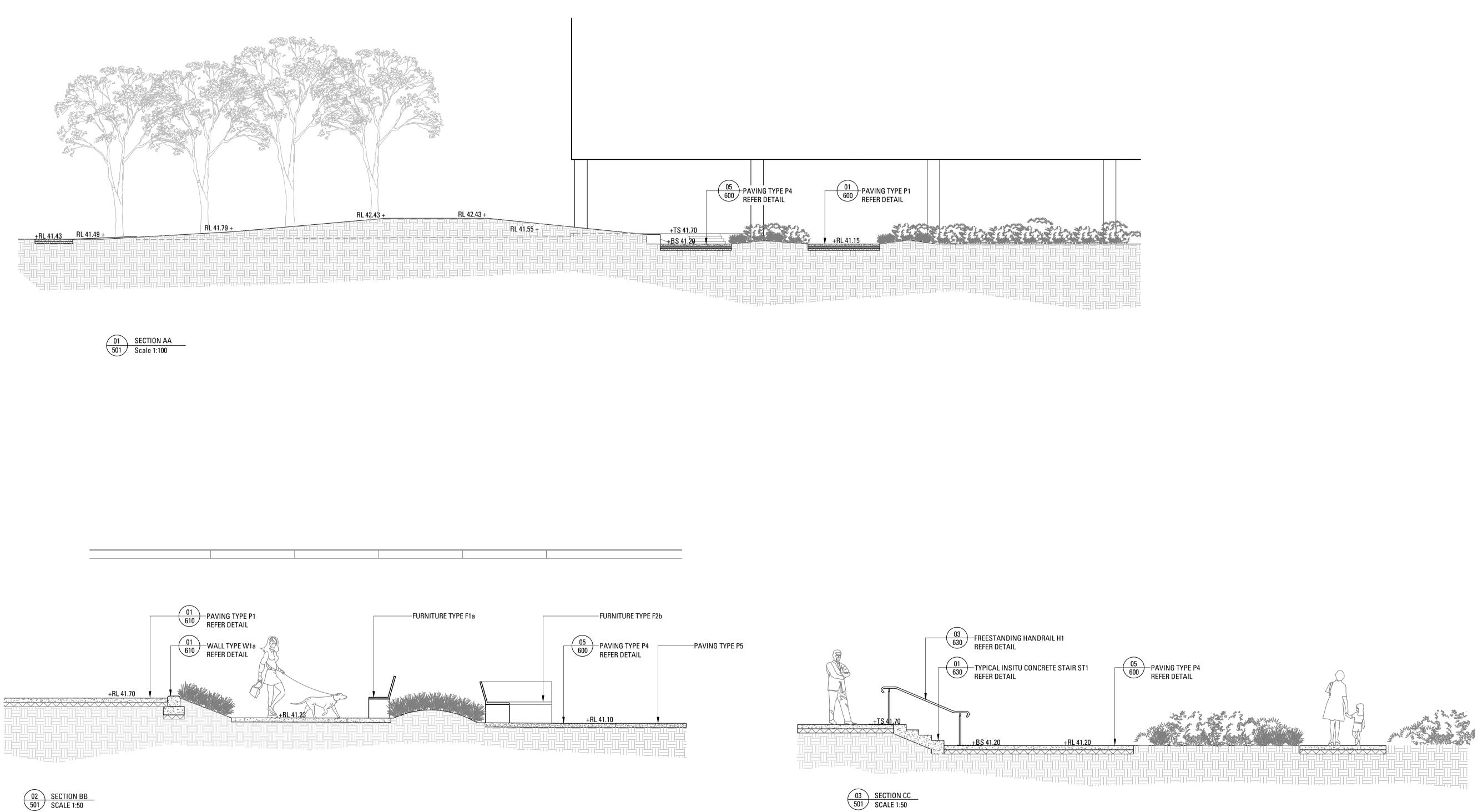
Softworks Plan

20-693 1

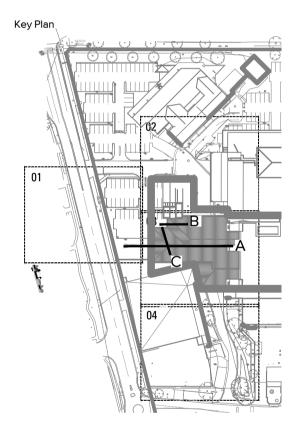
1:50 @ A1

1.5 2 2.5m Sydney, Suite 76, Jones BayBrisbane, Suite 9.01, Level 9Wharf, 26-32 Pirrama Road,
Pyrmont NSW 2009100 Edward StreetBrisbane QLD 4000Brisbane@arcadiala.com.auT 02 8571 2900T 07 3071 8000

ARCADIA







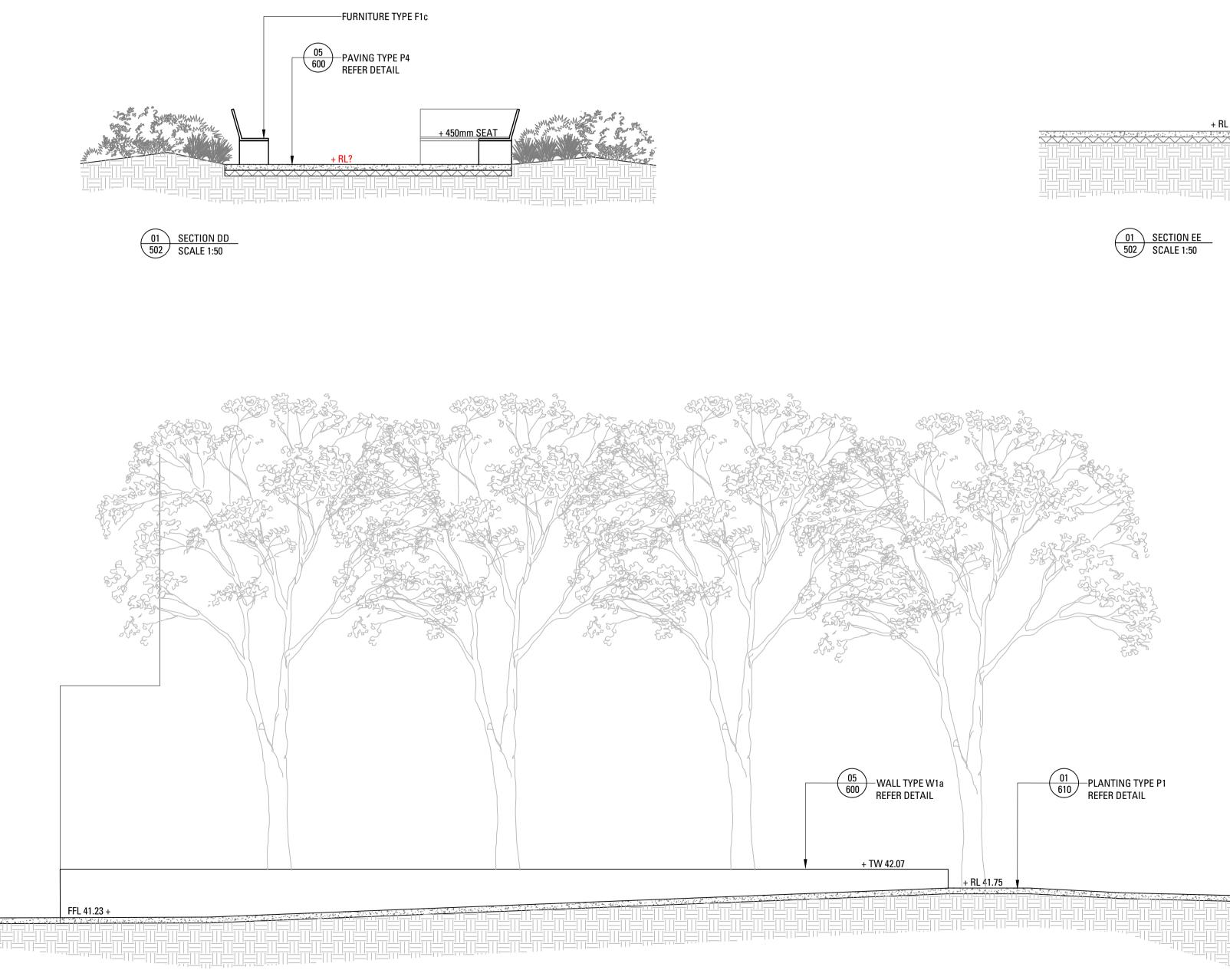


Issue Revision Description Drawn Check Date

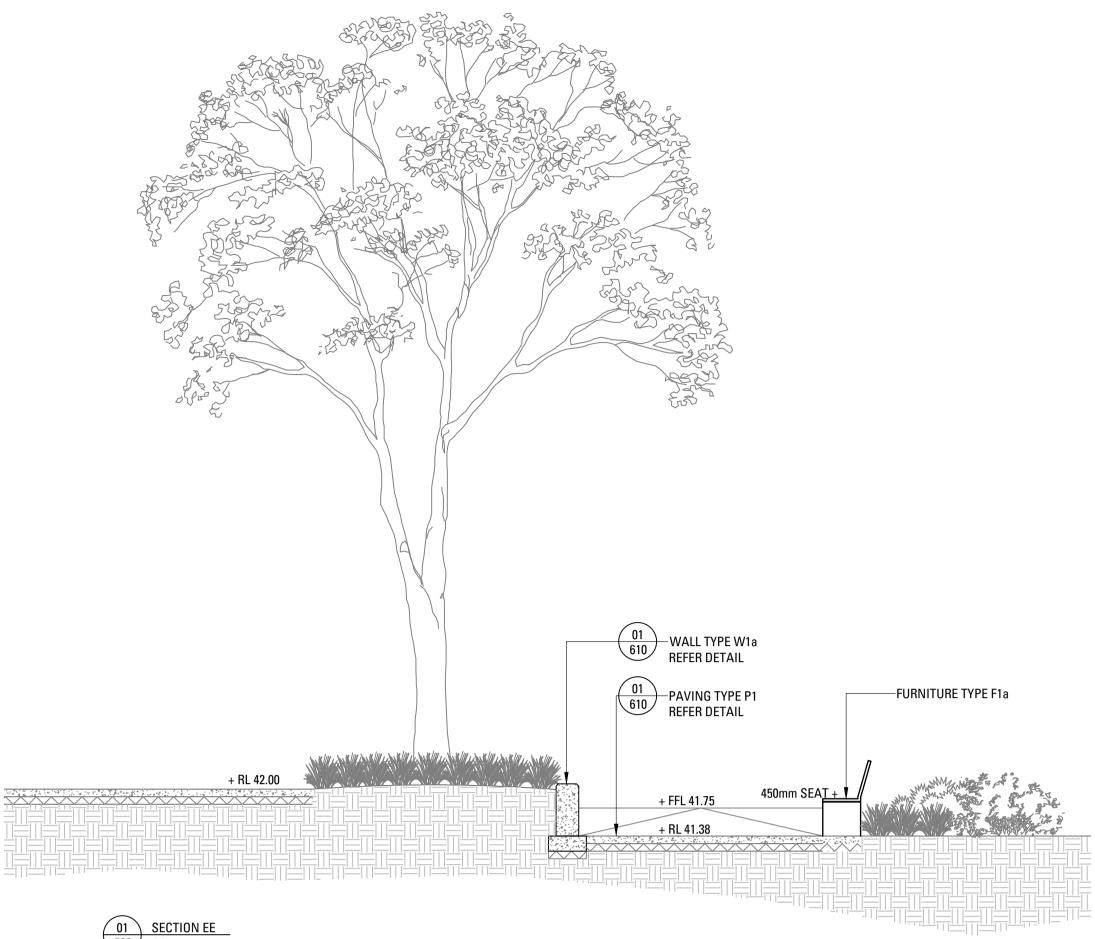
1 70% TENDER

SE CT 23.02.21

ARCADIA

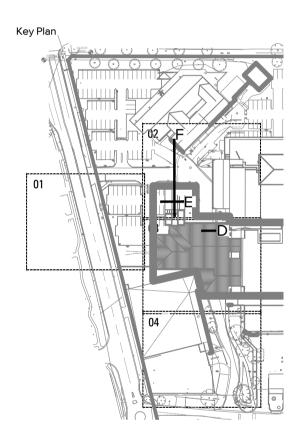


03 SECTION FF 502 Scale 1:50



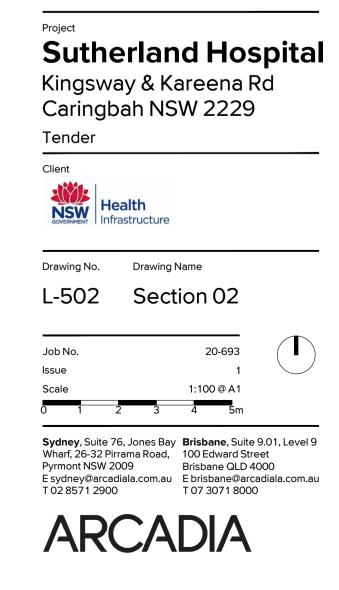
_TK 41.60

Copyright remains the property of Arcadia Design Group Pty Ltd. Use only figured dimensions. Any other required dimensions are to be referred to and supplied by the landscape architect. All discrepancies to be referred to the project manager and Arcadia Design Group Pty Ltd prior to construction. Ensure compliance with the Building Code of Australia and all relevant Australian Standards and Authority requirements.



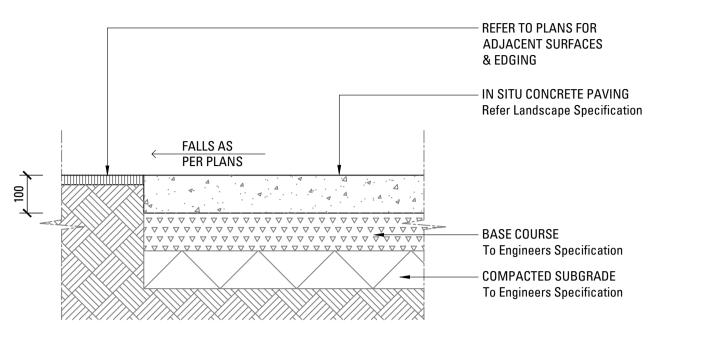
1 70% TENDER SE CT 23.02.21 Issue Revision Description Drawn Check Date

Not for Construction



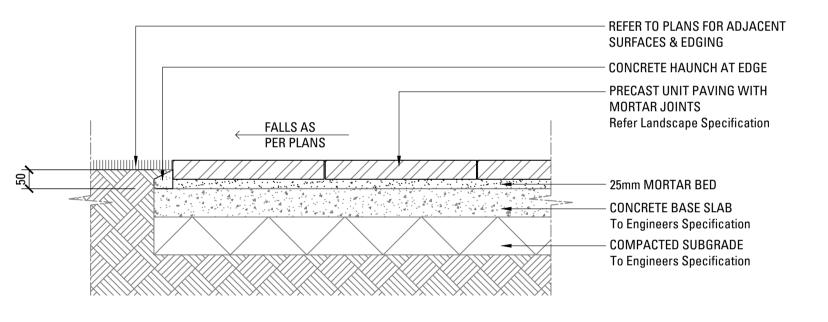
+ RL 41.70

+ RL 41.59





01 PAVING TYPE P1 - INSITU CONCRETE PAVING 600 SCALE 1:10



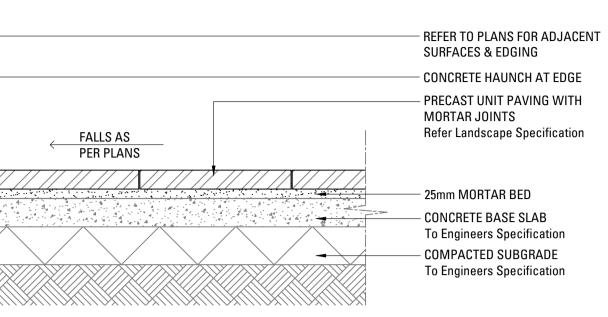


04 PAVING TYPE P3 - FEATURE PAVERS ON GRADE 600 SCALE 1:10

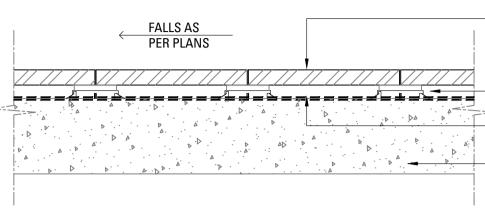
 \mathbf{i}

 \checkmark

100

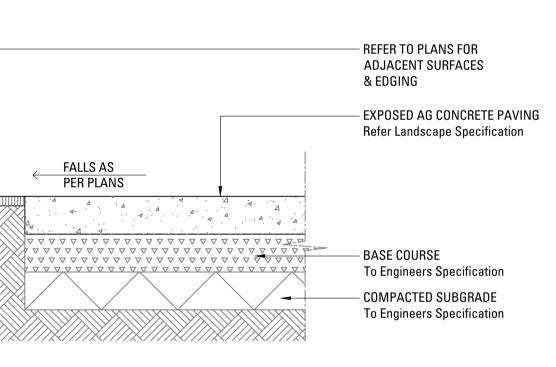


02 PAVING TYPE P2a - UNIT PAVERS ON GRADE 600 SCALE 1:10

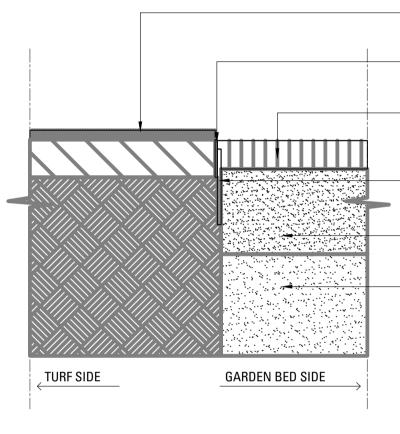




03 PAVING TYPE P2b - UNIT PAVERS ON PEDESTALS 600 SCALE 1:10



05 PAVING TYPE P4 - EXPOSED AG PAVING 600 SCALE 1:10





06 EDGE TYPE SE - TYPICAL MILD STEEL EDGE 600 SCALE 1:10 NOTE: STEEL EDGING SE TO ALL UNIT PAVING

Copyright remains the property of Arcadia Design Group Pty Ltd. Use only figured dimensions. Any other required dimensions are to be referred to and supplied by the landscape architect. All discrepancies to be referred to the project manager and Arcadia Design Group Pty Ltd prior to construction. Ensure compliance with the Building Code of Australia and all relevant Australian Standards and Authority requirements.

:▲.⊳

- UNIT PAVING Refer Landscape Specification

CONCRETE PEDESTAL BLOCK Refer Manufacturers Specification WATERPROOFING AND DRAINAGE BY OTHERS - SUSPENDED CONCRETE SLAB BY OTHERS

– TURF **Refer Specification**

– MILD STEEL EDGE Refer Specification

– MULCH Refer Specification

– NOM. 10mm x 10mm x 200mm STEEL PEG. SPOT WELD TO EDGE AT 1.0m CENTRES OR AT CRITICAL JUNCTIONS – TOPSOIL TYPE A **Refer Specification**

— TOPSOIL TYPE B **Refer Specification**

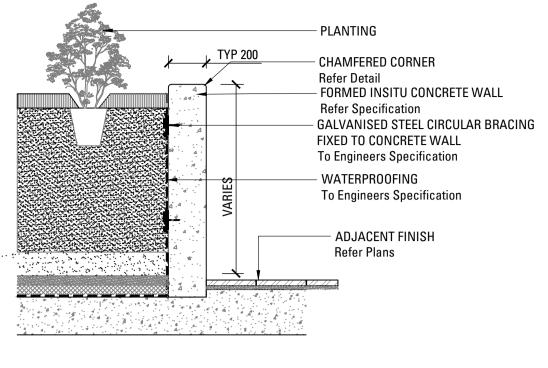
Key Plan

Issue Revision Description Drawn Check Date Not for Construction Project **Sutherland Hospital** Kingsway & Kareena Rd Caringbah NSW 2229 Tender Client Health Infrastructure Drawing No. Drawing Name L-600 Paving Details Job No. 20-693 Issue 1 AS SHOWN Scale Sydney, Suite 76, Jones BayBrisbane, Suite 9.01, Level 9Wharf, 26-32 Pirrama Road,100 Edward StreetPyrmont NSW 2009Brisbane QLD 4000

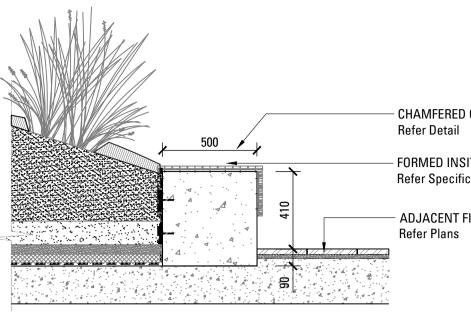
1 70% TENDER SE CT 23.02.21

E sydney@arcadiala.com.au T 02 8571 2900 E brisbane@arcadiala.com.au T 07 3071 8000

ARCADIA





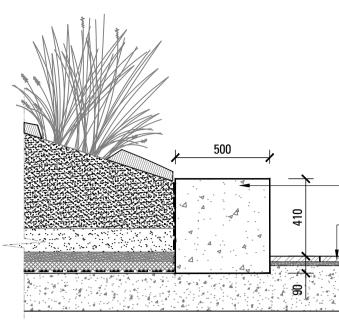


- CHAMFERED CORNER

- FORMED INSITU CONCRETE WALL **Refer Specification**

- ADJACENT FINISH

02 W1b - FORMED INSITU CONCRETE WALL WITH SEAT 610 SCALE 1:20



03 W2 - SANDSTONE LOG WALL 610 SCALE 1:20

Copyright remains the property of Arcadia Design Group Pty Ltd. Use only figured dimensions. Any other required dimensions are to be referred to and supplied by the landscape architect. All discrepancies to be referred to the project manager and Arcadia Design Group Pty Ltd prior to construction. Ensure compliance with the Building Code of Australia and all relevant Australian Standards and Authority requirements.

- 500X500X1000 SANDSTONE LOG **Refer Specification**



ADJACENT FINISH Refer Plans

Key Plan

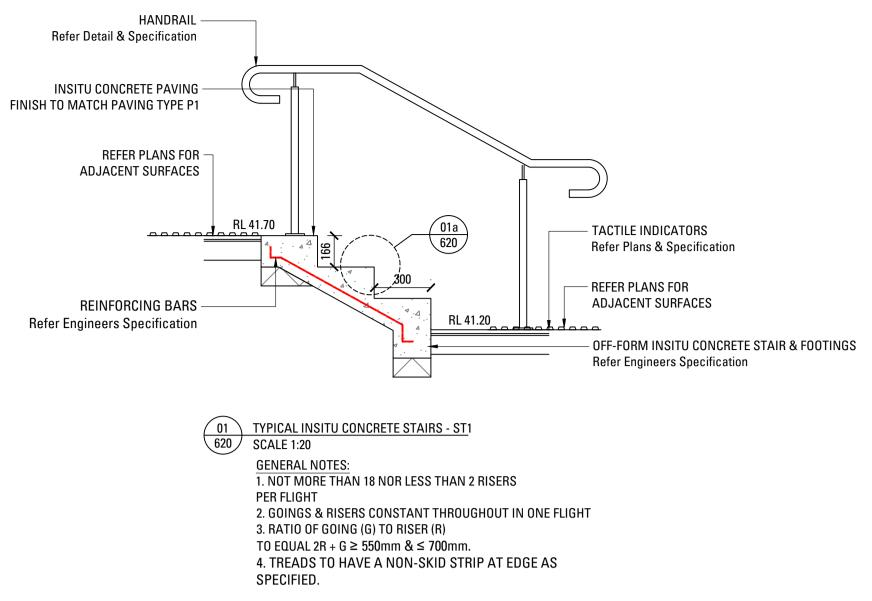


1 70% TENDER SE CT 23.02.21

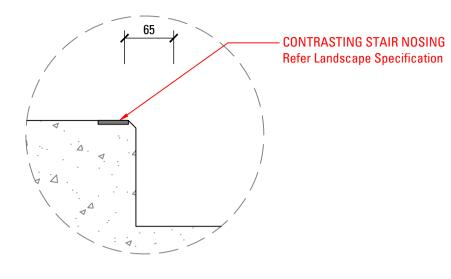
Sydney, Suite 76, Jones BayBrisbane, Suite 9.01, Level 9Wharf, 26-32 Pirrama Road,100 Edward StreetPyrmont NSW 2009Brisbane QLD 4000E sydney@arcadiala.com.auT 02 8571 2900T 07 3071 8000

_

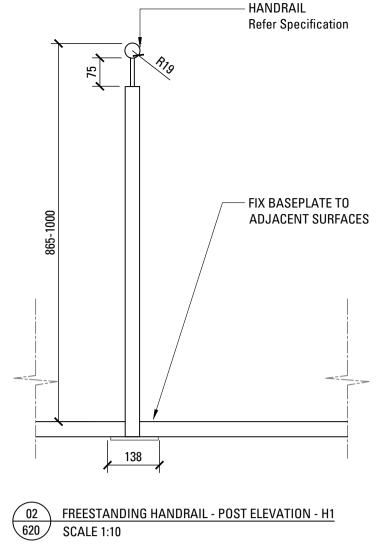
ARCADIA







01a STEP TYPE ST1 NOSING - TYPICAL DETAIL 620 SCALE 1:5



Copyright remains the property of Arcadia Design Group Pty Ltd. Use only figured dimensions. Any other required dimensions are to be referred to and supplied by the landscape architect. All discrepancies to be referred to the project manager and Arcadia Design Group Pty Ltd prior to construction. Ensure compliance with the Building Code of Australia and all relevant Australian Standards and Authority requirements.

Key Plan

1 70% TENDER SE CT 23.02.21

Issue Revision Description Drawn Check Date Not for Construction Project Sutherland Hospital Kingsway & Kareena Rd Caringbah NSW 2229 Tender ____ Client Health Infrastructure Drawing Name Drawing No.

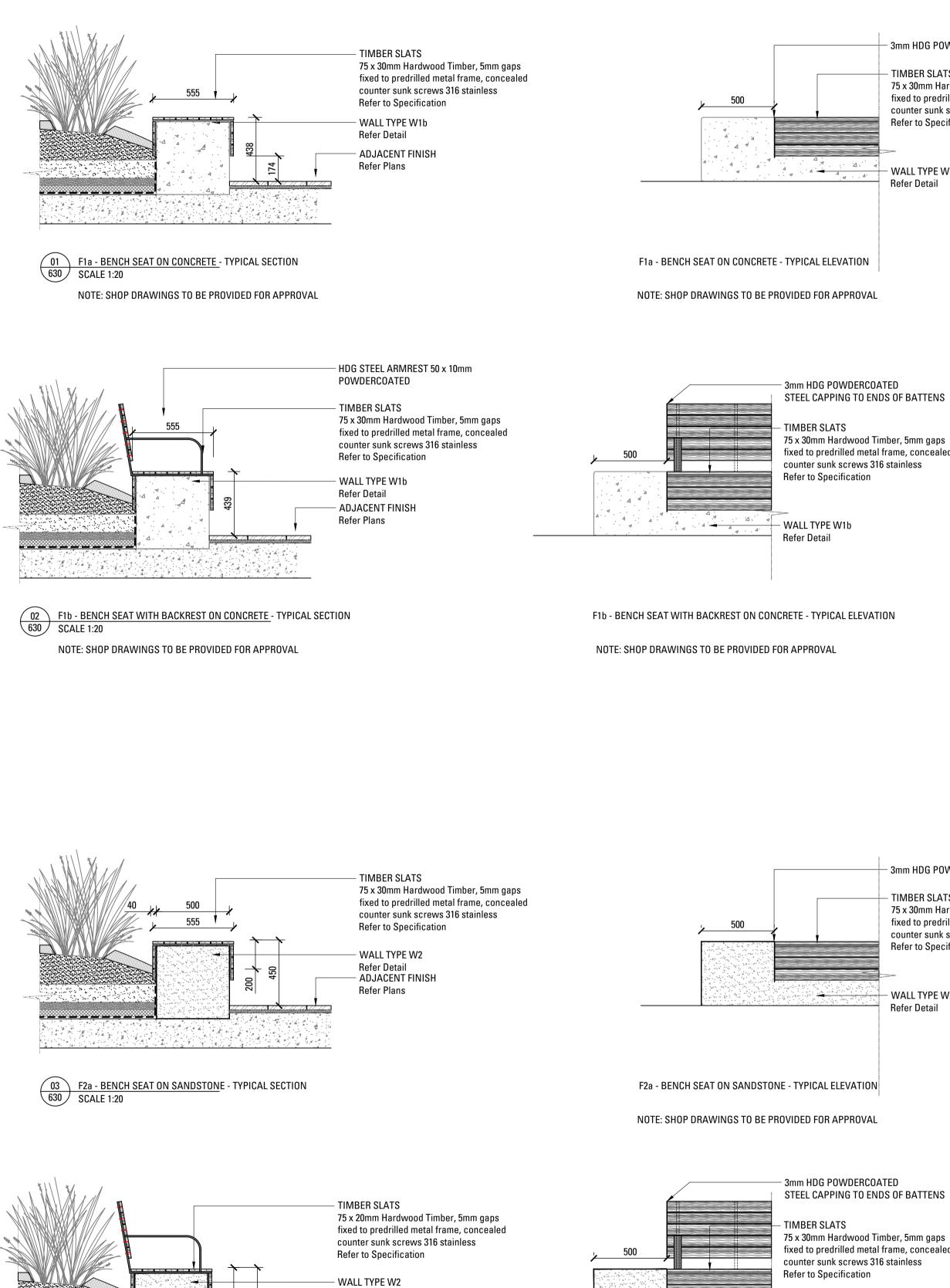
L-620 Step + Handrail Details Job No. 20-693 lssue Scale

1 AS SHOWN

_

Sydney, Suite 76, Jones BayBrisbane, Suite 9.01, Level 9Wharf, 26-32 Pirrama Road,100 Edward StreetPyrmont NSW 2009Brisbane QLD 4000E sydney@arcadiala.com.auT 02 8571 2900T 07 3071 8000

ARCADIA



04 F2b - BENCH SEAT WITH BACKREST ON SANDSTONE - TYPICAL SECTION 630 SCALE 1:20

Refer Detail ADJACENT FINISH

Refer Plans

F2b - BENCH SEAT WITH BACKREST ON SANDSTONE - TYPICAL ELEVATION

NOTE: SHOP DRAWINGS TO BE PROVIDED FOR APPROVAL

- 3mm HDG POWDERCOATED STEEL CAPPING

- TIMBER SLATS 75 x 30mm Hardwood Timber, 5mm gaps fixed to predrilled metal frame, concealed counter sunk screws 316 stainless **Refer to Specification**

– WALL TYPE W1b Refer Detail

3mm HDG POWDERCOATED

75 x 30mm Hardwood Timber, 5mm gaps

fixed to predrilled metal frame, concealed counter sunk screws 316 stainless

- 3mm HDG POWDERCOATED STEEL CAPPING - TIMBER SLATS 75 x 30mm Hardwood Timber, 5mm gaps fixed to predrilled metal frame, concealed counter sunk screws 316 stainless **Refer to Specification** - WALL TYPE W2 Refer Detail

3mm HDG POWDERCOATED STEEL CAPPING TO ENDS OF BATTENS

75 x 30mm Hardwood Timber, 5mm gaps fixed to predrilled metal frame, concealed counter sunk screws 316 stainless

WALL TYPE W2 Refer Detail

Copyright remains the property of Arcadia Design Group Pty Ltd. Use only figured dimensions. Any other required dimensions are to be referred to and supplied by the landscape architect. All discrepancies to be referred to the project manager and Arcadia Design Group Pty Ltd prior to construction. Ensure compliance with the Building Code of Australia and all relevant Australian Standards and Authority requirements.

Key Plan

Not for Construction Project **Sutherland Hospital** Kingsway & Kareena Rd Caringbah NSW 2229 Tender Client

Issue Revision Description Drawn Check Date

SE CT 23.02.21

SOVERNMENT Health Health

1 70% TENDER

Drawing No. L-630

Furniture

Drawing Name

Job No. lssue Scale

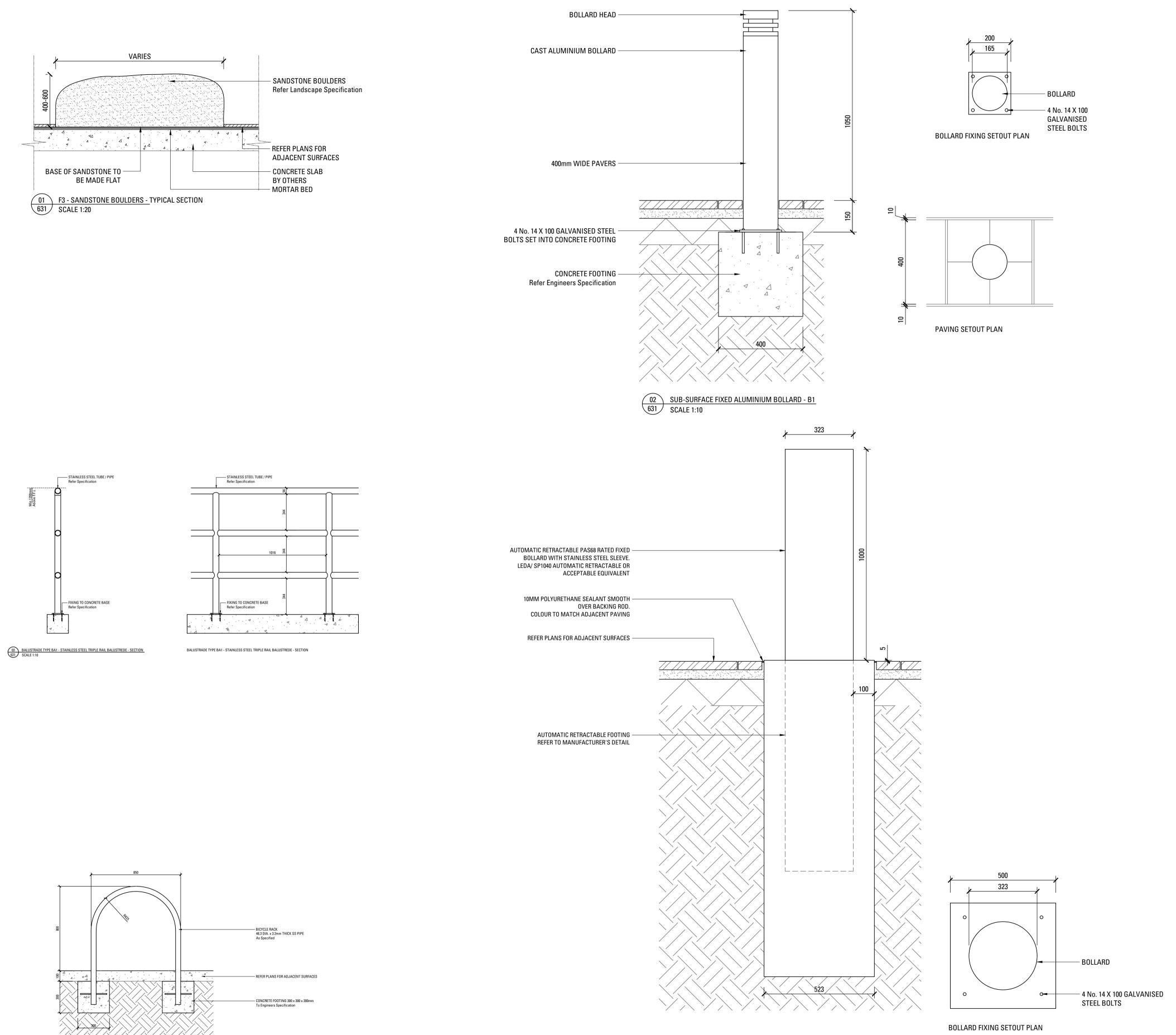
20-693 1

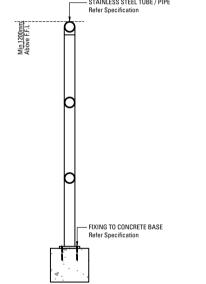
AS SHOWN

Pyrmont NSW 2009 Brisbane QLD 4000 E sydney@arcadiala.com.au T 02 8571 2900 T 07 3071 8000

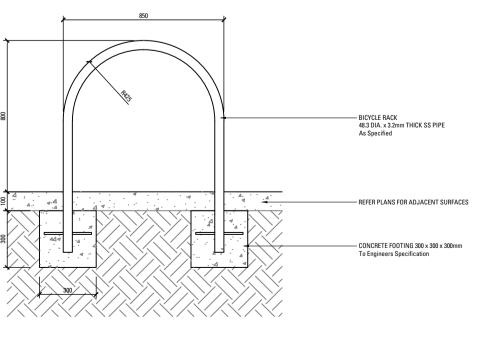
Sydney, Suite 76, Jones Bay Brisbane, Suite 9.01, Level 9 Wharf, 26-32 Pirrama Road, 100 Edward Street







	Refer Specification
	34
	1016 表
—— <u> </u>	└────┤ /───
	FIXING TO CONCRETE BASE



05 SUB-SURFACE FIXED BIKE RACK - BR 631 SCALE 1:10

03 SUB-SURFACE REMOVABLE ALUMINIUM BOLLARD - B2 631 SCALE 1:10

NOTES: -RATED PAS68 HIGH SECURITY BOLLARDS TO 7.5T / 80KM/HR TO SECURITY CONSULTANTS APPROVAL -BOLLARDS SHALL PROVIDE MINIMUM 30% LUMINANCE CONTRAST TO ADJACENT PAVEMENT SURFACES -0.5MM OFFSET TOP FOOTING OUTER FROM FFL. REFER TO MANUFACTURER'S DETAILS

Copyright remains the property of Arcadia Design Group Pty Ltd. Use only figured dimensions. Any other required dimensions are to be referred to and supplied by the landscape architect. All discrepancies to be referred to the project manager and Arcadia Design Group Pty Ltd prior to construction. Ensure compliance with the Building Code of Australia and all relevant Australian Standards and Authority requirements.

Key Plan

Not for Construction Project Sutherland Hospital Kingsway & Kareena Rd Caringbah NSW 2229 Tender Client GOVERNMENT Health

1 70% TENDER SE CT 23.02.21 Issue Revision Description Drawn Check Date

Drawing No. Drawing Name

L-631


Furniture

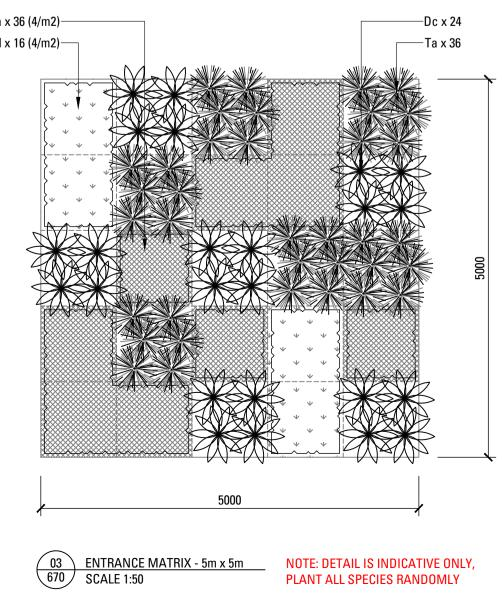
Job No. lssue Scale

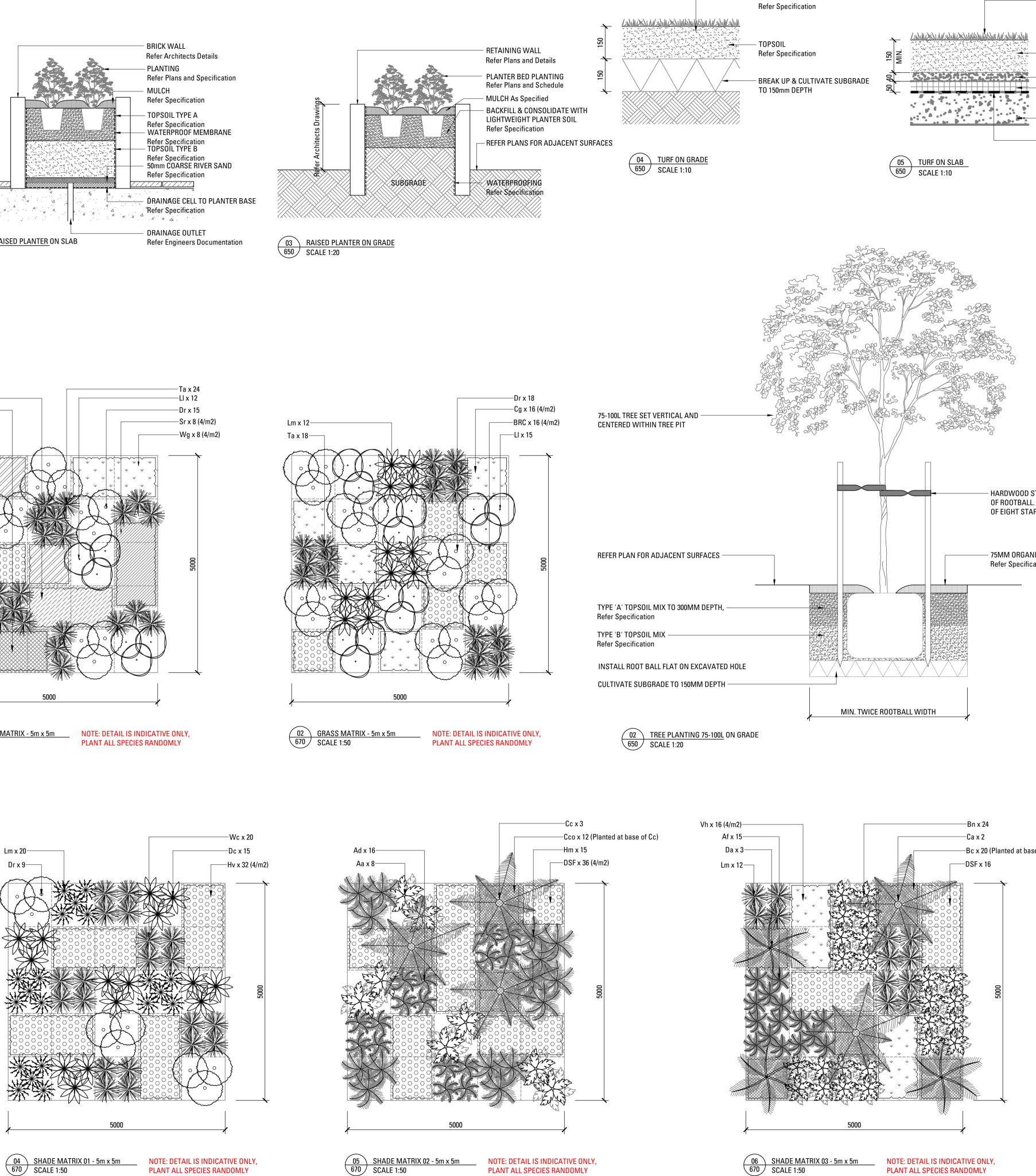
20-693 1 AS SHOWN

Sydney, Suite 76, Jones BayBrisbane, Suite 9.01, Level 9Wharf, 26-32 Pirrama Road,
Pyrmont NSW 2009100 Edward StreetBrisbane QLD 4000Brisbane@arcadiala.com.auT 02 8571 2900T 07 3071 8000

ARCADIA







06 SHADE MATRIX 03 - 5m x 5m 670 SCALE 1:50

PROPOSED TURF **Refer Specification**

TOPSOIL **Refer Specification**

COARSE WASHED RIVER SAND DRAINAGE CELL AND GEOTEXTILE FILTER CLOTH **Refer Specification** SUSPENDED CONCRETE SLAB To Engineers Specification WATERPROOF MEMBRANE To Architects Specification

Pty Ltd. Use only figured dimensions. Any other required dimensions are to be referred to and supplied by the landscape architect. All discrepancies to be referred to the project manager and Arcadia Design Group Pty Ltd prior to construction. Ensure compliance with the Building Code of Australia and all relevant Australian Standards and Authority requirements.

Copyright remains the property of Arcadia Design Group

HARDWOOD STAKES 38 x 38 x 1800 AT EDGE OF ROOTBALL. 50MM HESSIAN TIES IN FIGURE OF EIGHT STAPLED TO STAKES

Key Plan

- 75MM ORGANIC MULCH DISHED TO BASE OF TREE Refer Specification

-Bc x 20 (Planted at base of Ca and Da)



Esydney@arcadiala.com.au T 02 8571 2900 E brisbane@arcadiala.com.au T 07 3071 8000

Sydney, Suite 76, Jones BayBrisbane, Suite 9.01, Level 9Wharf, 26-32 Pirrama Road,
Pyrmont NSW 2009100 Edward StreetBrisbane QLD 4000Brisbane QLD 4000

ARCADIA