DRAWING SCHEDULE

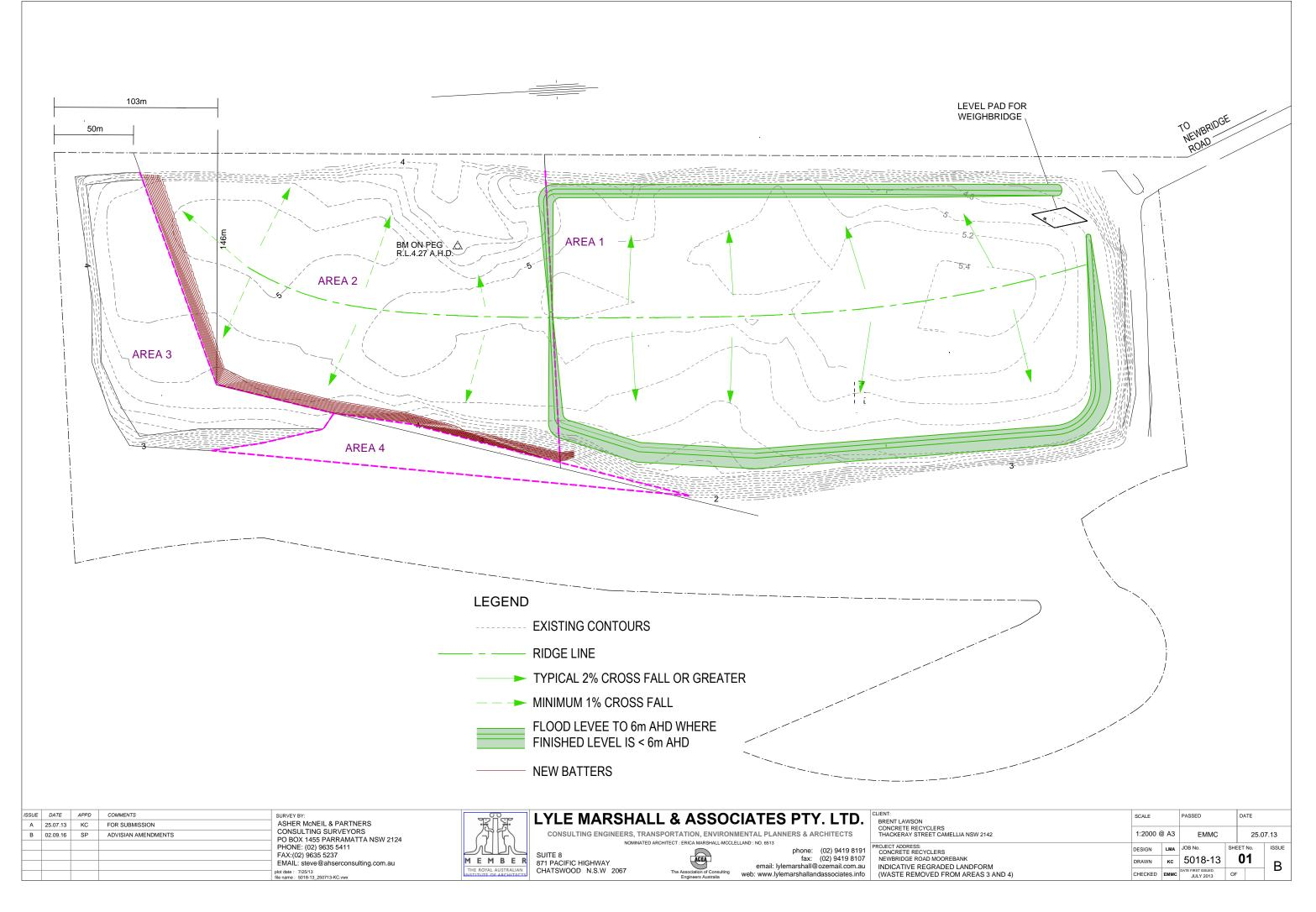
CONCRETE RECYCLERS PLANT FACILITY

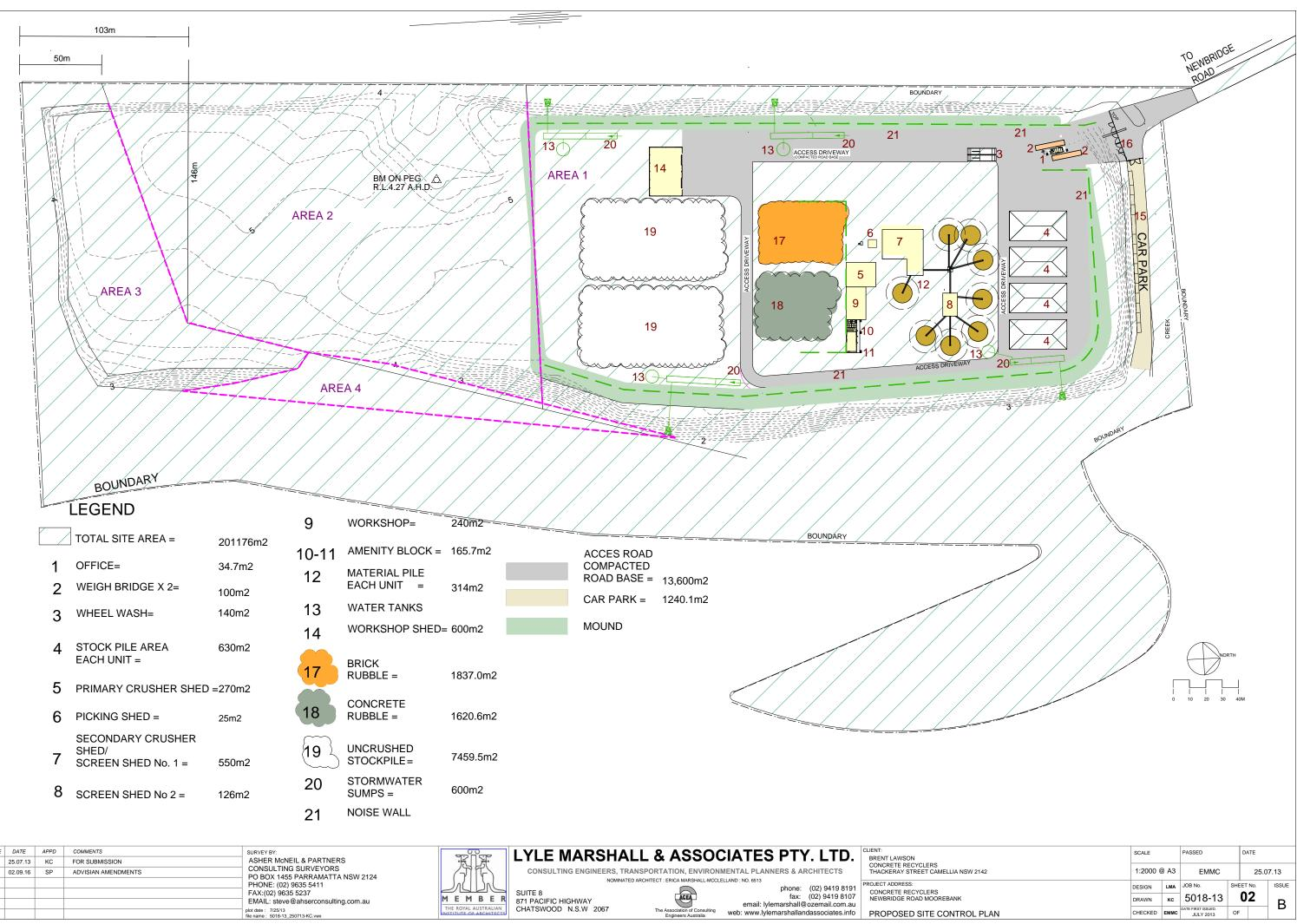
NEWBRIDGE ROAD MOOREBANK

TITLE	SCALE	DWG NO.	ISSUE
COVER SHEET	NTS	00	В
INDICATIVE REGRADED LANDFORM (WASTE REMOVED FROM AREAS 3 AND 4)	1:2000	01	В
PROPOSED SITE CONTROL PLAN	1:2000	02	В
PROPOSED OVERALL SITE PLAN	1:2000	03	В
PROPOSED DETAILED SITE PLAN	1:1000	04	В
PROPOSED SITE SECTIONS SHEET 1	1:500	05	В
PROPSOED SITE SECTIONS SHEET 2	1:500	06	В
OFFICE FLOOR AND WEIGHBRIDGES - PLAN	1:100	07	В
OFFICE FLOOR AND WEIGHBRIDGES - SECTIONS AND ELEVATIONS	1:100	08	В
STAFF LUNCH ROOM / AMENITIES - PLAN	1:100	09	В
STAFF LUNCH ROOM / AMENITIES - SECTIONS AND ELEVATIONS	1:100	10	В
WHEEL WASH STRUCTURE - PLAN	1:100	11	В
WORKSHOP BUILDING - PLAN	1:100	12	В
WORKSHOP BUILDING - SECTIONS AND ELEVATIONS	1:100	13	В
PRIMARY CRUSHER SHED - PLAN	1:100	14	В
PRIMARY CRUSHER SHED - SECTIONS AND ELEVATIONS	1:100	15	В
SECONDARY CRUSHER SHED & SCREEN SHED 1 - PLAN	1:100	16	В
SECONDARY CRUSHER SHED & SCREEN SHED 1 - SECTIONS AND ELEVATIONS	1:100	17	В
SCREEN SHED 2 - PLAN	1:100	18	В
SCREEN SHED 2 - SECTIONS AND ELEVATIONS	1:100	19	В
WORKSHOP SHED - PLAN	1:100	20	В
WORKSHOP SHED - SECTIONS AND ELEVATIONS	1:100	21	В

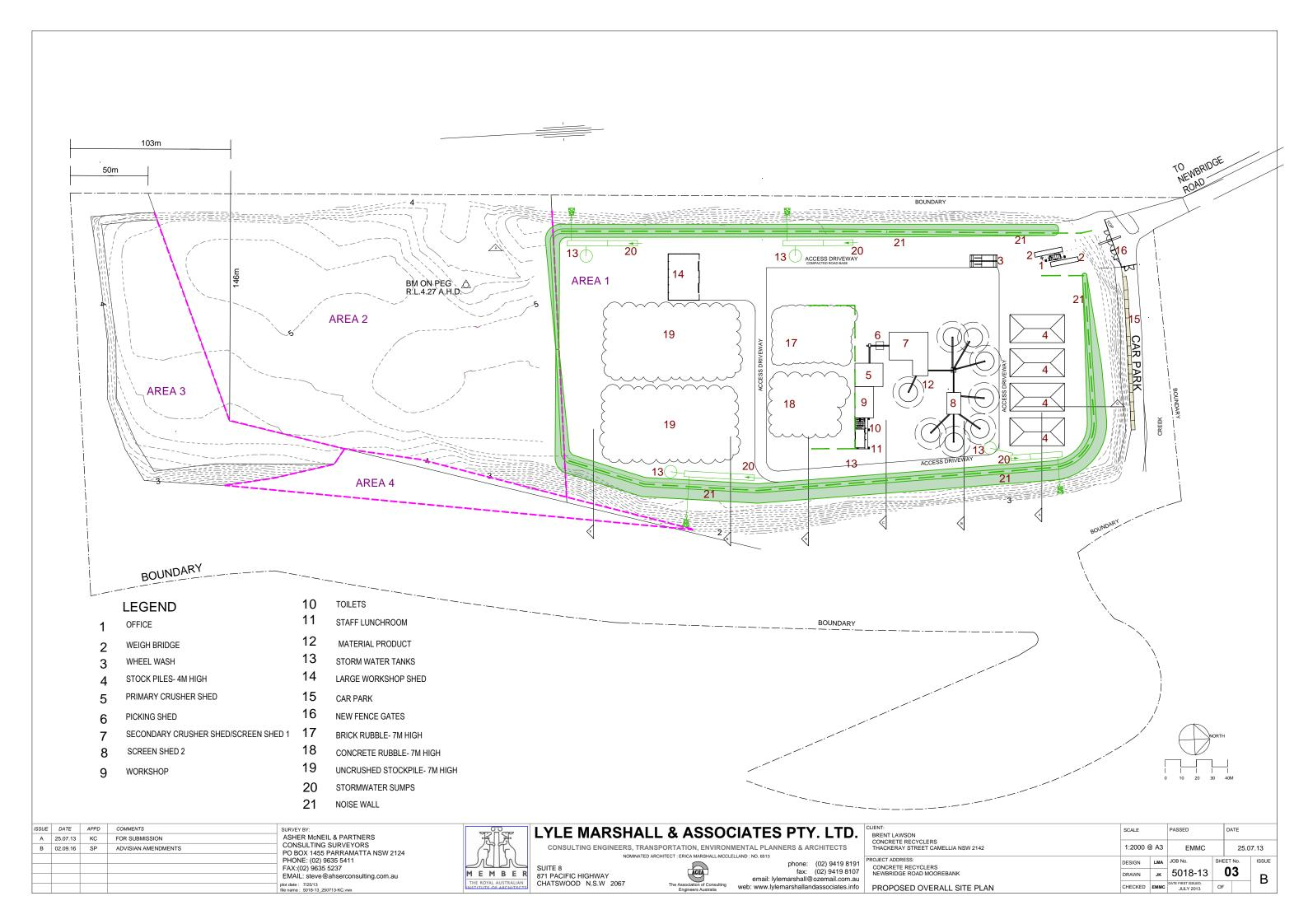
ISSUE	DATE	APPD	COMMENTS	SURVEY BY:			1 8 46600	CIATES PTY. LTD.	CLIENT:
A	25.07.13	KC	FOR SUBMISSION				$L \alpha A3300$	JAIES FILLED.	BRENT LAWSON CONCRETE RECYCLERS
В	02.09.16	SP	ADVISIAN AMENDMENTS		17175	CONSULTING ENGINEERS, TRAI	NSPORTATION, ENVIRON	MENTAL PLANNERS & ARCHITECTS	THACKERAY STREET CAMELLIA NSW 2142
						NOMINATED	ARCHITECT : ERICA MARSHALL-MCCL	ELLAND : NO. 6513	
								phone: (02) 9419 8191	PROJECT ADDRESS:
						SUITE 8			CONCRETE RECYCLERS
					MEMBER		ACEA	fax: (02) 9419 8107	NEWBRIDGE ROAD MOOREBANK
						871 PACIFIC HIGHWAY		email: lylemarshall@ozemail.com.au	
				plot date : 7/25/13	THE ROYAL AUSTRALIAN	CHATSWOOD N.S.W 2067	The Association of Consulting	web: www.lylemarshallandassociates.info	
				file name : 5018-13_250713-KC.vwx	INSTITUTE OF ARCHITECTS		Engineers Australia	web. www.iyiemarshallahuassociales.imo	COVER SHEET

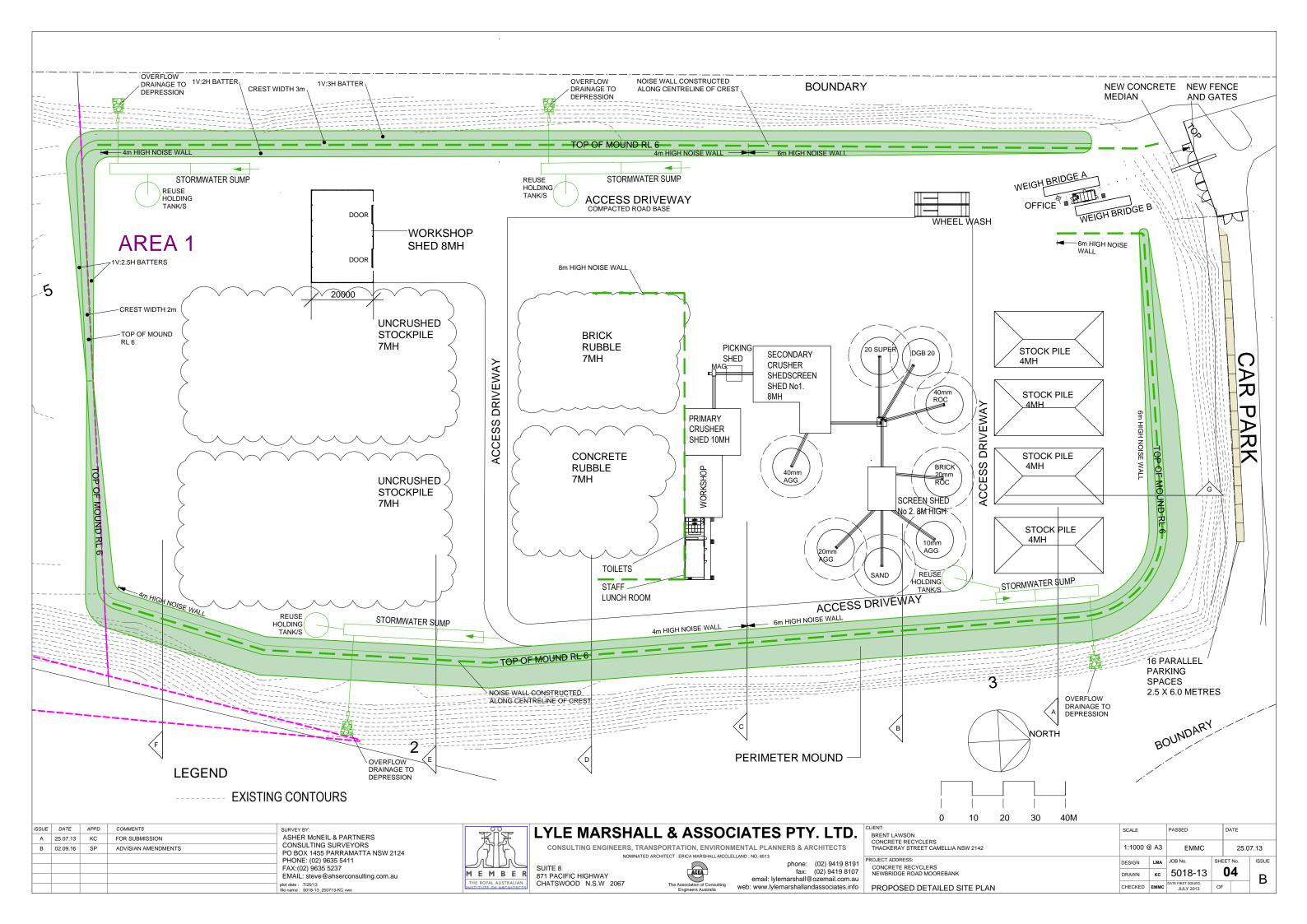
CALE		PASSED	D	ATE	
NTS		EMMC		25.0	7.13
SIGN	LMA	JOB No.			ISSUE
RAWN	JK	5018-13	0	00	В
IECKED	ЕММС	DATE FIRST ISSUED. JULY 2013	OF		D
2	NTS SIGN AWN	NTS SIGN LMA AWN JK	NTS EMMC SIGN LMA JOB NO. AWN JK 5018-13 DATE FIRST ISSUED.	NTS EMMC SIGN LMA JOB NO. SHEE AWN JK 5018-13 C	NTS EMMC 25.0° SIGN LMA JOB NO. SHEET NO. AWN JK 5018-13 00

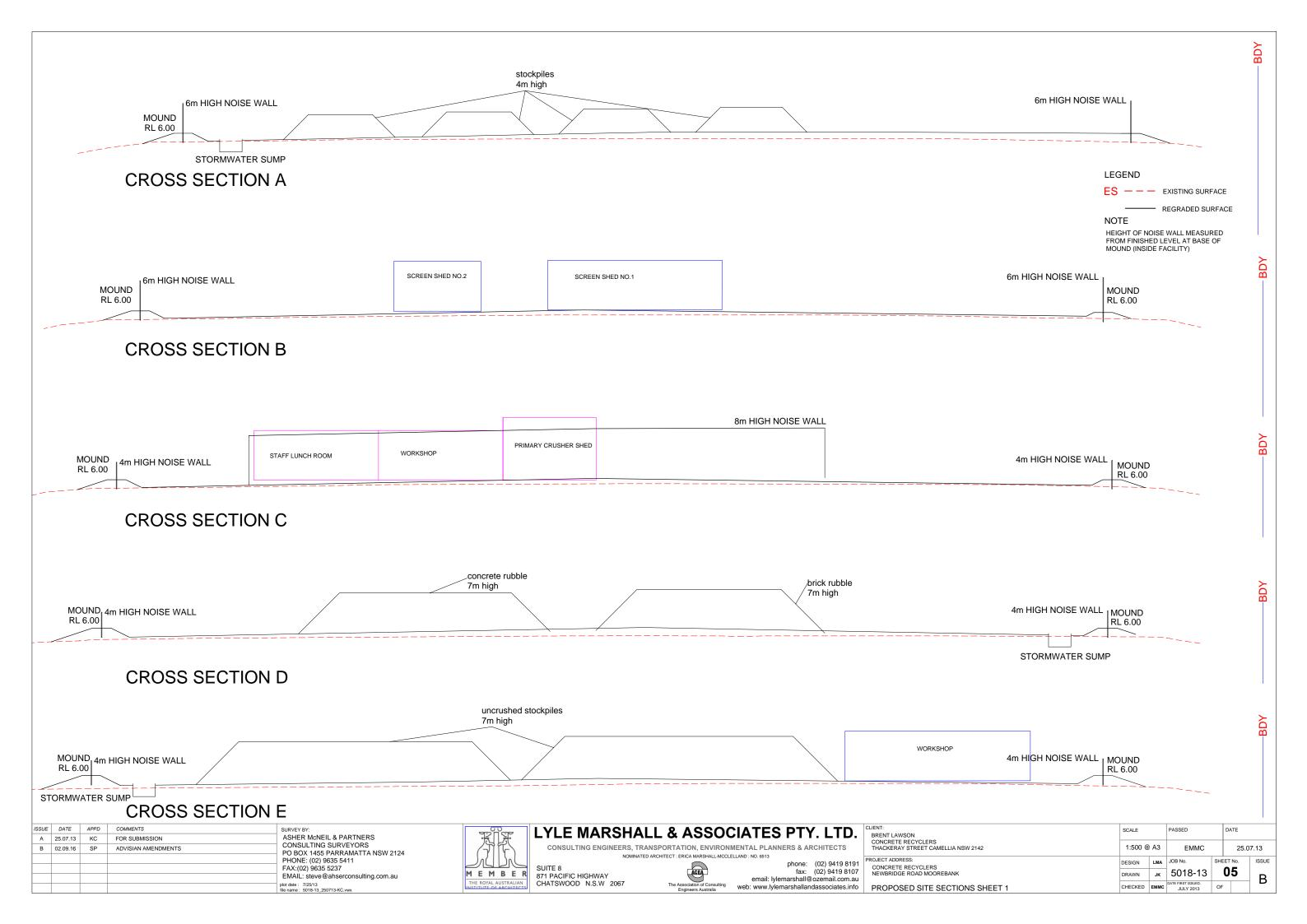




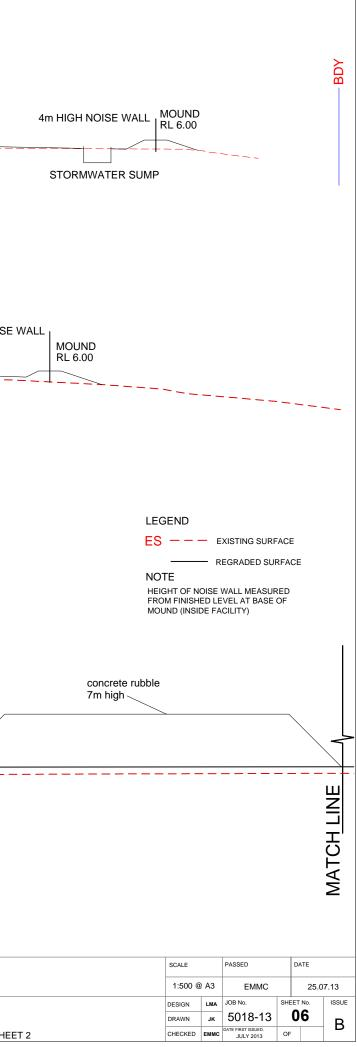
ISSUE	DATE	APPD	COMMENTS	SURVEY BY:	
Α	25.07.13	KC	FOR SUBMISSION	ASHER McNEIL & PARTNERS	
В	02.09.16	SP	ADVISIAN AMENDMENTS	CONSULTING SURVEYORS PO BOX 1455 PARRAMATTA NSW 2124	1716
				PHONE: (02) 9635 5411	
				FAX:(02) 9635 5237	
				EMAIL: steve@ahserconsulting.com.au	MEMB
				plot date : 7/25/13 file name : 5018-13_250713-KC.vwx	THE ROYAL AUSTRA

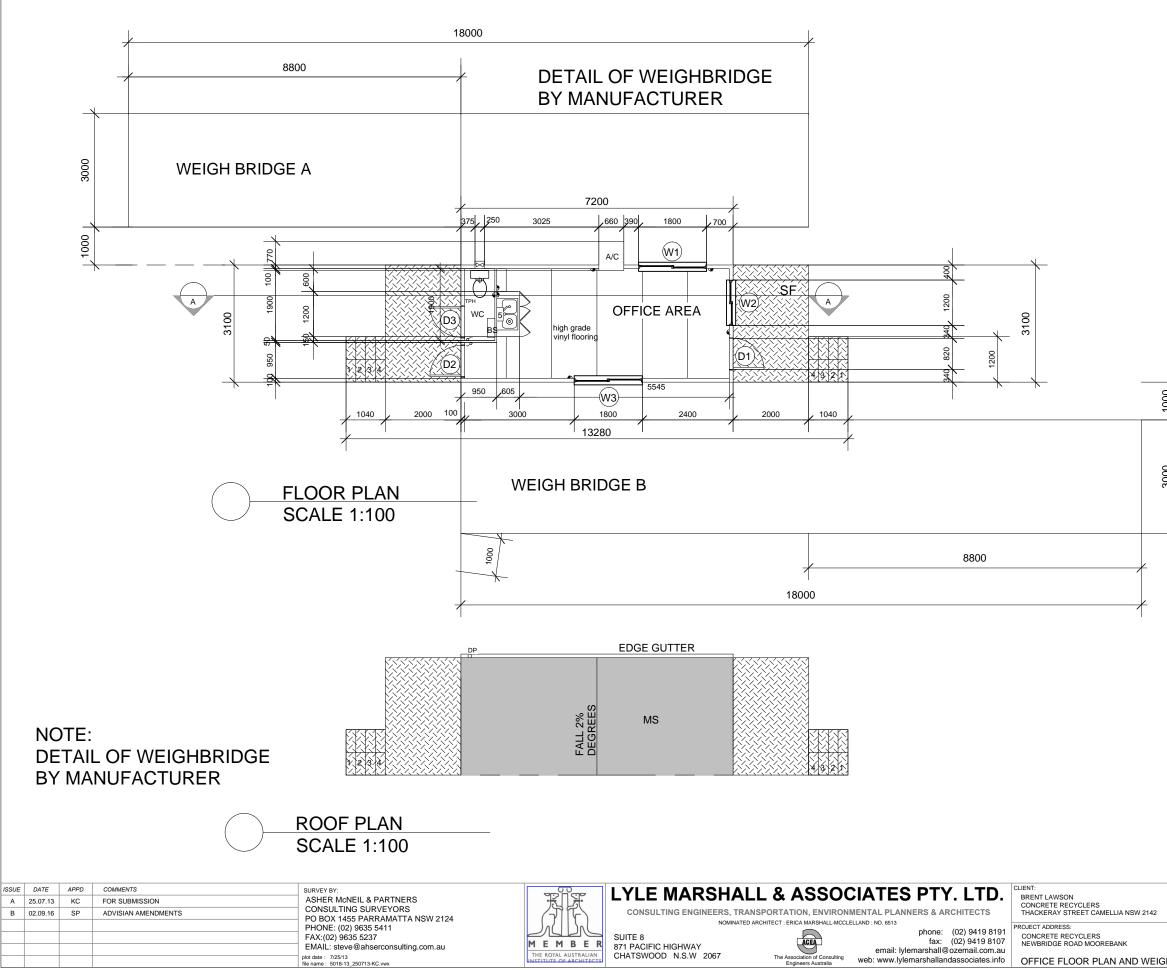






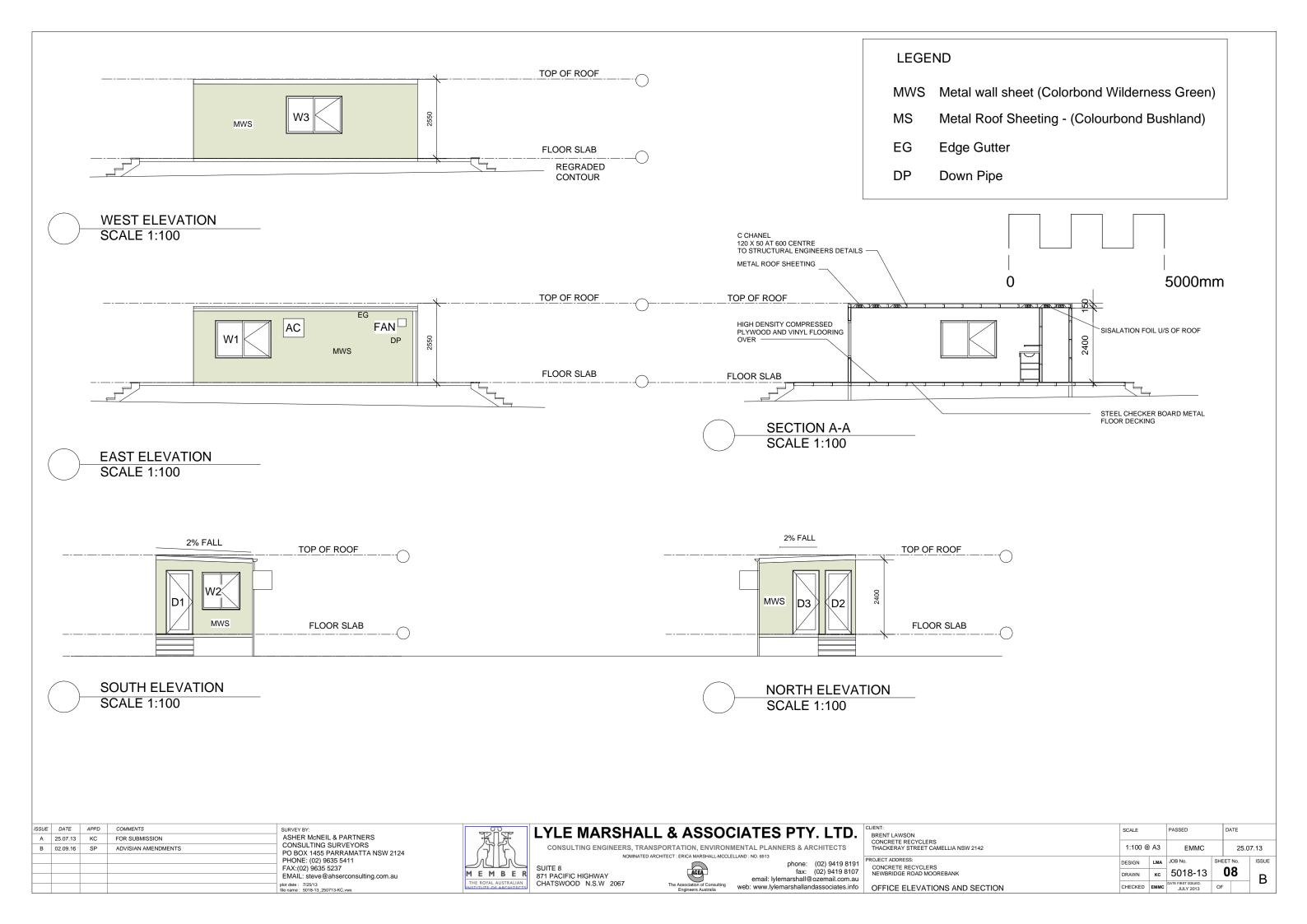
MOUND _I 4m HIGH NOISE WALL				
RL 6.00				
CROSS SECTION	F			
ш				
			stockpiles 4m high、	
			The region	
				6m HIGH NOIS
≥				
LONGITUDINAL SE				
	CHONG			
		uncrushed stockpiles 7m high		
		, in high		
MOUND RL 6.00				
LONGITUDINAL SECT	FION G			
ISSUE DATE APPD COMMENTS		TETTE LYLE MARSHALL & AS	SOCIATES PTY, I TD	CLIENT: BRENT LAWSON
A 25.07.13 KC FOR SUBMISSION A 02.09.16 SP ADVISIAN AMENDMENTS	ASHER McNEIL & PARTNERS CONSULTING SURVEYORS PO BOX 1455 PARRAMATTA NSW 2124	CONSULTING ENGINEERS, TRANSPORTATION, I NOMINATED ARCHITECT: ERICA MAR	ENVIRONMENTAL PLANNERS & ARCHITECTS RSHALL-MCCLELLAND : NO. 6513	CONCRETE RECYCLERS THACKERAY STREET CAMELLIA NSW 2142
	PHONE: (02) 9635 5411 FAX:(02) 9635 5237 EMAIL: steve@ahserconsulting.com.au	MEMBER SUITE 8 871 PACIFIC HIGHWAY	phone: (02) 9419 8191 fax: (02) 9419 8107 email: lylemarshall@ozemail.com au	NEWBRIDGE ROAD MOOREBANK
	plot date : 7/25/13 file name : 5018-13_250713-KC.vwx	THE ROYAL AUSTRALIAN INSTITUTE OF ARCHITECTS CHATSWOOD N.S.W 2067 The Association : Engineers A	of Consulting ustralia web: www.lylemarshallandassociates.info	PROPOSED SITE SECTIONS SH

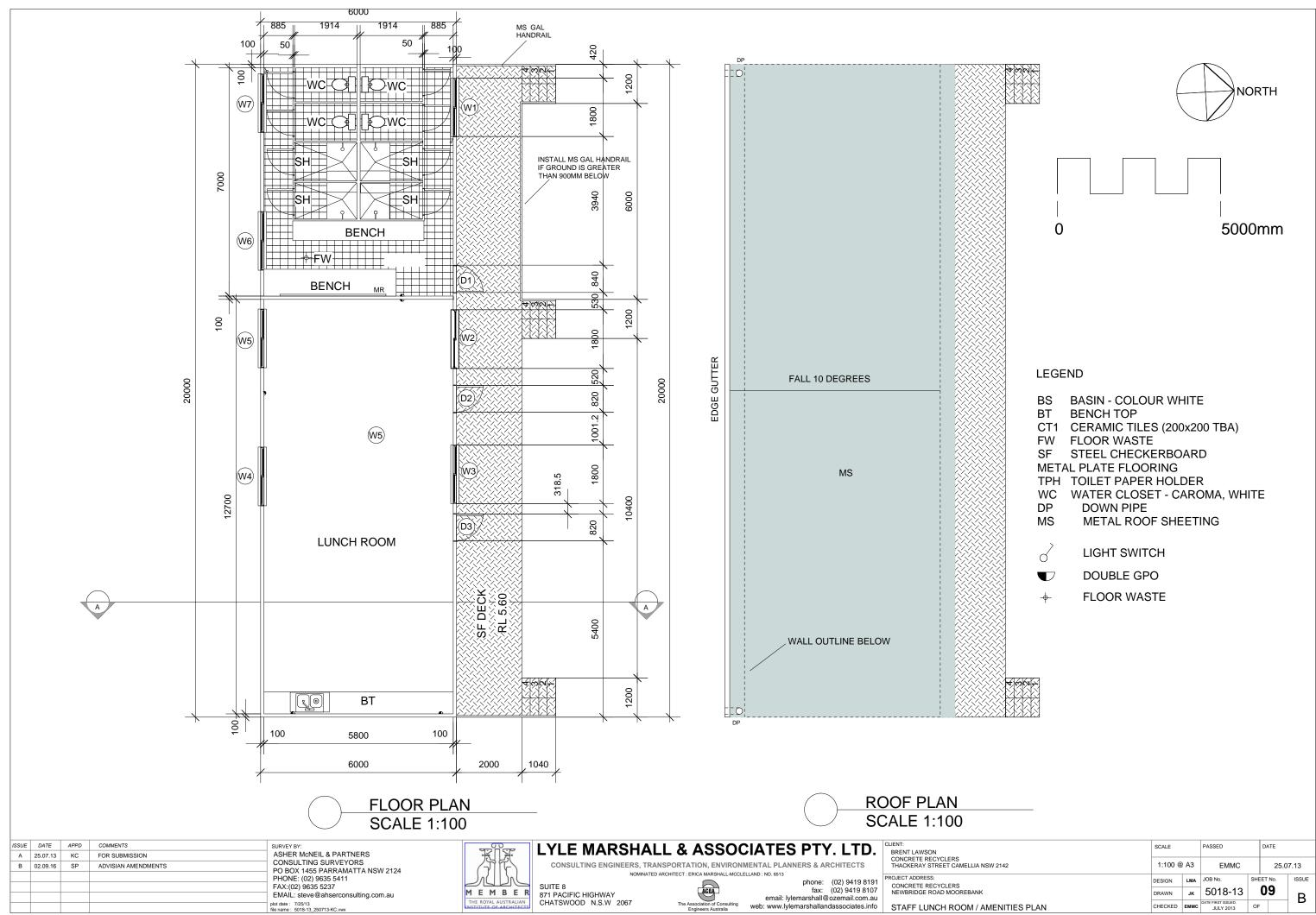




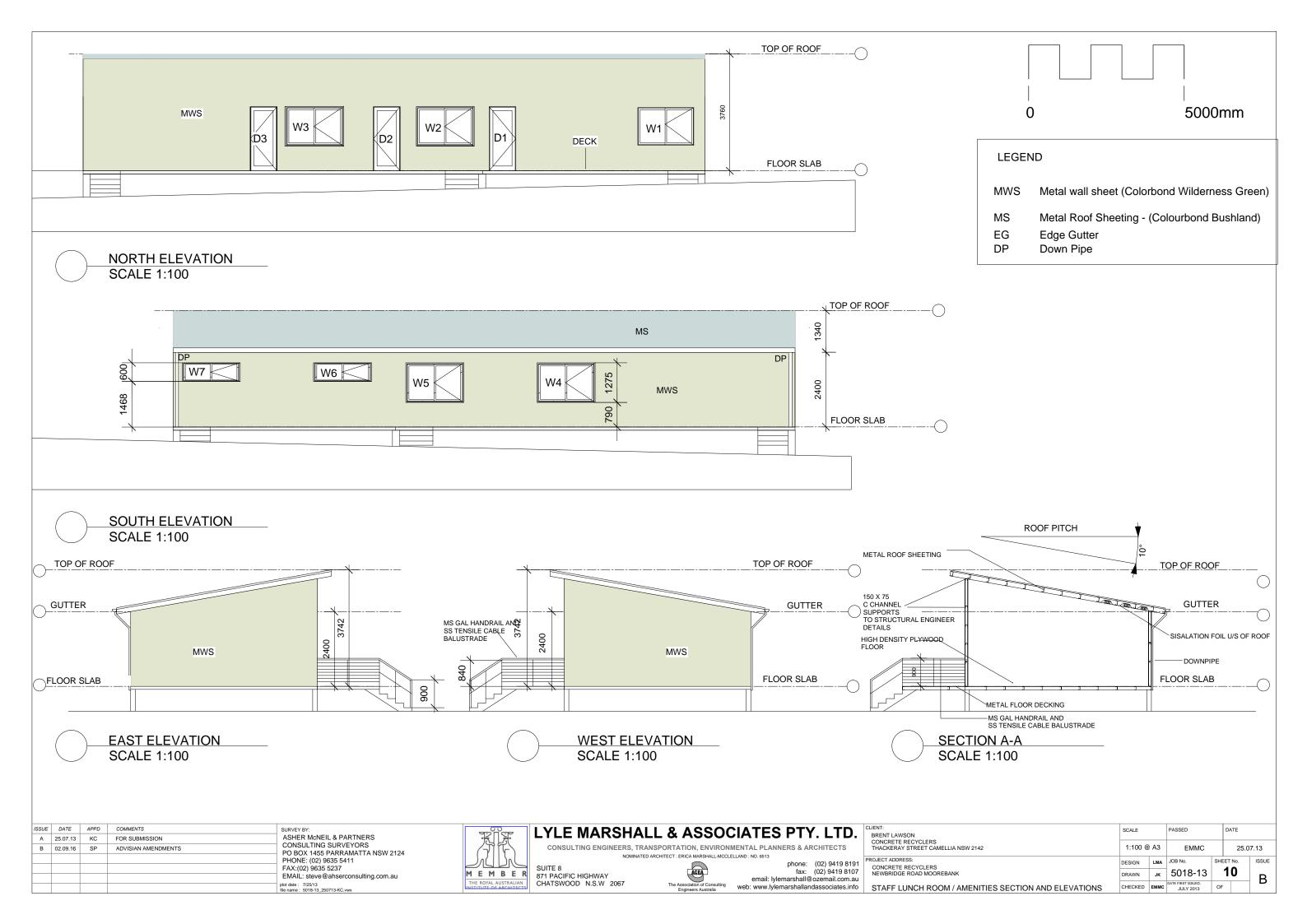
0 5000mm								
00 LEGEND BS BASIN - COLOUR WHITE BT BENCH TOP CT1 CERAMIC TILES (200x200 TBA) FW FLOOR WASTE SF STEEL CHECKERBOARD METAL PLATE FLOORING TPH TOILET PAPER HOLDER WC WATER CLOSET - CAROMA, WHITE DP DOWN PIPE MS METAL ROOF SHEETING ✓ LIGHT SWITCH ✓ DOUBLE GPO FLOOR WASTE STEEL MASTE MASTE METAL ROOF SHEETING METAL ROOF WASTE MASTE MAS		0				500	0mm	
00 LEGEND BS BASIN - COLOUR WHITE BT BENCH TOP CT1 CERAMIC TILES (200x200 TBA) FW FLOOR WASTE SF STEEL CHECKERBOARD METAL PLATE FLOORING TPH TOILET PAPER HOLDER WC WATER CLOSET - CAROMA, WHITE DP DOWN PIPE MS METAL ROOF SHEETING ✓ LIGHT SWITCH ✓ DOUBLE GPO FLOOR WASTE STEEL MASTE MASTE METAL ROOF SHEETING METAL ROOF WASTE MASTE MAS								
00 LEGEND BS BASIN - COLOUR WHITE BT BENCH TOP CT1 CERAMIC TILES (200x200 TBA) FW FLOOR WASTE SF STEEL CHECKERBOARD METAL PLATE FLOORING TPH TOILET PAPER HOLDER WC WATER CLOSET - CAROMA, WHITE DP DOWN PIPE MS METAL ROOF SHEETING ✓ LIGHT SWITCH ✓ DOUBLE GPO ◆ FLOOR WASTE METAL SCALE PASED DATE								
000 LEGEND BS BASIN - COLOUR WHITE BT BENCH TOP CT1 CERAMIC TILES (200x200 TBA) FW FLOOR WASTE SF STEEL CHECKERBOARD METAL PLATE FLOORING TPH TOILET PAPER HOLDER WC WATER CLOSET - CAROMA, WHITE DP DOWN PIPE MS METAL ROOF SHEETING ✓ LIGHT SWITCH ✓ DOUBLE GPO ✓ FLOOR WASTE MC MATE								
000 LEGEND BS BASIN - COLOUR WHITE BT BENCH TOP CT1 CERAMIC TILES (200x200 TBA) FW FLOOR WASTE SF STEEL CHECKERBOARD METAL PLATE FLOORING TPH TOILET PAPER HOLDER WC WATER CLOSET - CAROMA, WHITE DP DOWN PIPE MS METAL ROOF SHEETING ✓ LIGHT SWITCH ✓ DOUBLE GPO ← FLOOR WASTE								
000 LEGEND BS BASIN - COLOUR WHITE BT BENCH TOP CT1 CERAMIC TILES (200x200 TBA) FW FLOOR WASTE SF STEEL CHECKERBOARD METAL PLATE FLOORING TPH TOILET PAPER HOLDER WC WATER CLOSET - CAROMA, WHITE DP DOWN PIPE MS METAL ROOF SHEETING ✓ LIGHT SWITCH ✓ DOUBLE GPO ← FLOOR WASTE								
000 LEGEND BS BASIN - COLOUR WHITE BT BENCH TOP CT1 CERAMIC TILES (200x200 TBA) FW FLOOR WASTE SF STEEL CHECKERBOARD METAL PLATE FLOORING TPH TOILET PAPER HOLDER WC WATER CLOSET - CAROMA, WHITE DP DOWN PIPE MS METAL ROOF SHEETING ✓ LIGHT SWITCH ✓ DOUBLE GPO ✓ FLOOR WASTE								
000 LEGEND BS BASIN - COLOUR WHITE BT BENCH TOP CT1 CERAMIC TILES (200x200 TBA) FW FLOOR WASTE SF STEEL CHECKERBOARD METAL PLATE FLOORING TPH TOILET PAPER HOLDER WC WATER CLOSET - CAROMA, WHITE DP DOWN PIPE MS METAL ROOF SHEETING ✓ LIGHT SWITCH ✓ DOUBLE GPO ✓ FLOOR WASTE								
DOG LEGEND BS BASIN - COLOUR WHITE BT BENCH TOP CT1 CERAMIC TILES (200x200 TBA) FW FLOOR WASTE SF STEEL CHECKERBOARD METAL PLATE FLOORING TPH TOILET PAPER HOLDER WC WATER CLOSET - CAROMA, WHITE DP DOWN PIPE MS METAL ROOF SHEETING ✓ LIGHT SWITCH ✓ DOUBLE GPO FLOOR WASTE FLOOR WASTE 								
DOG LEGEND BS BASIN - COLOUR WHITE BT BENCH TOP CT1 CERAMIC TILES (200x200 TBA) FW FLOOR WASTE SF STEEL CHECKERBOARD METAL PLATE FLOORING TPH TOILET PAPER HOLDER WC WATER CLOSET - CAROMA, WHITE DP DOWN PIPE MS METAL ROOF SHEETING ✓ LIGHT SWITCH ✓ DOUBLE GPO FLOOR WASTE FLOOR WASTE 	_							
DOG LEGEND BS BASIN - COLOUR WHITE BT BENCH TOP CT1 CERAMIC TILES (200x200 TBA) FW FLOOR WASTE SF STEEL CHECKERBOARD METAL PLATE FLOORING TPH TOILET PAPER HOLDER WC WATER CLOSET - CAROMA, WHITE DP DOWN PIPE MS METAL ROOF SHEETING ✓ LIGHT SWITCH ✓ DOUBLE GPO ↓ FLOOR WASTE	000							
LEGEND BS BASIN - COLOUR WHITE BT BENCH TOP CT1 CERAMIC TILES (200x200 TBA) FW FLOOR WASTE SF STEEL CHECKERBOARD METAL PLATE FLOORING TPH TOILET PAPER HOLDER WC WATER CLOSET - CAROMA, WHITE DP DOWN PIPE MS METAL ROOF SHEETING IGHT SWITCH DOUBLE GPO IGHT SWASTE FLOOR WASTE	+							
LEGEND BS BASIN - COLOUR WHITE BT BENCH TOP CT1 CERAMIC TILES (200x200 TBA) FW FLOOR WASTE SF STEEL CHECKERBOARD METAL PLATE FLOORING TPH TOILET PAPER HOLDER WC WATER CLOSET - CAROMA, WHITE DP DOWN PIPE MS METAL ROOF SHEETING ✓ LIGHT SWITCH ✓ DOUBLE GPO ✓ FLOOR WASTE								
BS BASIN - COLOUR WHITE BT BENCH TOP C11 CERAMIC TILES (200x200 TBA) FW FLOOR WASTE SF STEEL CHECKERBOARD METAL PLATE FLOORING TPH TOILET PAPER HOLDER WC WATER CLOSET - CAROMA, WHITE DP DOWN PIPE MS METAL ROOF SHEETING ✓ LIGHT SWITCH ✓ DOUBLE GPO ♦ FLOOR WASTE	2000							
BS BASIN - COLOUR WHITE BT BENCH TOP C11 CERAMIC TILES (200x200 TBA) FW FLOOR WASTE SF STEEL CHECKERBOARD METAL PLATE FLOORING TPH TOILET PAPER HOLDER WC WATER CLOSET - CAROMA, WHITE DP DOWN PIPE MS METAL ROOF SHEETING ✓ LIGHT SWITCH ✓ DOUBLE GPO ♦ FLOOR WASTE								
BS BASIN - COLOUR WHITE BT BENCH TOP C11 CERAMIC TILES (200x200 TBA) FW FLOOR WASTE SF STEEL CHECKERBOARD METAL PLATE FLOORING TPH TOILET PAPER HOLDER WC WATER CLOSET - CAROMA, WHITE DP DOWN PIPE MS METAL ROOF SHEETING ✓ LIGHT SWITCH ✓ DOUBLE GPO ♦ FLOOR WASTE	\rightarrow							
BS BASIN - COLOUR WHITE BT BENCH TOP C11 CERAMIC TILES (200x200 TBA) FW FLOOR WASTE SF STEEL CHECKERBOARD METAL PLATE FLOORING TPH TOILET PAPER HOLDER WC WATER CLOSET - CAROMA, WHITE DP DOWN PIPE MS METAL ROOF SHEETING ✓ LIGHT SWITCH ✓ DOUBLE GPO ♦ FLOOR WASTE		LEGE	ND					
BT BENCH TOP CT1 CERAMIC TILES (200x200 TBA) FW FLOOR WASTE SF STEEL CHECKERBOARD METAL PLATE FLOORING TPH TOILET PAPER HOLDER WC WATER CLOSET - CAROMA, WHITE DP DOWN PIPE MS METAL ROOF SHEETING ✓ LIGHT SWITCH ✓ DOUBLE GPO ↓ FLOOR WASTE SCALE PASED DATE 1:100 @ A3 EMMC 25.07.13 DESIGN LMA JOB NO. SHEET NO. ISSUE DRAWN KC 5018-13 07 B				ע מערט אר	л/Ш	тс		
FW FLOOR WASTE SF STEEL CHECKERBOARD METAL PLATE FLOORING TPH TOILET PAPER HOLDER WC WATER CLOSET - CAROMA, WHITE DP DOWN PIPE MS METAL ROOF SHEETING ✓ LIGHT SWITCH ✓ DOUBLE GPO ◆ FLOOR WASTE		BT	BENCH TO	P				
SF STEEL CHECKERBOARD METAL PLATE FLOORING TPH TOILET PAPER HOLDER WC WATER CLOSET - CAROMA, WHITE DP DOWN PIPE MS METAL ROOF SHEETING UIGHT SWITCH C DOUBLE GPO + FLOOR WASTE SCALE PASSED DATE 1:100 @ A3 EMMC 25.07.13 DESIGN LMA JOB NO. SHEET NO. ISSUE DRAWN KC 5018-13 07 B			CERAMIC	TILES (2 \STE	200x	200 TBA)	
TPH TOILET PAPER HOLDER WC WATER CLOSET - CAROMA, WHITE DP DOWN PIPE MS METAL ROOF SHEETING ✓ LIGHT SWITCH ✓ DOUBLE GPO + FLOOR WASTE ✓ Scale PASED DESIGN LMM JOB NO. DESIGN LMM JOB NO. DRAWN KC 5018-13 07		SF	STEEL CH	ECKERE		RD		
DP DOWN PIPE MS METAL ROOF SHEETING UIGHT SWITCH DOUBLE GPO FLOOR WASTE SCALE PASSED DATE 1:100 @ A3 EMMC 25.07.13 DESIGN LMA JOB NO. SHEET NO. ISSUE DRAWN KC 5018-13 07 B		TPH	TOILET PA	PER HO	DLD			
MS METAL ROOF SHEETING LIGHT SWITCH DOUBLE GPO FLOOR WASTE SCALE PASSED DATE 1:100 @ A3 EMMC 25.07.13 DESIGN LMA JOB NO. DRAWN KC 5018-13 07 B					CA	Roma, W	/HITE	
► DOUBLE GPO ← FLOOR WASTE I:100 @ A3 EMIMC DESIGN LMA DRAWN KC 5018-13 07					HEE	TING		
► DOUBLE GPO ← FLOOR WASTE I:100 @ A3 EMIMC DESIGN LMA DRAWN KC 5018-13 07		2	LIGHT S	WITCH				
← FLOOR WASTE SCALE PASSED DATE 1:100 @ A3 EMMC 25.07.13 DESIGN LMA JOB No. DRAWN KC 5018-13 07 B		$\mathbf{\nabla}$						
SCALE PASSED DATE 1:100 @ A3 EMMC 25.07.13 DESIGN LMA JOB No. SHEET NO. ISSUE DRAWN KC 5018-13 07 B		_ 						
1:100 @ АЗ ЕММС 25.07.13 DESIGN LMA JOB No. SHEET No. ISSUE DRAWN кс 5018-13 07 В								
I:100 @ A3 EMMC 25.07.13 DESIGN LMA JOB No. SHEET No. ISSUE DRAWN кс 5018-13 07 В						1		
DESIGN LMA JOB NO. SHEET NO. ISSUE DRAWN KC 5018-13 07 B								
drawn кс 5018-13 07 В								
DATE FIRST ISSUED.					1	1		

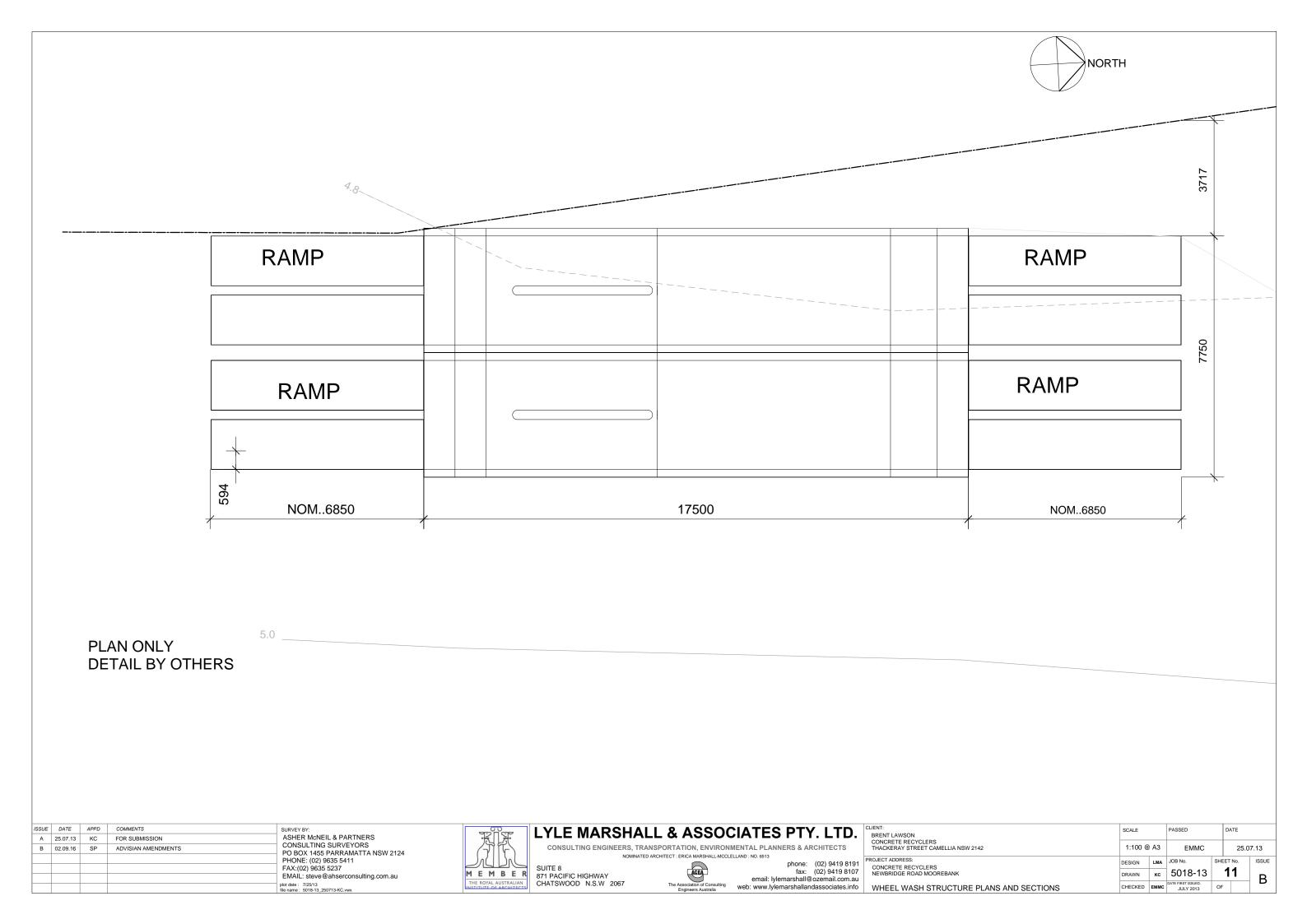
VORTH

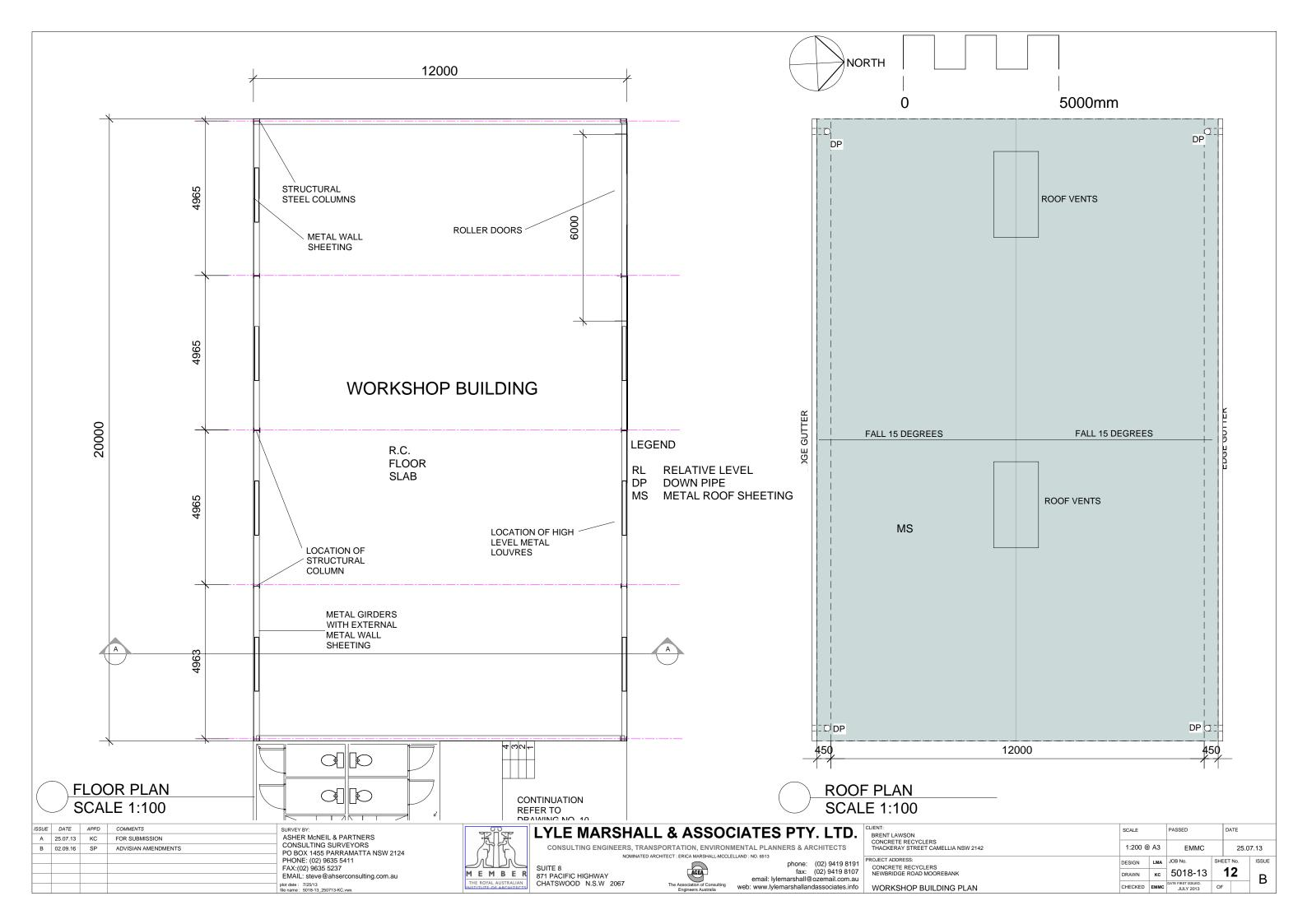


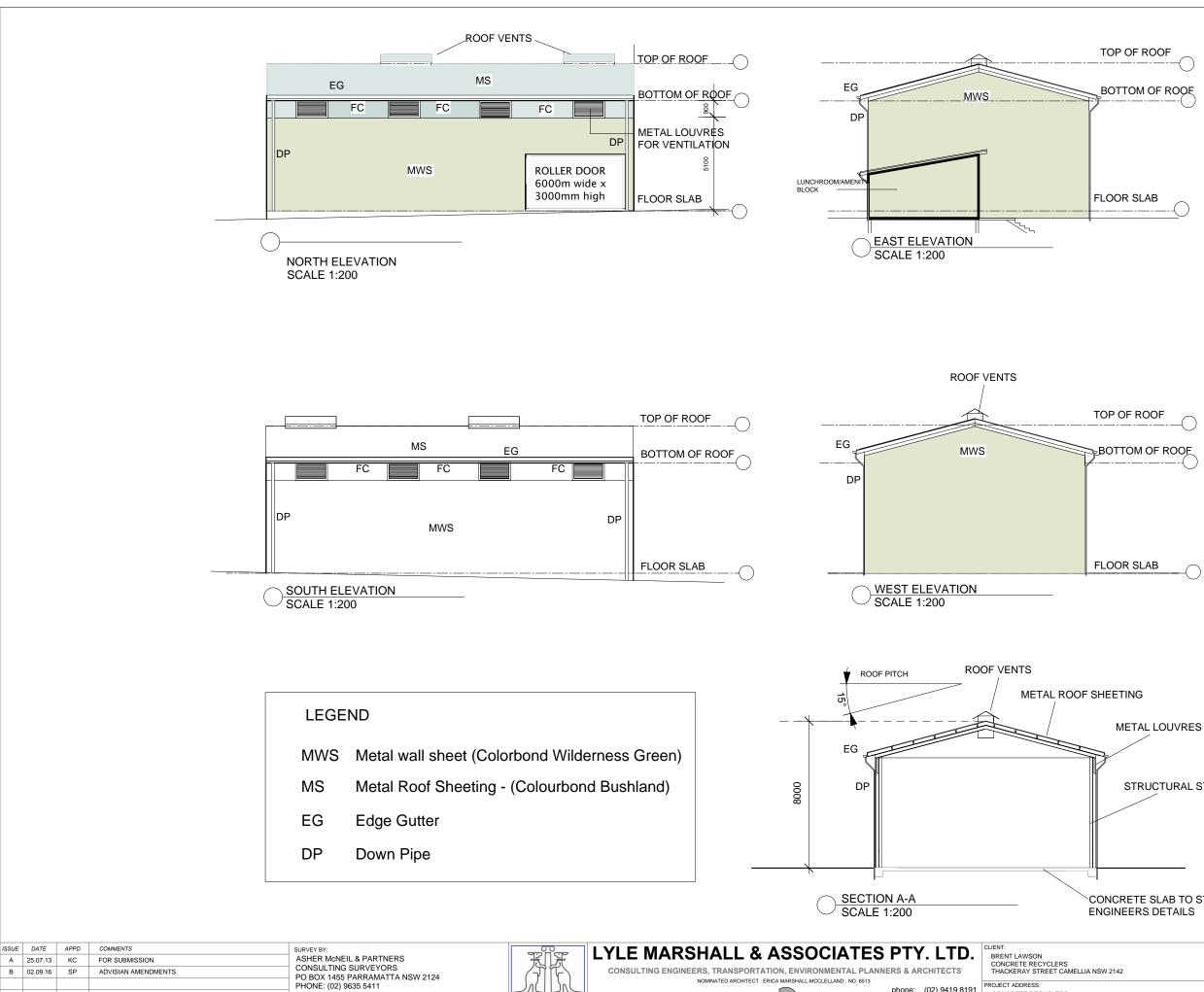


	1:100 @	2 A3	EMMC		25.0	7.13
	DESIGN	LMA	JOB No.		ET No.	ISSUE
	DRAWN	JK	5018-13		09	R
IES PLAN	CHECKED	ЕММС	DATE FIRST ISSUED. JULY 2013	OF		D









SUITE 8 871 PACIFIC HIGHWAY

CHATSWOOD N.S.W 2067

MEMBER

THE ROYAL AUS

FAX:(02) 9635 5237

plot date : 7/25/13 file name : 5018-13_250713-KC.vw

EMAIL: steve@ahserconsulting.com.au

phone: (02) 9419 8191 fax: (02) 9419 8107 email: lylemarshall@ozemail.com.au

web: www.lylemarshallandassociates.info

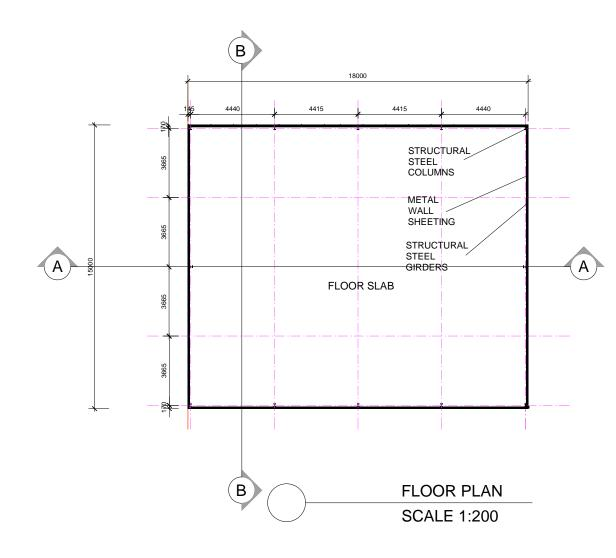
ACEA

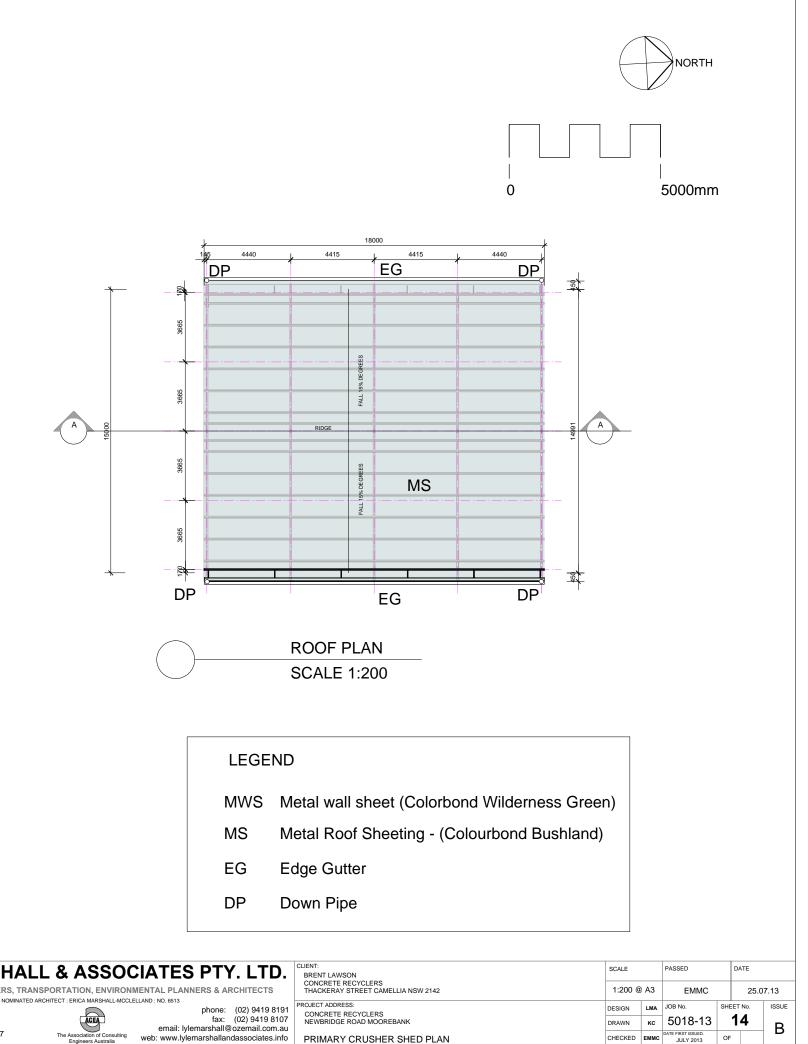
The Assor

STRUCTURAL STEEL COLUMN SUPPORTS

CONCRETE SLAB TO STRUCTURAL

CLIENT: BRENT LAWSON	SCALE		PASSED	D	ATE	
CONCRETE RECYCLERS THACKERAY STREET CAMELLIA NSW 2142	1:200 @	2 A3	EMMC		25.0	7.13
PROJECT ADDRESS: CONCRETE RECYCLERS	DESIGN	LMA	JOB No.	SHEET		ISSUE
NEWBRIDGE ROAD MOOREBANK	DRAWN	кс	5018-13	1	3	В
WORKSHOP BUILDING SECTIONS AND ELEVATIONS	CHECKED	ЕММС	DATE FIRST ISSUED. JULY 2013	OF		J





NOTE

DETAIL BY OTHERS OVERALL DIMENSIONS AND STRUCTURE SHOWN BE DETAILED FURTHER BY MANUFACTURERS

ISS	SUE D	DATE	APPD	COMMENTS	SURVEY BY:
	A 25	.07.13	KC	FOR SUBMISSION	ASHER McNEIL & PARTNERS
	B 02	.09.16	SP	ADVISIAN AMENDMENTS	CONSULTING SURVEYORS PO BOX 1455 PARRAMATTA NSW 2124
					PHONE: (02) 9635 5411
					FAX:(02) 9635 5237
					EMAIL: steve@ahserconsulting.com.au
					plot date : 7/25/13 file name : 5018-13_250713-KC.vwx

LYLE MARSHALL & ASSOCIATES PTY. LTD.

CONSULTING ENGINEERS, TRANSPORTATION, ENVIRONMENTAL PLANNERS & ARCHITECTS

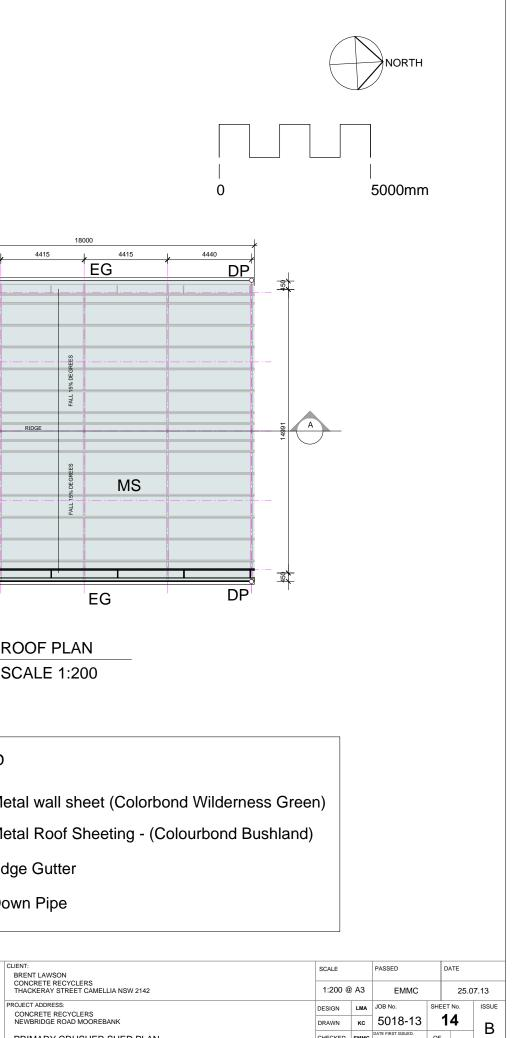


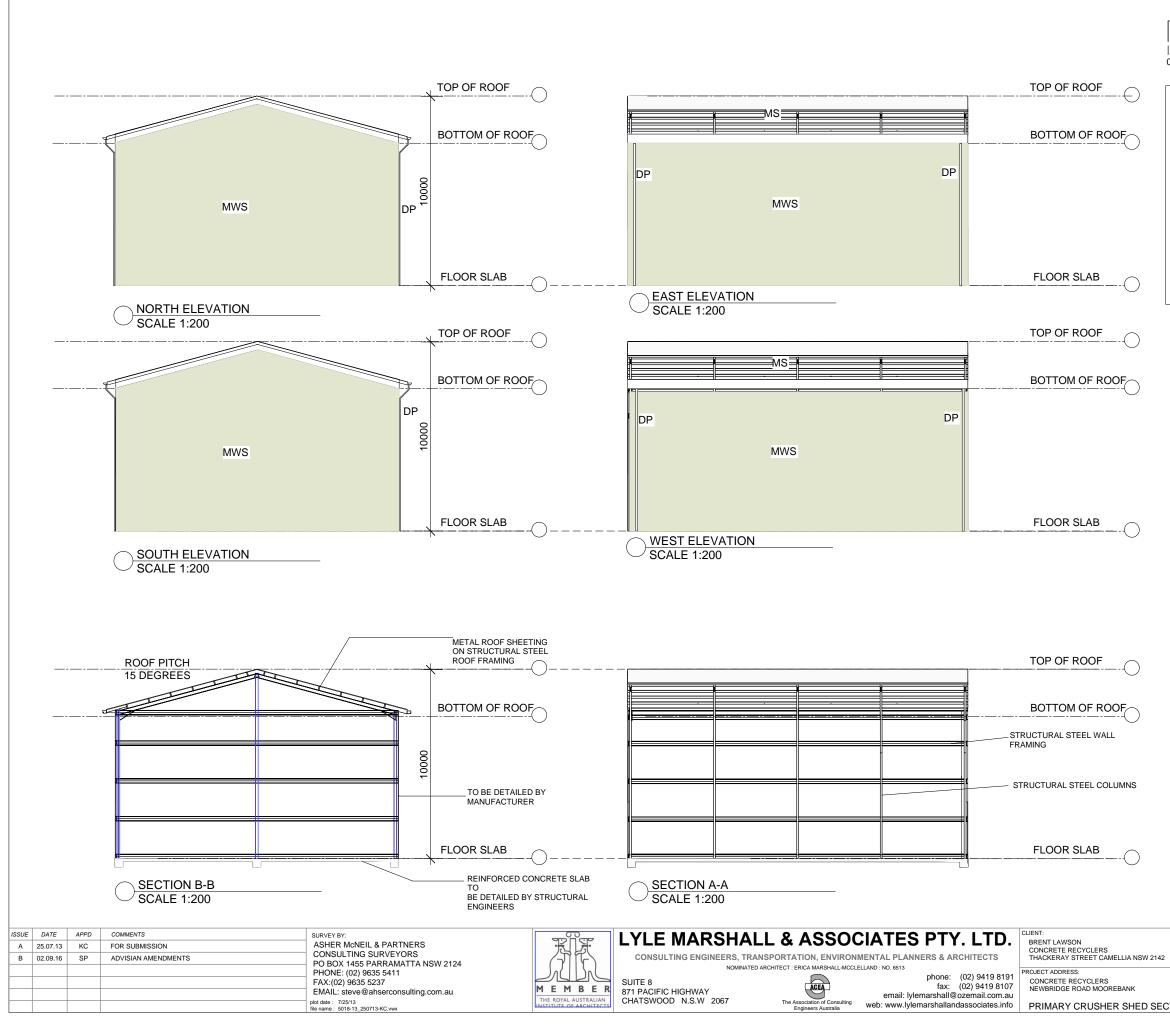
R

THE ROYAL AU

MEMBER

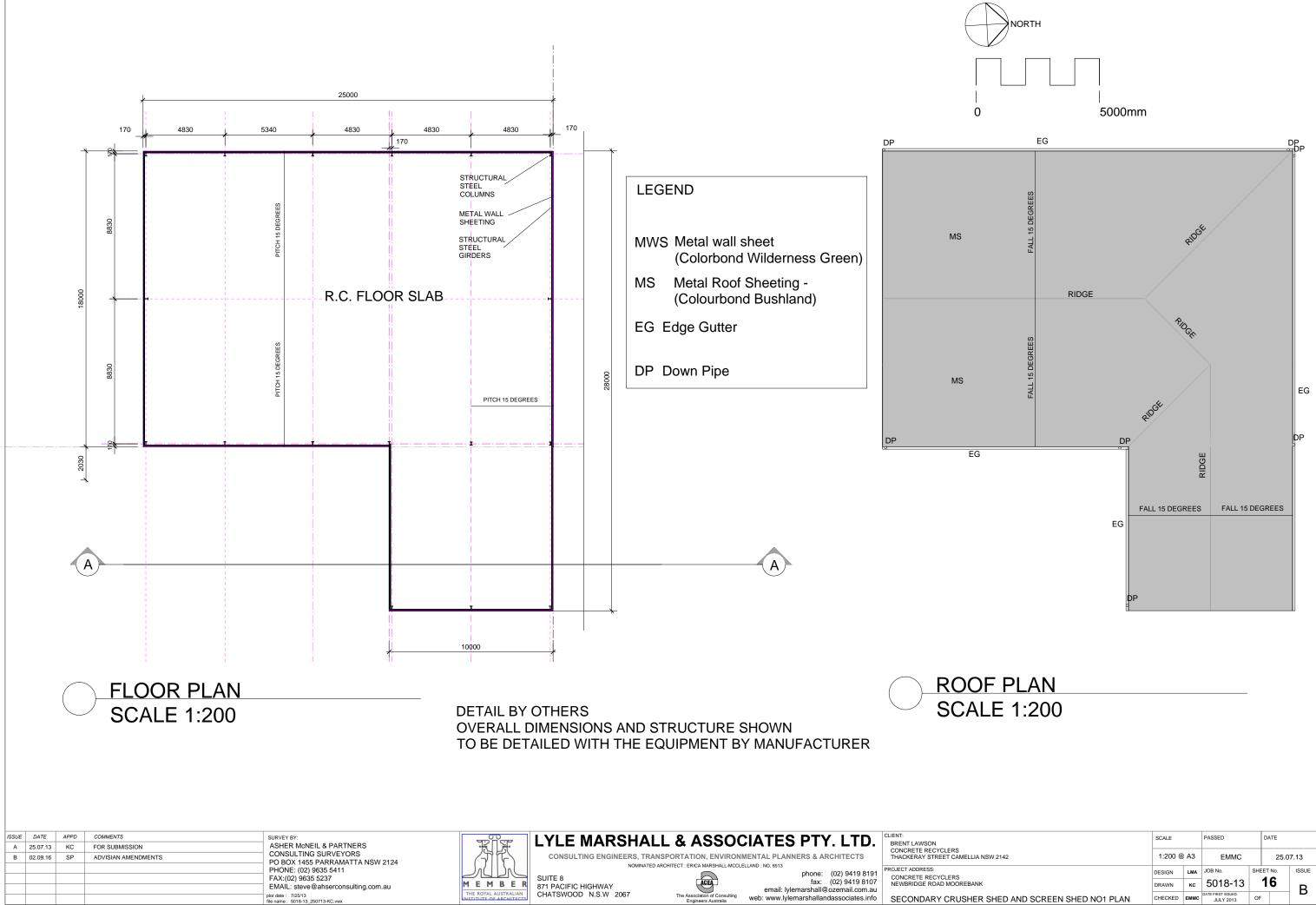






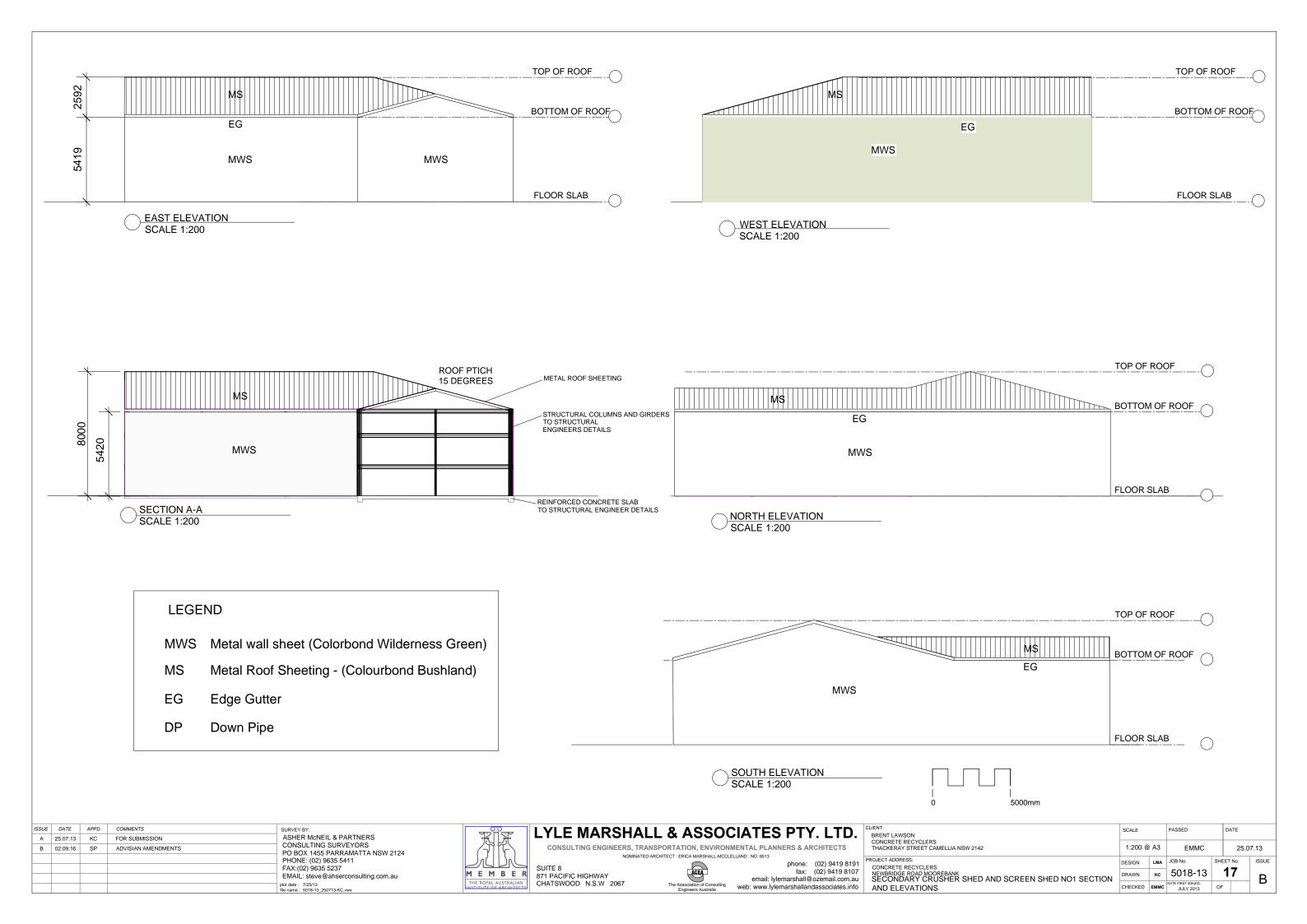
	5000mm
LEGE	ND
MWS	Metal wall sheet (Colorbond Wilderness Green)
MS	Metal Roof Sheeting (Colourbond Bushland)
EG	Edge Gutter
DP	Down Pipe

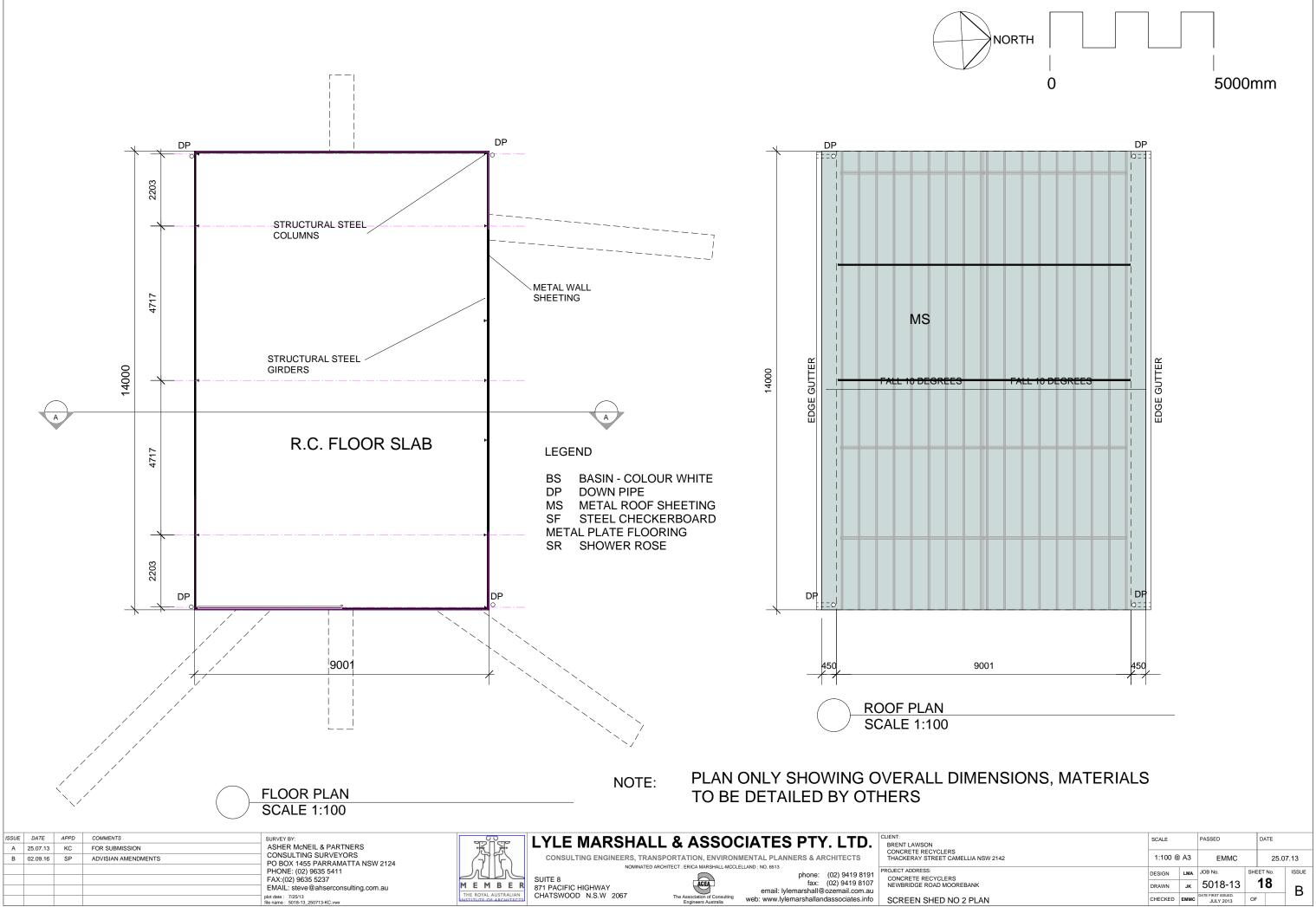
	SCALE		PASSED		DATE	
2	1:200 @	A3	EMMC		25.0	7.13
	DESIGN	LMA	JOB No.		ET No.	ISSUE
	DRAWN	кс	5018-13		15	в
CTION AND ELEVATIONS	CHECKED	EMMC	DATE FIRST ISSUED. JULY 2013	OF		J



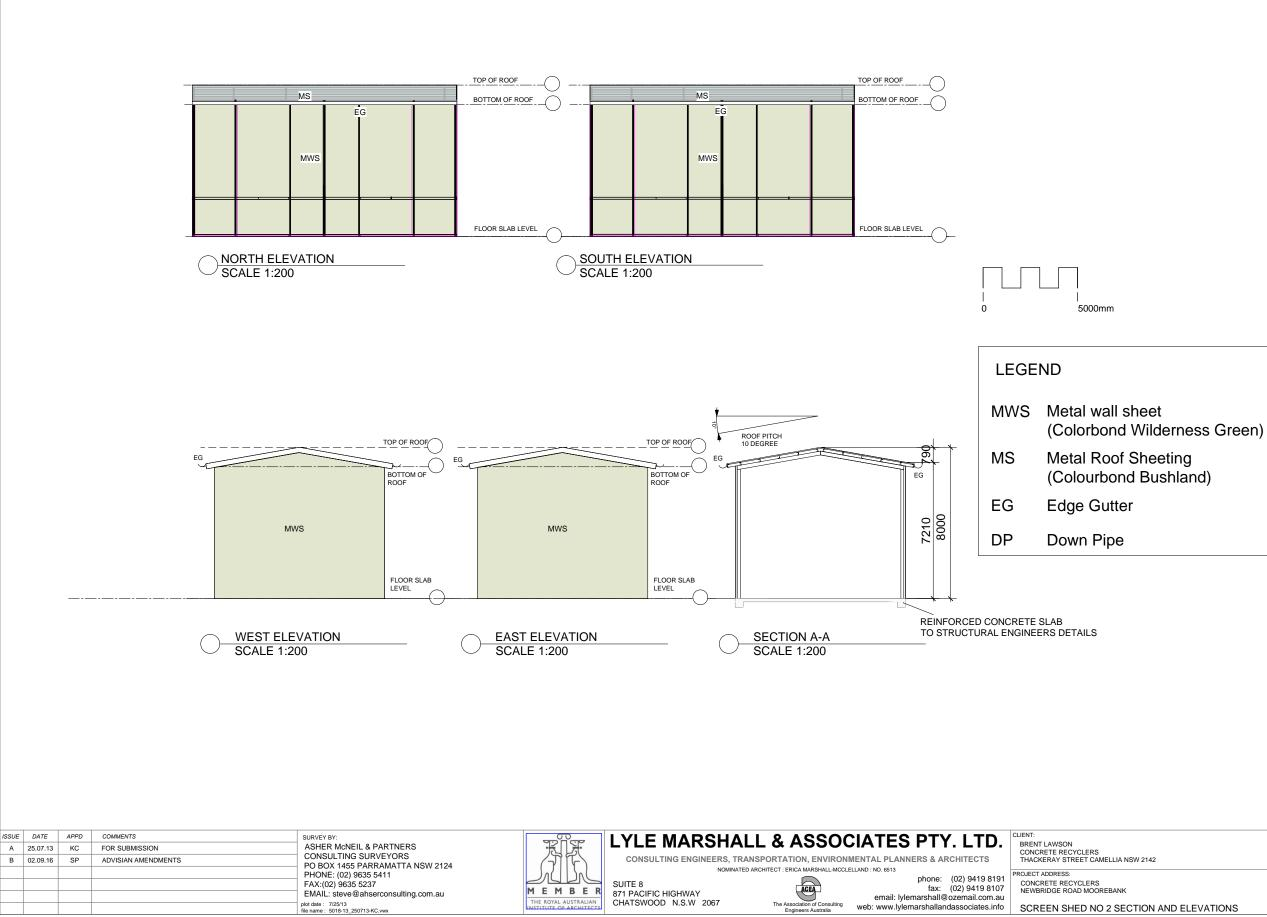


	SCALE		PASSED	1	DATE	
	1:200 @	A3	EMMC		25.0	7.13
	DESIGN	LMA	JOB No.	SHEE		ISSUE
	DRAWN	кс	5018-13	1	6	R
AND SCREEN SHED NO1 PLAN	CHECKED	EMMC	DATE FIRST ISSUED. JULY 2013	OF		D

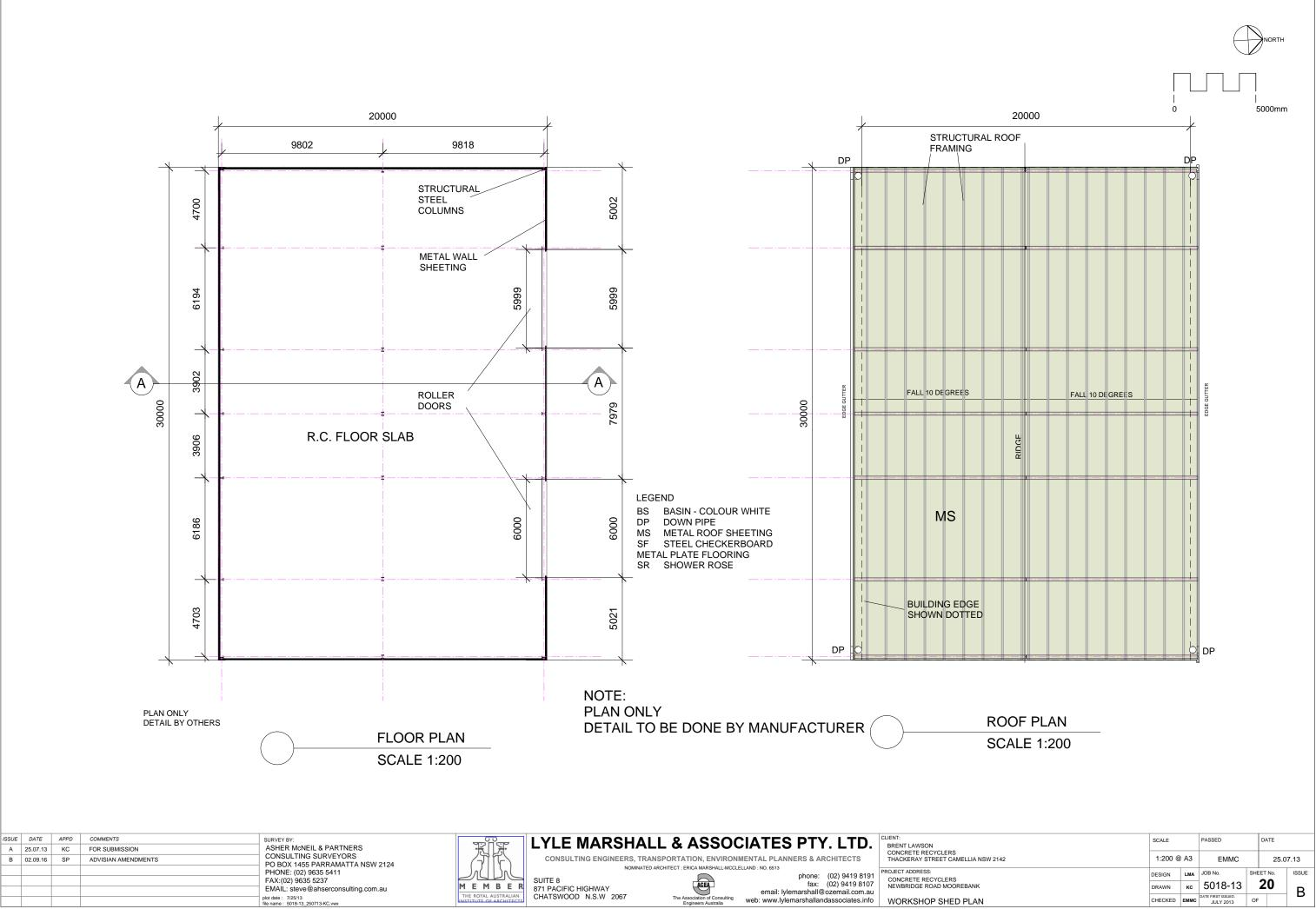




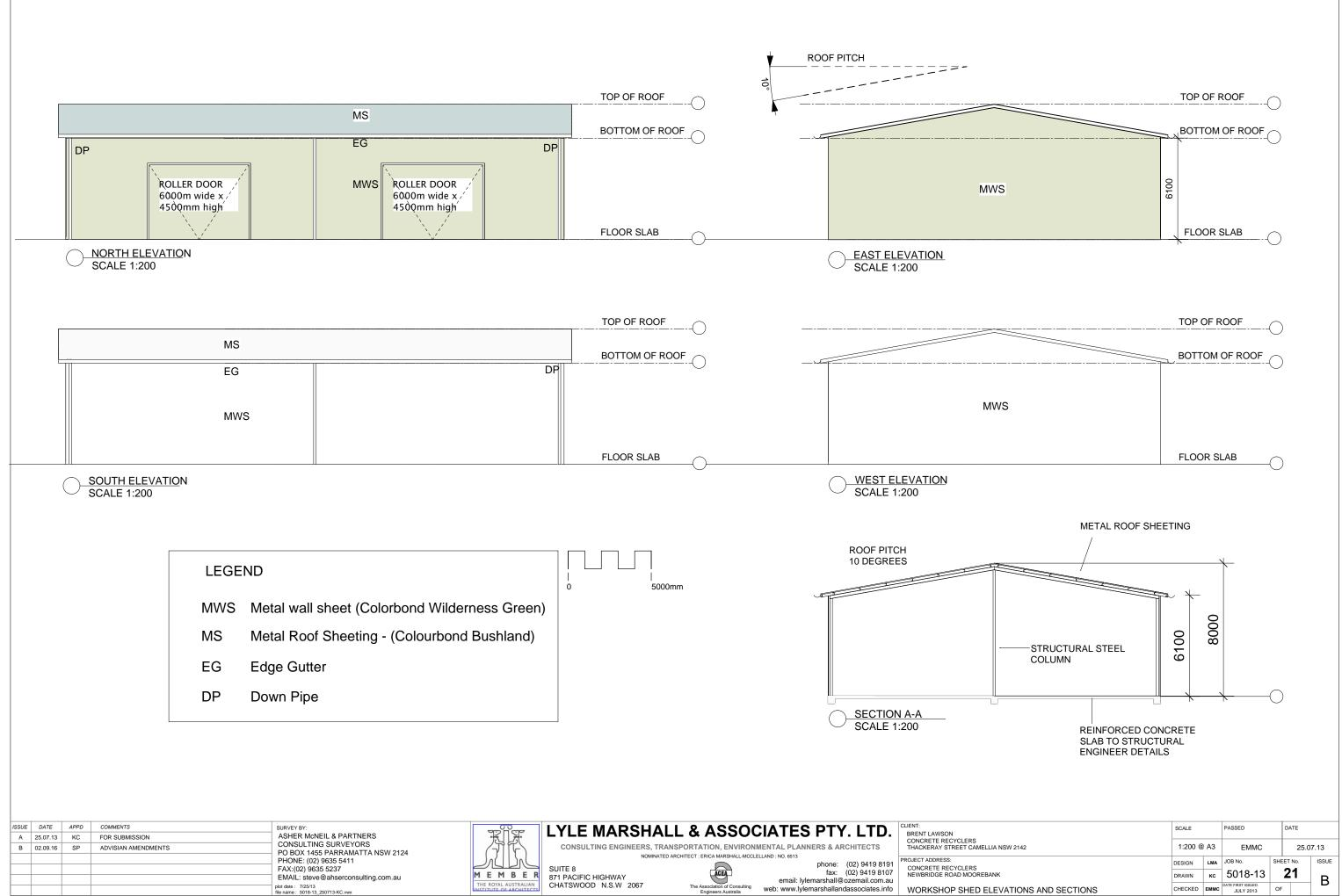
SCALE		PASSED		DATE	
1:100 @ A3		EMMC		25.07.13	
DESIGN	LMA	JOB No.			ISSUE
DRAWN	JK	5018-13	1	18	
CHECKED	ЕММС	DATE FIRST ISSUED. JULY 2013	OF		В
	1:100 @ DESIGN DRAWN	1:100 @ A3 DESIGN LMA DRAWN JK	1:100 @ A3 EMMC DESIGN LMA JOB No. DRAWN JK 5018-13 OUSCULD DITE FIRST ISSUED	1:100 @ АЗ ЕММС DESIGN LMA JOB No. SHEE DRAWN JK 5018-13 1	1:100 @ АЗ ЕММС 25.0 DESIGN LMA JOB No. SHEET No. DRAWN JK 5018-13 18

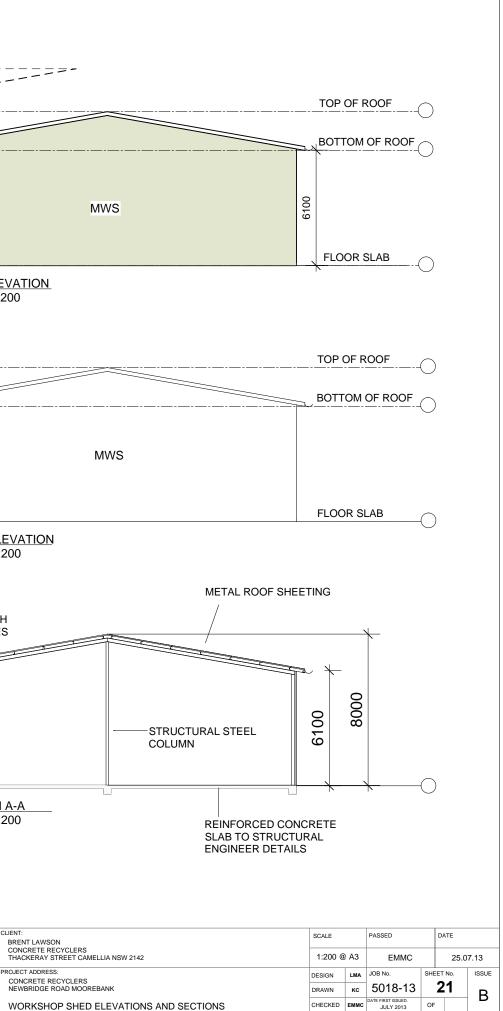


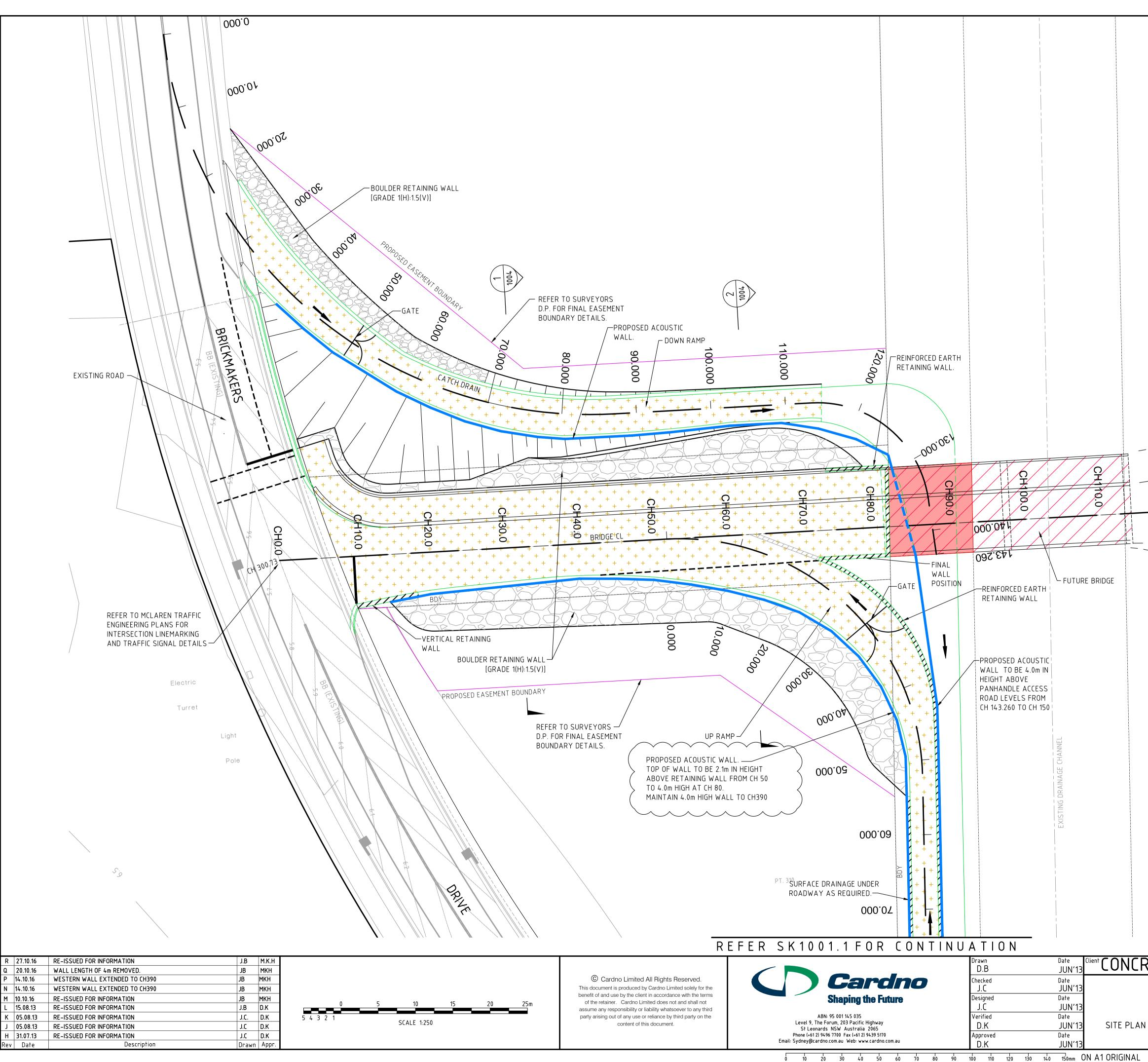
	SCALE		PASSED		DATE	
	1:200 @	2 A3	EMMC		25.07.13	
	DESIGN LMA		JOB No.		ET No.	ISSUE
	DRAWN	кс	5018-13		19	R
AND ELEVATIONS	CHECKED	ЕММС	DATE FIRST ISSUED. JULY 2013	OF		



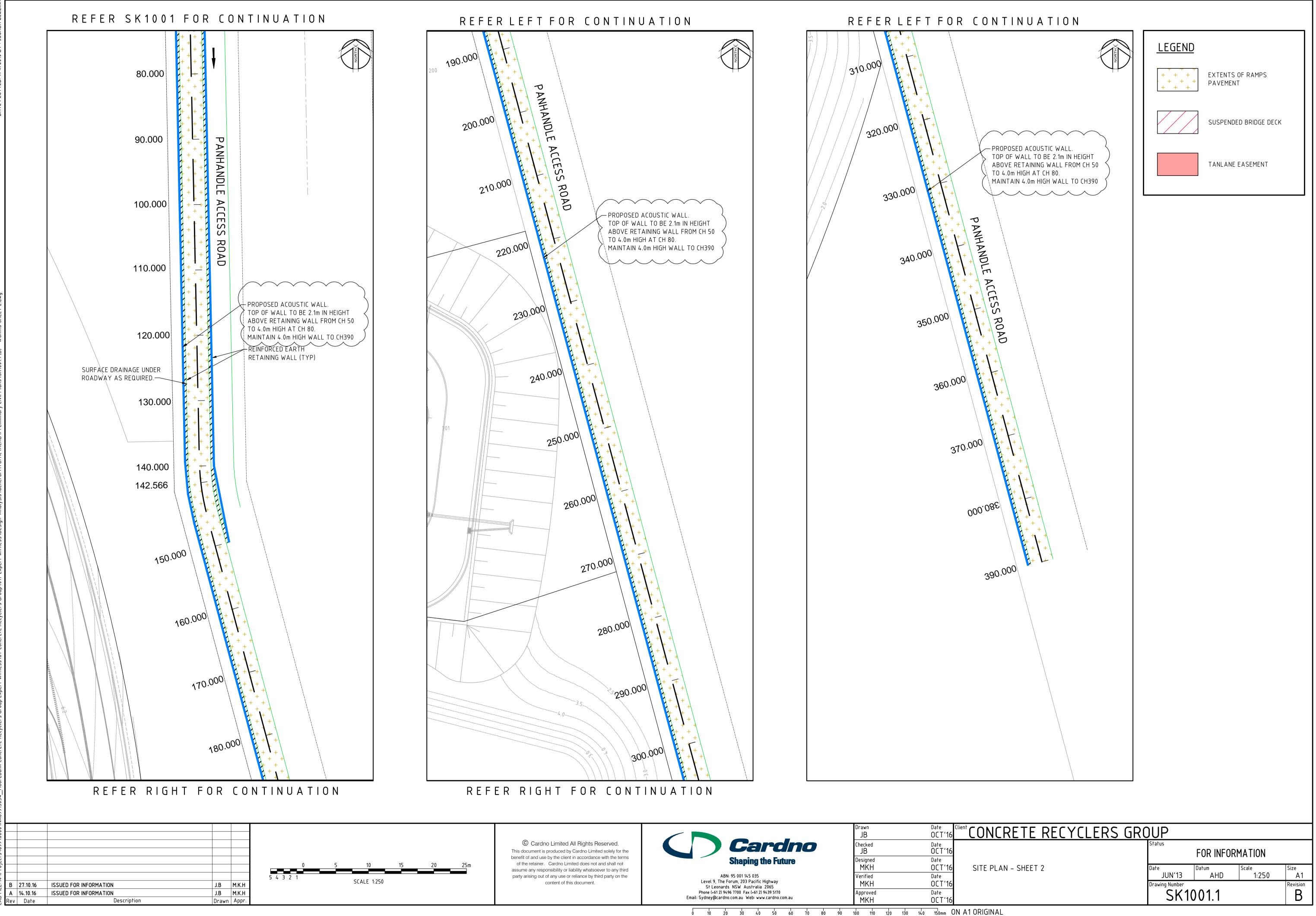
SCALE		PASSED		DATE	
1:200 @ A3		EMMC		25.07.13	
DESIGN	LMA			T No.	ISSUE
DRAWN	кс	5018-13		20	в
CHECKED	ЕММС	DATE FIRST ISSUED. JULY 2013	OF		

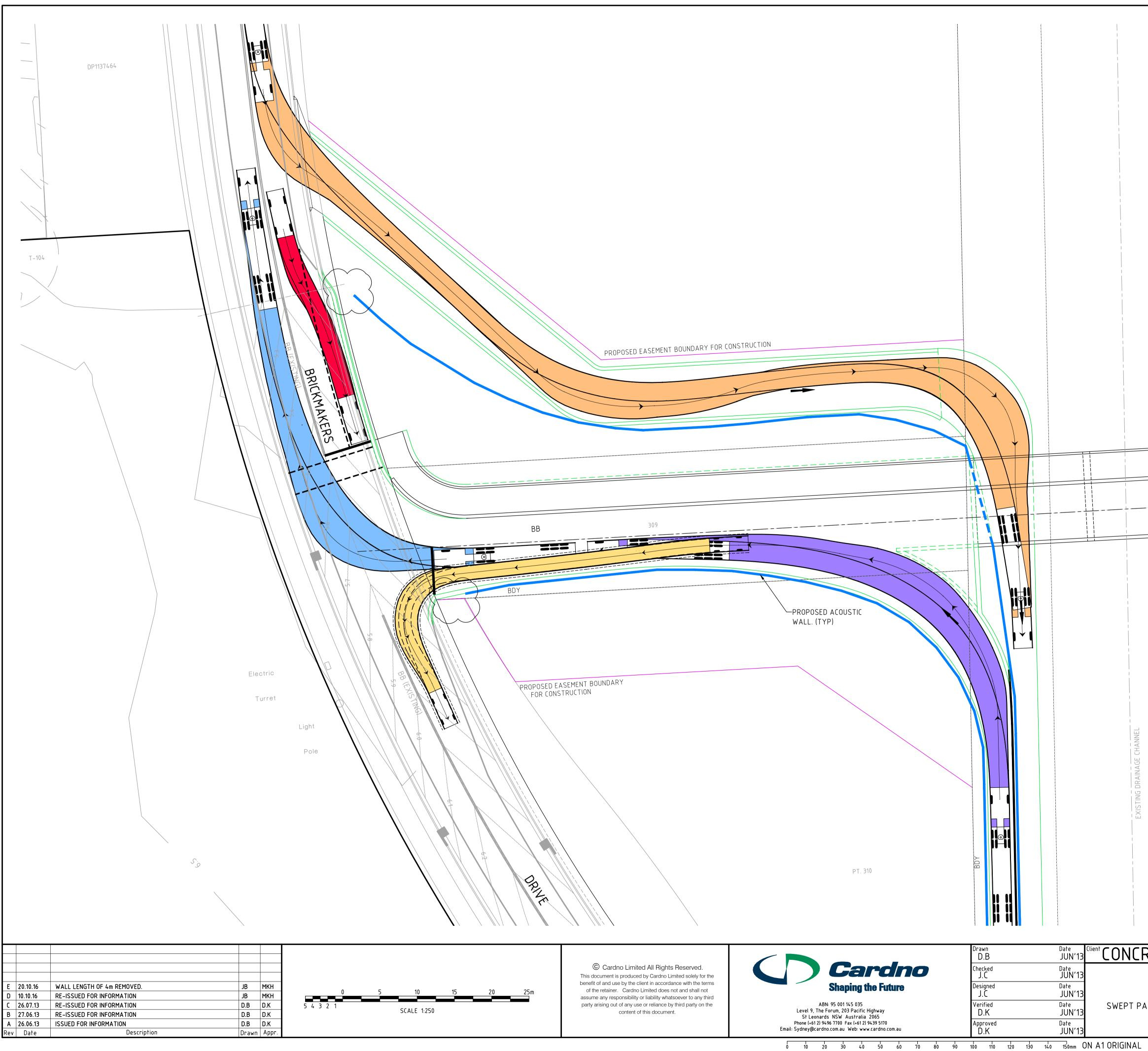






HLUON	
CH120.0	
LEGEND + + + + + + + + + + + + PAVEMENT	PS
SUSPENDED BRIDG	
RETE RECYCLERS GRO	
	FOR INFORMATION
	Date JUN'13 Datum AHD Scale 1:250 A1 Drawing Number Revision R





	HLHON
ΔΤΗς ΡΙ ΔΝ	DUP Status FOR INFORMATION Date JUN'13 Datum AHD Scale 1:250 1:250 A1 Prawing Number Revision SK1002 E

BRICKMAKERS DRIVE BOUNDARY PROPOSED GROUND PROFILE (TYP).	BRICKMAKERS DRIVE PROFILE 100ARI FLOOD LEVEL
DESIGN GRADELINE	EXISTING GROUND PROFILE
VERTICAL GEOMETRY	
B 2.295 B 2.295 B 2.295 B 2.295 B 2.295 B 2.295 B 2.295 B 2.295 B 2.050 B 2.05	DESIGN GRADELINE VERTICAL GEOMETRY
DATUM -5.0 DATUM -5.0 TOP OF ACOUSTIC 9199999999999999999999999999999999999	
DESIGN 12 852 983 986 986 986 986 986 986 986 986 986 986	DATUM -5.0 TOP OF ACOUSTIC TOP OF ACOUSTIC TOP OF ACOUSTIC
Line Ground 4	WALL WALL
EXISTING SURFACE	
CHAINAGE 0 10 10 10 10 10 10 10 10 10 1	FLOOD LEVEL ·: <th·:< th=""> ·: ·: ·:</th·:<>
LONGITUDINAL SECTION DOWN RAMP	EXISTING 5 <
INTERSECTION WITH EDGE OF BRIDGE 66 85 VERTICAL SCALE 1:100 IS 25 25 교	HAINAGE 0 0 0 0 0 0 0 0 0 0 0 0 0 0 0 0 0 0 0
LINE OF ACOUSTIC WALL	LONGITUDINAL SECTION BRIDGE ALIGNMENT HORIZONTAL SCALE 1:500 VERTICAL SCALE 1:100
100ARI FLOOD LEVEL PROPOSED GROUND PROFILE (TYP). EXISTING GROUND PROFILE (TYP).	
EXISTING GROUND PROFILE	
DESIGN GRADELINE 2.876% -1.000% VERTICAL GEOMETRY 30.00m V.C. 30.00m V.C.	
VERTICAL GEOMETRY 30.00m V.C.	
DATUM -5.0 TOP OF ACOUSTIC	
WALL 8:48 8:48 8:48 8:48 8:48 8:48 9:24 <th< th=""><th></th></th<>	
Image: Normal state sta	
FLOOD LEVEL 53	
CHAIN B 0 1.75 0 1.75 10 1.75 20 1.75 30 1.75 30 1.75 30 1.75 30 1.75 30 1.75 30 1.75 30 1.75 30 1.75 30 1.75 30 1.75 31 1.75 30 1.75 31 1.75 31 1.75 31 1.75 31 1.75 31 1.75 31 1.75 31 1.75 31 1.75 31 1.75 31 1.75 32 1.75 31 1.75 32 1.75 31 1.75 32 1.75 33 1.75 30 1.75 100 1.75 110 1.75 120 1.75 140 1.75 140 1.75 140 1.75 140 1.75 141 <t< th=""><th></th></t<>	
LONGITUDINAL SECTION UP RAMP	
HORIZONTAL SCALE 1:500 VERTICAL SCALE 1:100	Drawn D.B Date JUN'13 Client CONCRETE RECYCLERS GROUP
Image: state with the state with th	Carcino Shaping the Future Date I UN'13 Date Date Scale Scale

B 16.07.13

Rev Date

D 31.07.13 ISSUED FOR INFORMATION

A 28.06.13 ISSUED FOR INFORMATION

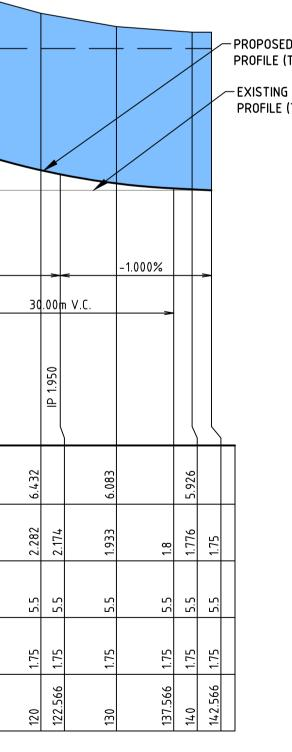
30.07.13 ISSUED FOR INFORMATION

ISSUED FOR INFORMATION

Description

J.C. D.K J.C. J.C. J.C. J.C. D.B D.K Drawn Appr.

SCALE 1:100

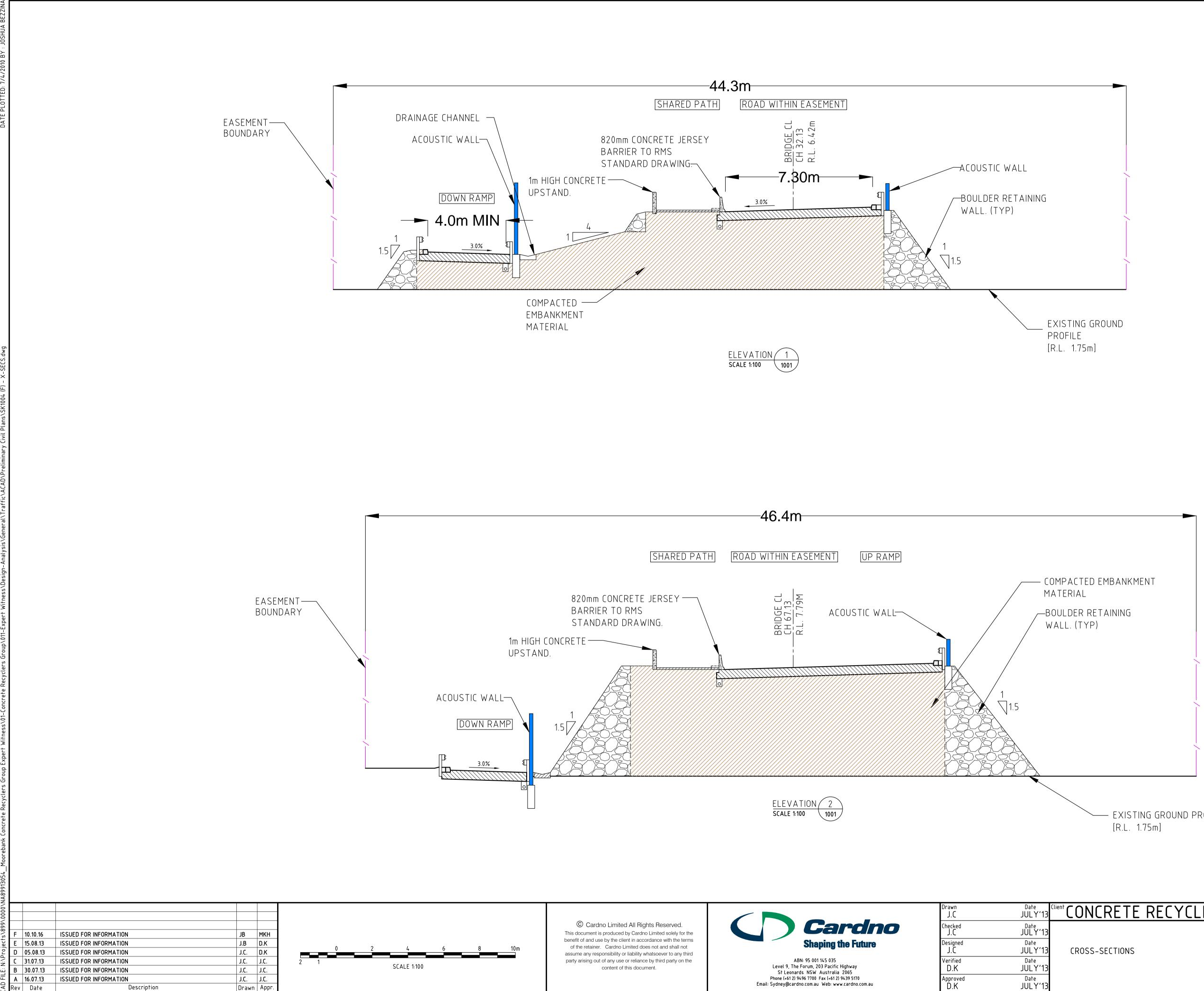


^{Date} JUN'13 **Shaping the Future** Designed J.C ABN: 95 001 145 035 Level 9, The Forum, 203 Pacific Highway St Leonards NSW Australia 2065 Phone (+61 2) 9496 7700 Fax (+61 2) 9439 5170 Email: Sydney@cardno.com.au Web: www.cardno.com.au Verified D.K ^{Date} JUN'13 LONGITUDIN ^{Date} JUN'13 Approved D.K

benefit of and use by the client in accordance with the terms of the retainer. Cardno Limited does not and shall not assume any responsibility or liability whatsoever to any third party arising out of any use or reliance by third party on the content of this document.

10 m

RETE RECYCLERS GROUP						
	Status FOR INFORMATION					
	Date JUN'13	Datum AHD	^{Scale} AS SHOWN	Size A1		
	Drawing Number SK1003					



Rev Date

Description

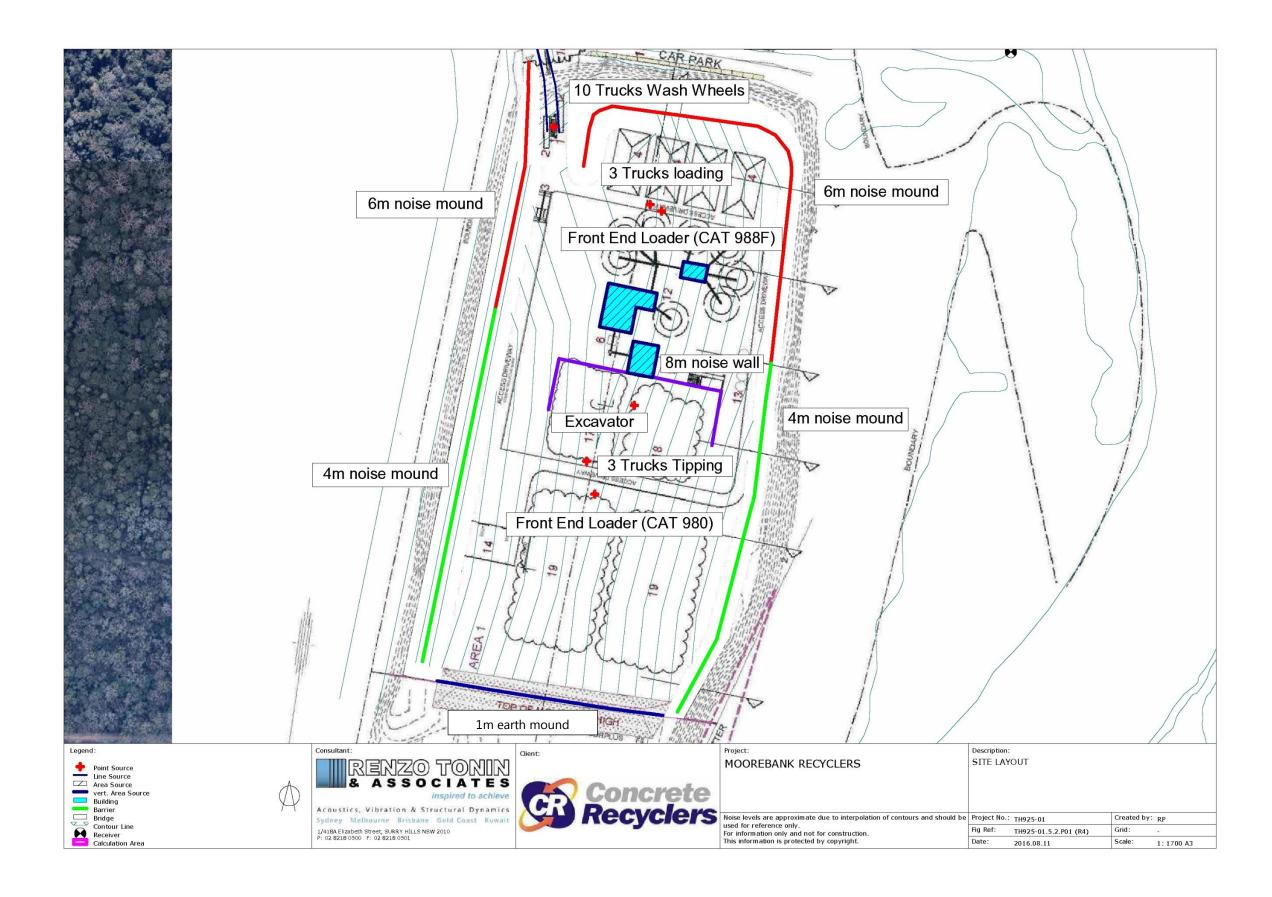
Drawn Appr.

Email: Sydney@cardno.com.au Web: www.cardno.com.au

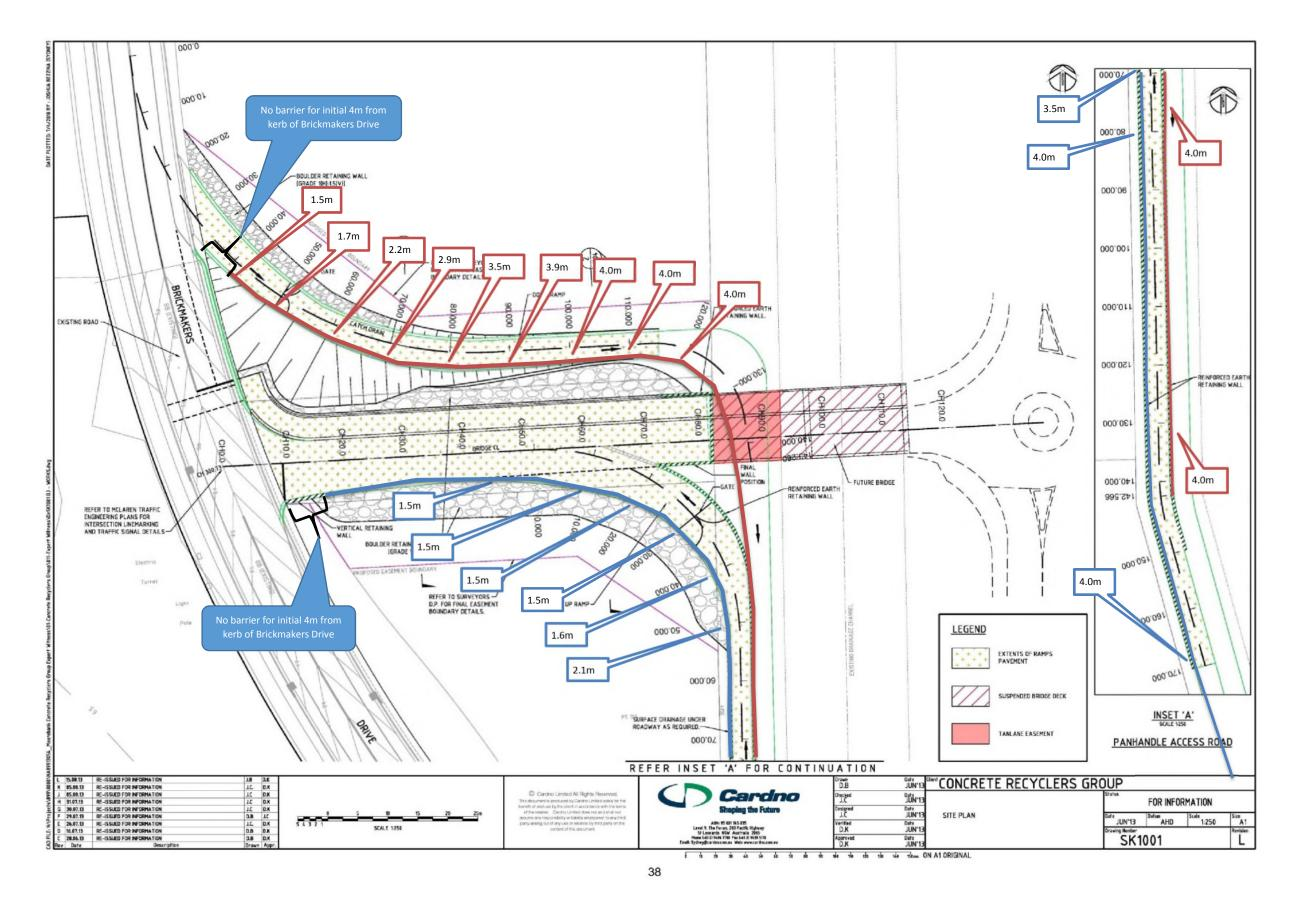
RETE RECYCLERS GRO	OUP					
	Status FOR INFORMATION					
CTIONS	Date JULY'13	Datum AHD	Scale 1:100	Size A1		
	Drawing Number SK1(Revision				
	-					

- EXISTING GROUND PROFILE

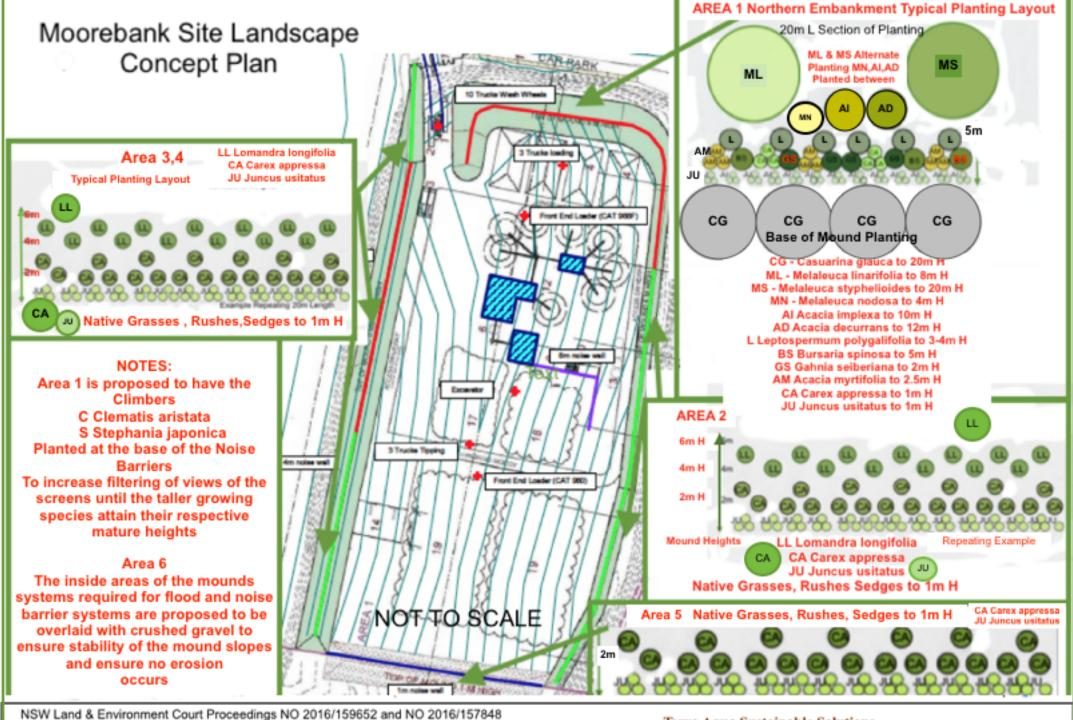
Figure 5 Site noise model configuration



17 AUGUST 2016

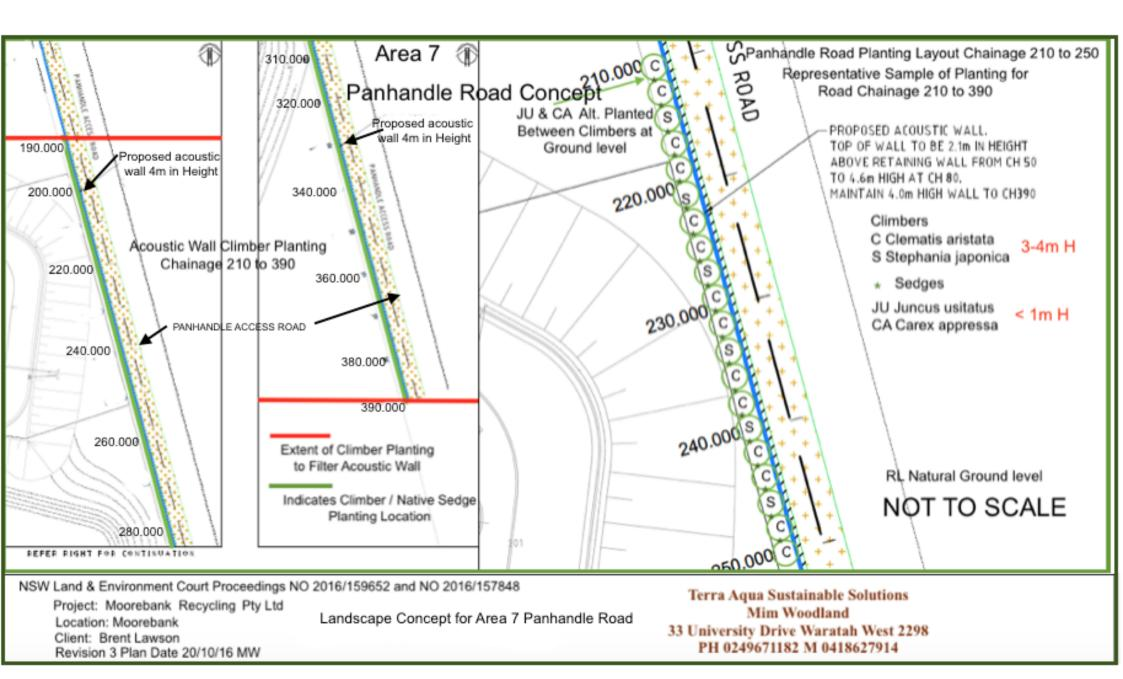


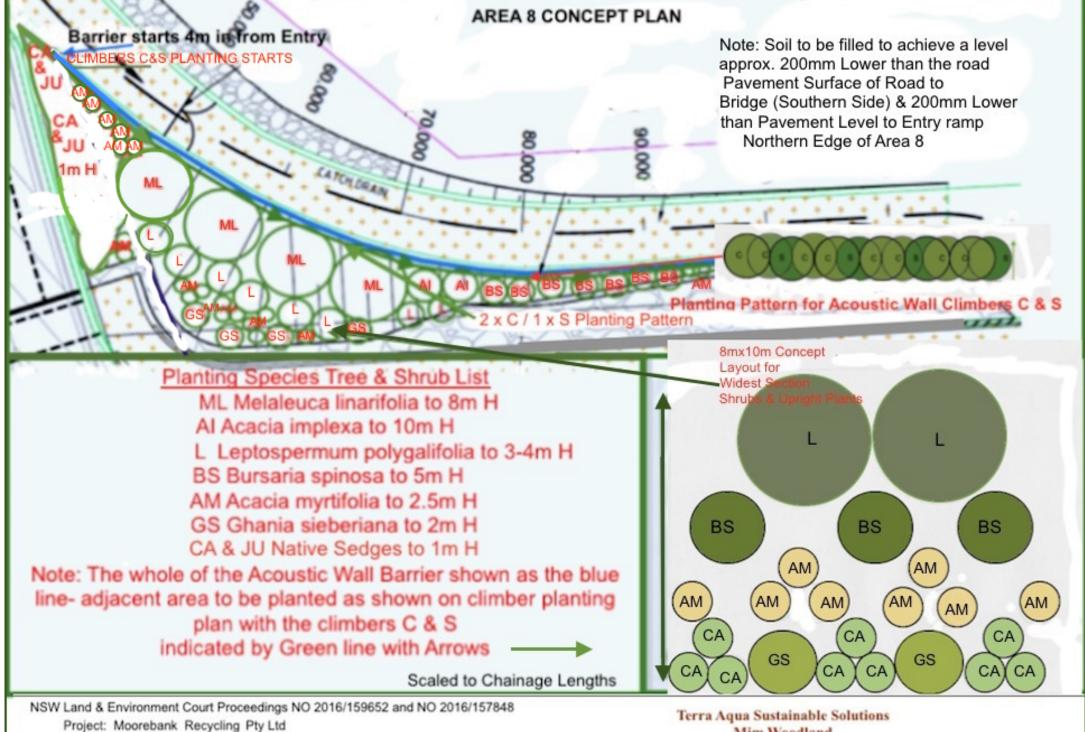




Project: Moorebank Recycling Pty Ltd Location: Moorebank Client: Brent Lawson

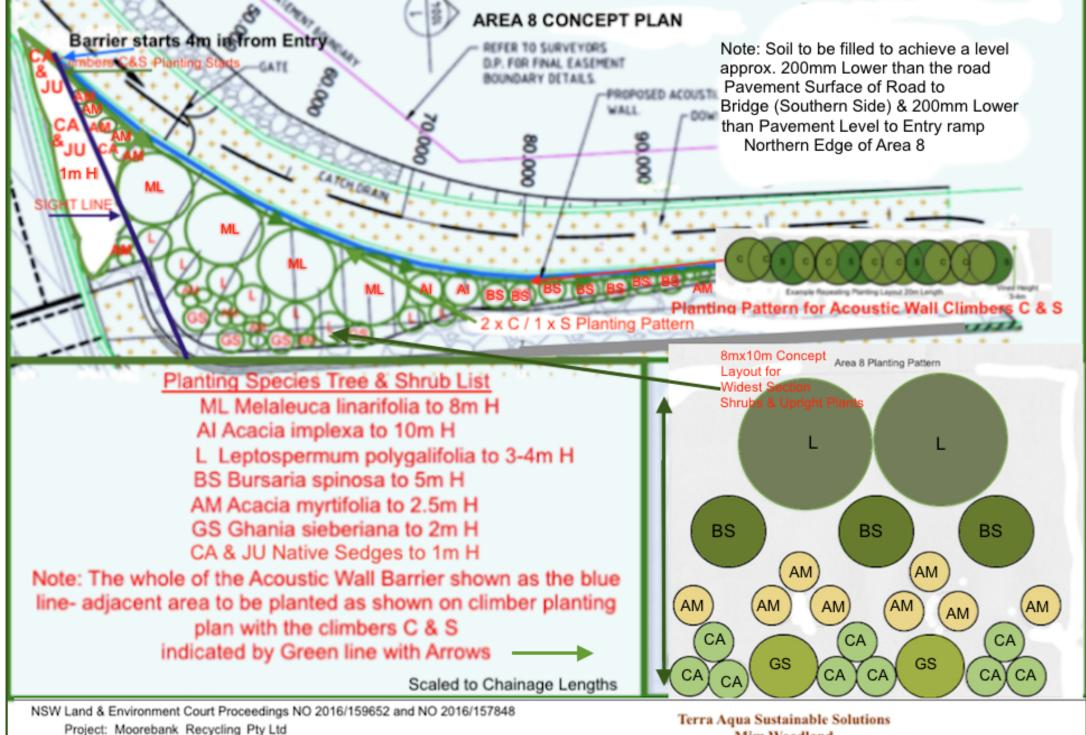
Landscape Concept Plan for Moorebank Site Revision 5 Dated 26.10.16





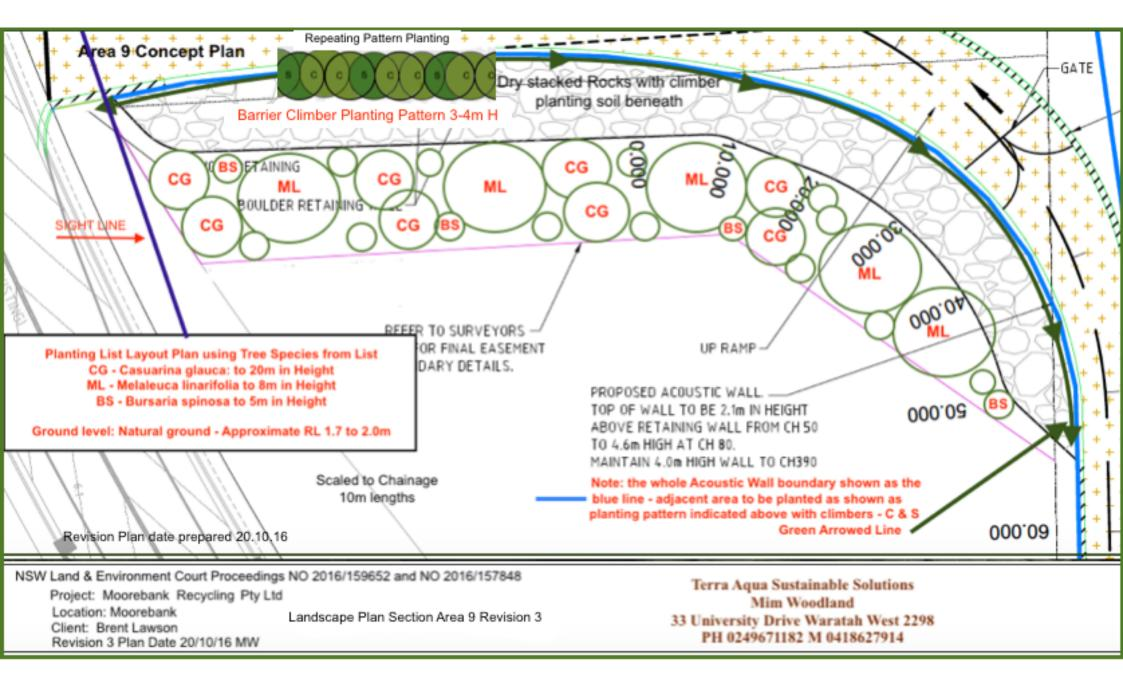
Location: Moorebank Client: Brent Lawson Revision 3 Plan Date 20/10/16 MW

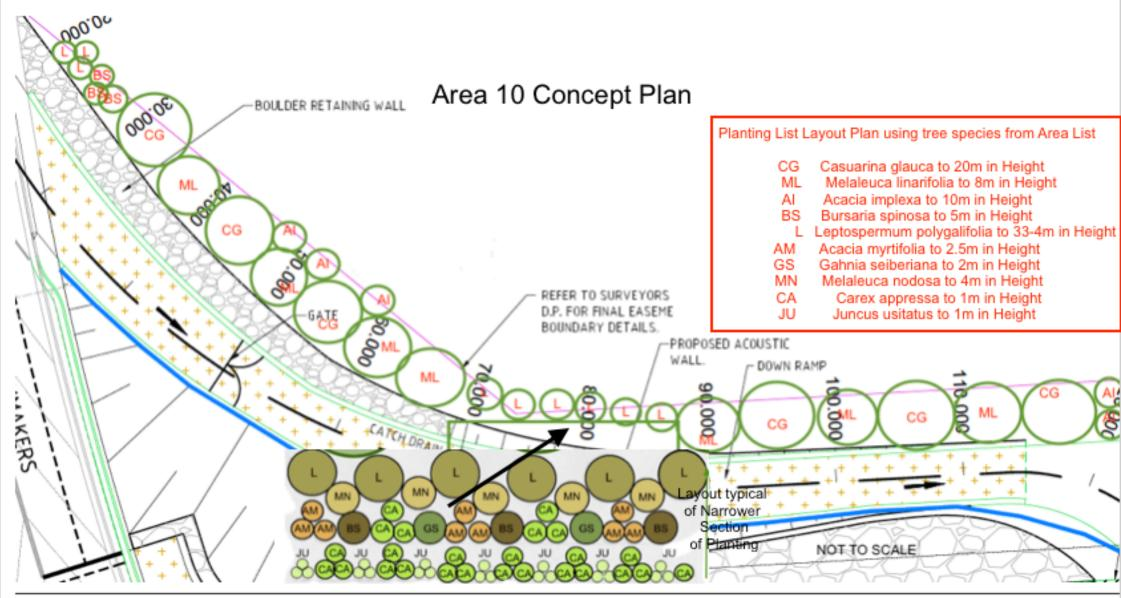
Landscape Plan Section Area 8 Revision 3 4m Section Barrier Removed Entry



Project: Moorebank Recycling Pty Location: Moorebank Client: Brent Lawson Revision 3 Plan Date 20/10/16 MW

Landscape Plan Section Area 8 Revision 3 4m Section Barrier Removed Entry





NSW Land & Environment Court Proceedings NO 2016/159652 and NO 2016/157848

Project: Moorebank Recycling Pty Ltd Location: Moorebank Client: Brent Lawson Revision 3 Plan Date 20/10/16 MW

Landscape Concept Area 10 Revision 4 Plan Date 26/10/16

Materials Recycling Facility, Moorebank

Addendum to Expert Report: Sewage Management, Flooding and Stormwater

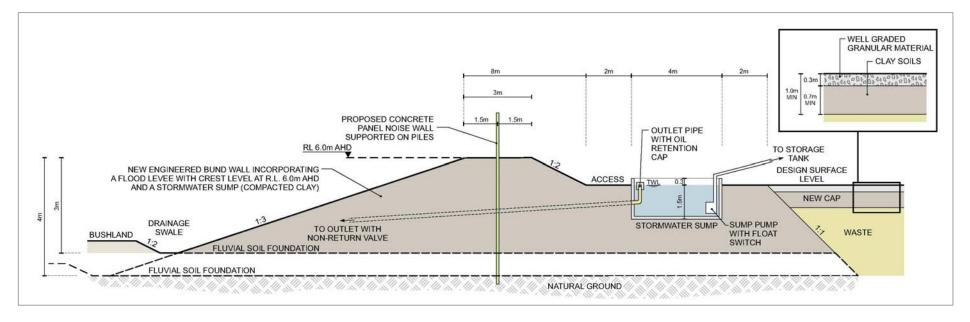


Figure A2: Indicative Arrangement for the Southern Stormwater Sump and Flood Levee Adjacent to the Eastern Leachate Bund