

## BNM&H ARCHITECTS + \*architectus\*\*

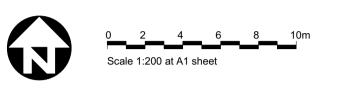
BNM&H Architects and Architectus Group Pty Ltd is the owner of the copyright subsisting in these drawings, plans, designs and specifications. They must not be used, reproduced or copied, in whole or in part, nor may the information, ideas and concepts therein contained (which are confidential to Architectus Group Pty Ltd) be disclosed to any person without the prior written consent of that company.

Do not scale drawings. Verify all dimensions on site



date







T (61 2) 9955 2300 F (61 2) 9955 5574 enquiries@capitalinsight.com.au www.capitalinsight.com.au

structural engineer



T (61 2) 9409 3300 F (61 2) 9929 6667 ABN 94 074 717 892

LEVEL 6, 1 JAMES PLACE

**WOOD & GRIEVE ENGINEERS** 

207 PACIFIC HIGHWAY ST LEONARDS NSW 2065 T (61 2) 8484 7000 sydney@wge.com.au www.wge.com.au

LEVEL 6, BUILDING B,



LEVEL 7, 80 WILLIAM STREET T (61 2) 9361 4144

F (61 2) 9332 3458 sydney@groupgsa.com



Budden Nangle Michael & Hudson Architects 17/130 Pacific Highway Greenwich NSW 2065 **T (61 2) 9906 5599** F (61 2) 9906 8220

project

drawing

scale

drawn

project no.

Architectus Sydney
Level 18 MLC Centre
19 Martin Place
Sydney NSW 2000
T (61 2) 8252 8400 F (61 2) 8252 8600

sydney@architectus.com.au ABN 90 131 245 684

Macquarie University Arts Precinct Project

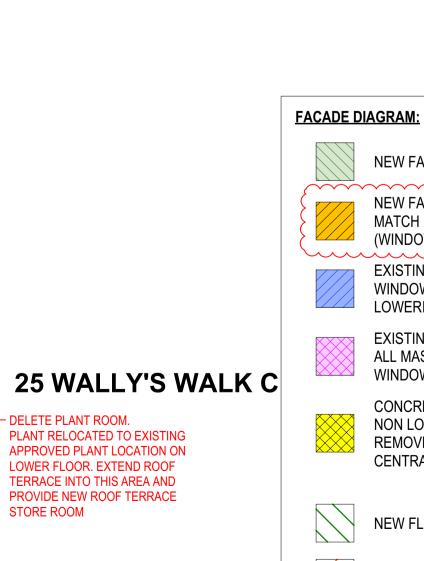
FACADE DIAGRAM LEVEL 6 - 25 WW B LEVEL 4 - 25 WW C

1:200 @ A1

SSDA-56 checked

07/08/2018 09:00

25 WALLY'S WALK B - LEVEL 6



**NEW FACADE** NEW FACADE / FACE BRICK TO MATCH EXISTING (WINDOWS AS SHOWN) **EXISTING FACADE RETAINED -**WINDOW OPENINGS ENLARGED BY LOWERING MASONRY SILL **EXISTING FACADE RETAINED -**ALL MASONRY RETAINED AND WINDOWS REPLACED ONLY CONCRETE FRAME RETAINED -NON LOAD BEARING WALLS TO BE REMOVED TO OPEN AND CONNECT CENTRAL COURTYARD TO WALLY'S WALK NEW FLOOR ELEMENTS EXISTING FLOOR PLATE RETAINED

**EXISTING FLOOR PLATE RETAINED -NEW PAVING OVER** 

PLANT RELOCATED TO EXISTING APPROVED PLANT LOCATION ON LOWER FLOOR. EXTEND ROOF TERRACE INTO THIS AREA AND PROVIDE NEW ROOF TERRACE STORE ROOM

DELETE PLANT ROOM. —

RELOCATE COOLING TOWERS AND PUMPS TO ——— MODIFY CURRENTLY APPROVED ROOF —— TERRACE DESIGN TO IMPROVE FUNCTIONALITY 25WWA EASTERN WING ROOF.

FACULTY OFFICES AND STAFF WORK SPACES

— RELOCATE PLANT TO ROOF LEVEL.

RE-USE AREA AS MARKED.

NEW WINDOWS AS SHOWN.

MODIFY CURRENTLY APPROVED ROOF—— TERRACE DESIGN TO IMPROVE FUNCTIONALITY AREA TO BE REUSED AS EXPANDED ROOF TERRACE.

RELOCATE COMMS RISER.

EXTEND GLAZED FACADE AND COLLABORATIVE SPACE.

RELOCATE PLANT TO ROOF LEVEL. ——

RE-USE AREA AS MARKED. NEW WINDOWS AS SHOWN.

FACULTY OFFICES AND STAFF WORK SPACES

STORE ROOM