

PROPOSED PORT KEMBLA TERMINAL AND PIPELINE CORRIDOR

FORESHORE ROAD, PORT KEMBLA

SITE DRAWINGS

0112 210	***************************************
DRG. No.	DRAWING TITLE
20399-DA-P01	PROPOSED PIPELINE ROUTE & KEY PLAN
20399-DA-P02	PROPOSED SITE OPERATIONS
20399-DA-P03	PROPOSED PIPELINE ROUTE SHEET 1
20399-DA-P04	PROPOSED PIPELINE ROUTE SHEET 2
20399-DA-P05	PROPOSED PIPELINE ROUTE SHEET 3
20399-DA-A01	PROPOSED SITE LAYOUT
20399-DA-A02	TRUCK MOVEMENT SWEPT PATHS 25m B-DOUBLE
20399-DA-A03	TRUCK MOVEMENT SWEPT PATHS 30m A-DOUBLE
20399-DA-A04	PROPOSED TANK FARM LAYOUT
20399-DA-A05	PROPOSED TANK FARM ELEVATIONS
20399-DA-A06	TRUCK MOVEMENT SWEPT PATHS 19m NITROGEN TANKER
20399-DA-A07	TRUCK MOVEMENT SWEPT PATHS 12.5m FIRE SERVICE VEHICLE
20399-DA-A08	DEMOLITION PLAN
20399-DA-F01	PROPOSED SITE LOCATION FIRE SERVICES
20399-DA-F02	PROPOSED FIRE SERVICES AND MANIFEST LAYOUT
20399-DA-F03	PROPOSED BERTH FIRE PROTECTION SYSTEM
20399-DA-Y01	SITE SIGNAGE DRAWING

BUILDING DRAWINGS

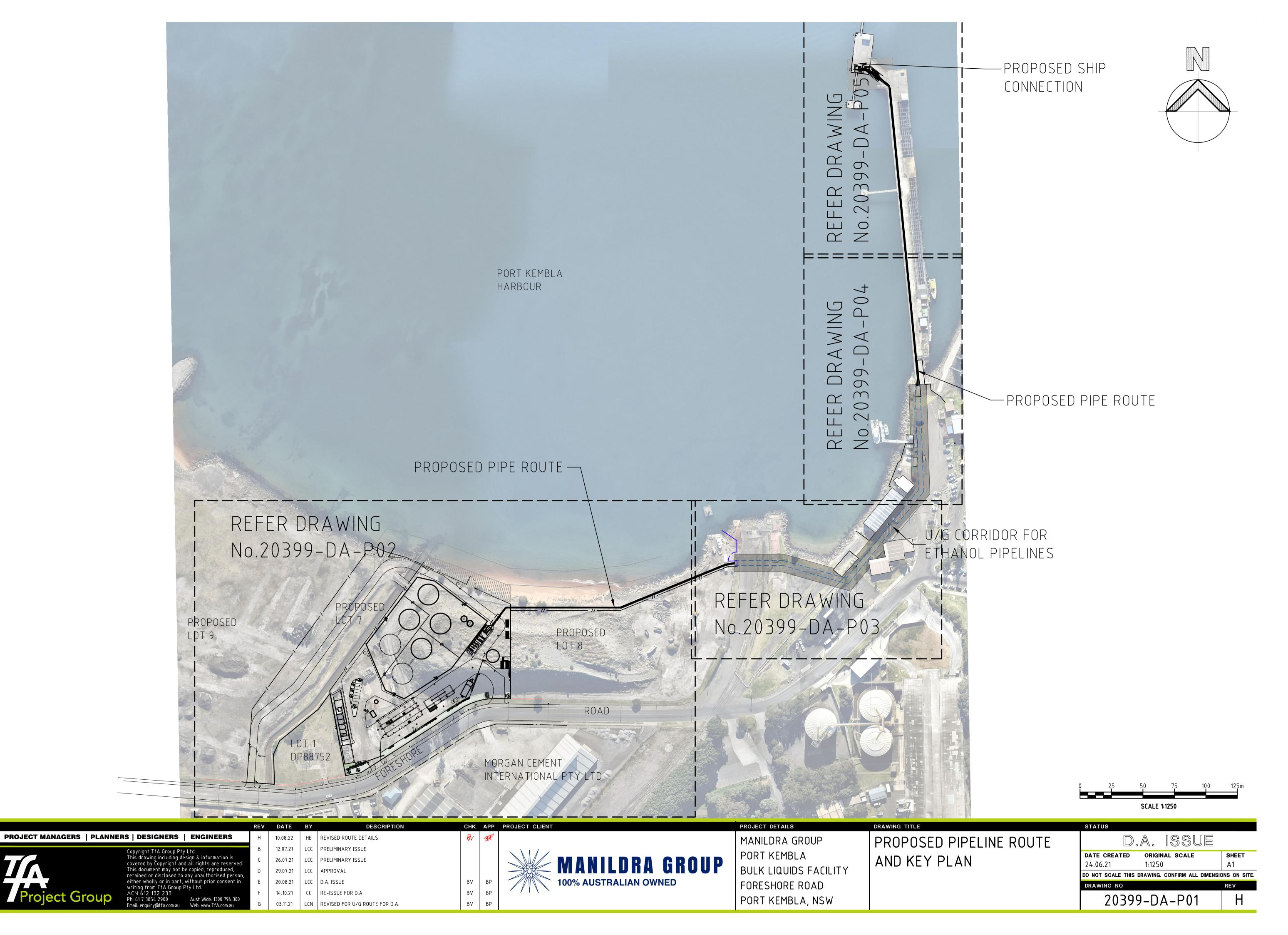
DRG. No.	DRAWING TITLE
20399-DA-B01	SITE OFFICE & WORKSHOP FLOOR PLAN
20399-DA-B02	SITE OFFICE & WORKSHOP ELEVATIONS
20399-DA-B11	LOAD IN/OUT GANTRY FLOOR PLAN
20399-DA-B12	LOAD IN/OUT GANTRY ROOF PLAN
20399-DA-B13	LOAD IN/OUT GANTRY ELEVATIONS
20399-DA-B21	DRIVERS HUT PLAN & ELEVATIONS
20399-DA-B31	WASH BUND CANOPY PLANS
20399-DA-B32	WASH BUND CANOPY ELEVATIONS
20399-DA-B41	PUMP & PIG STATION PLANS
20399-DA-B42	PUMP & PIG STATION ELEVATIONS

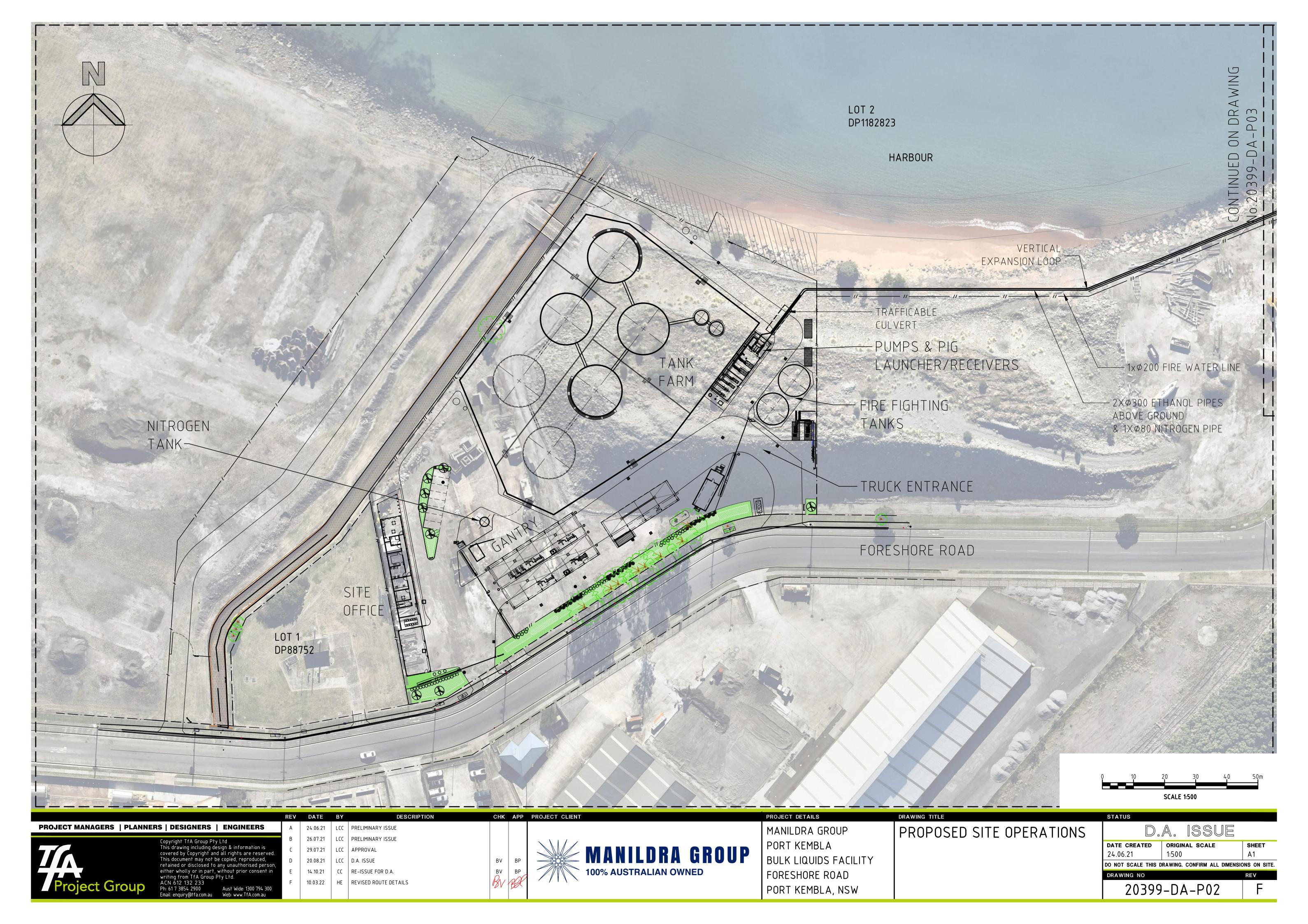
DETAIL DRAWINGS


DRG. No.	DRAWING TITLE
20399-DA-C01	CONCEPTUAL STOMWATER MANAGEMENT PLAN
20399-DA-C90	SECURITY FENCING DETAILS
20399-DA-L01	PROPOSED LANDSCAPING PLAN

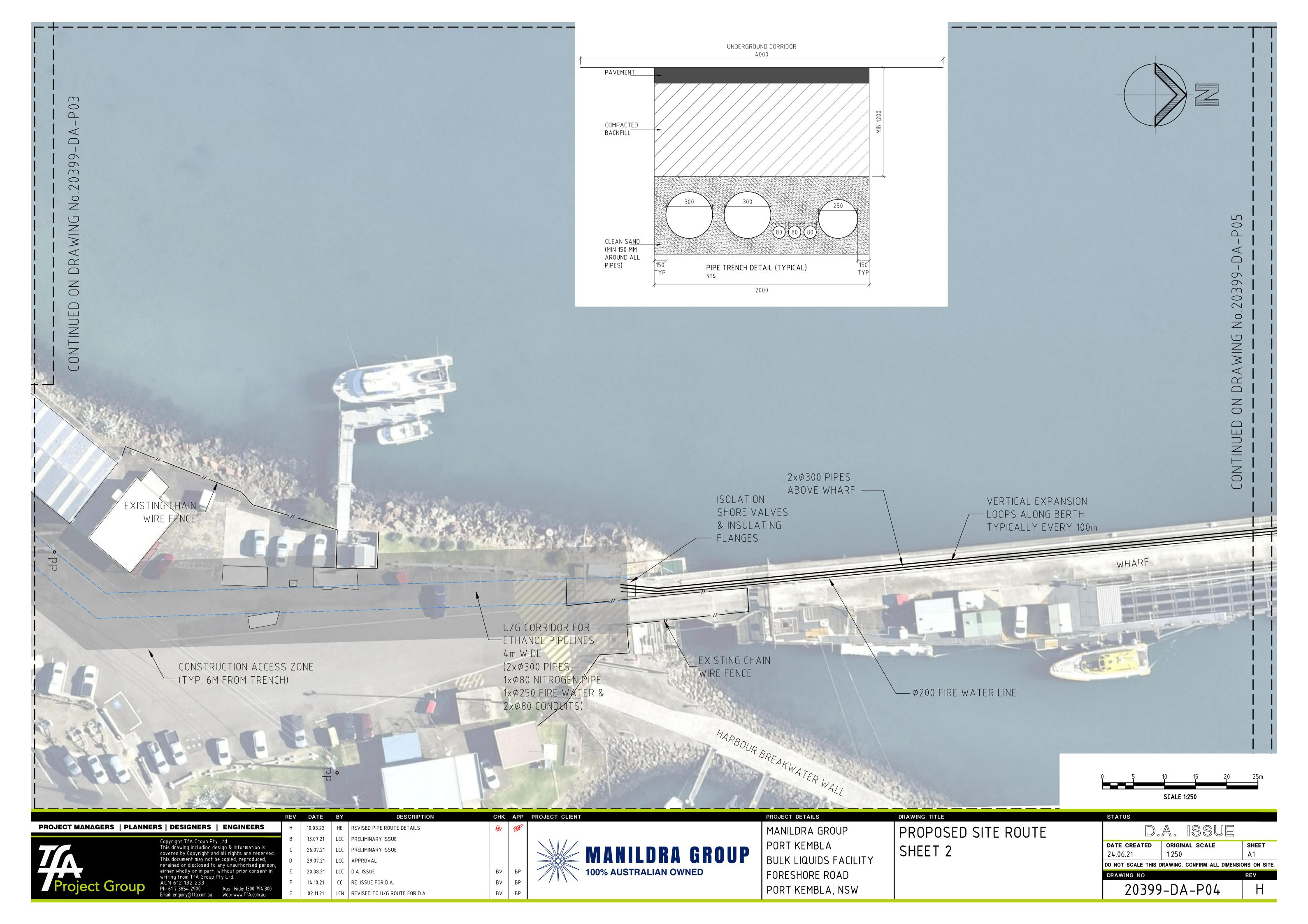
HAZARDOUS AREA DRAWINGS


DRG. No.	DRAWING TITLE
20399-DA-Z01	SITE HAZARDOUS AREAS
20399-DA-Z02	GANTRY HAZARDOUS AREAS
20399-DA-Z03	WHARF HAZARDOUS AREAS







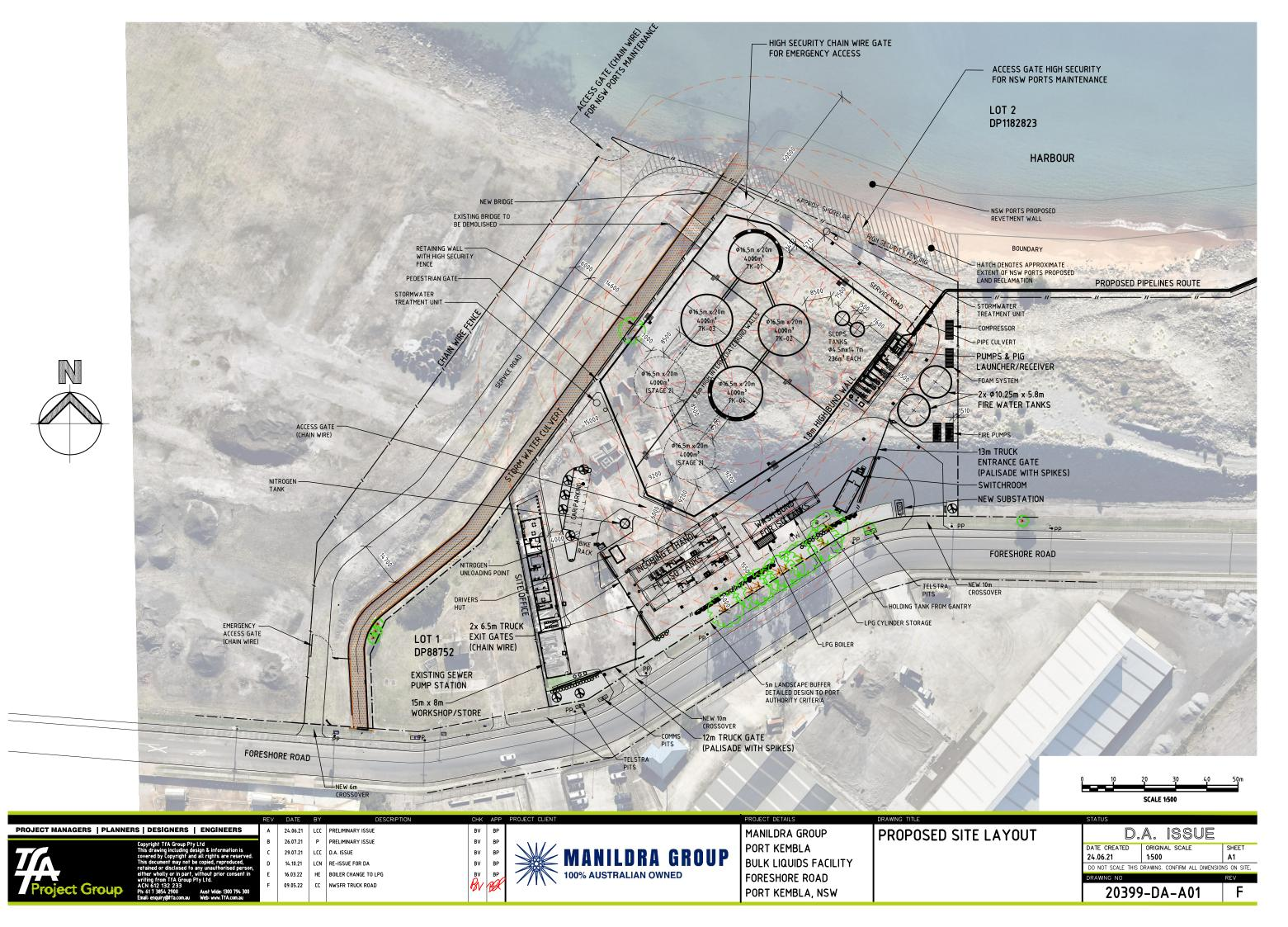


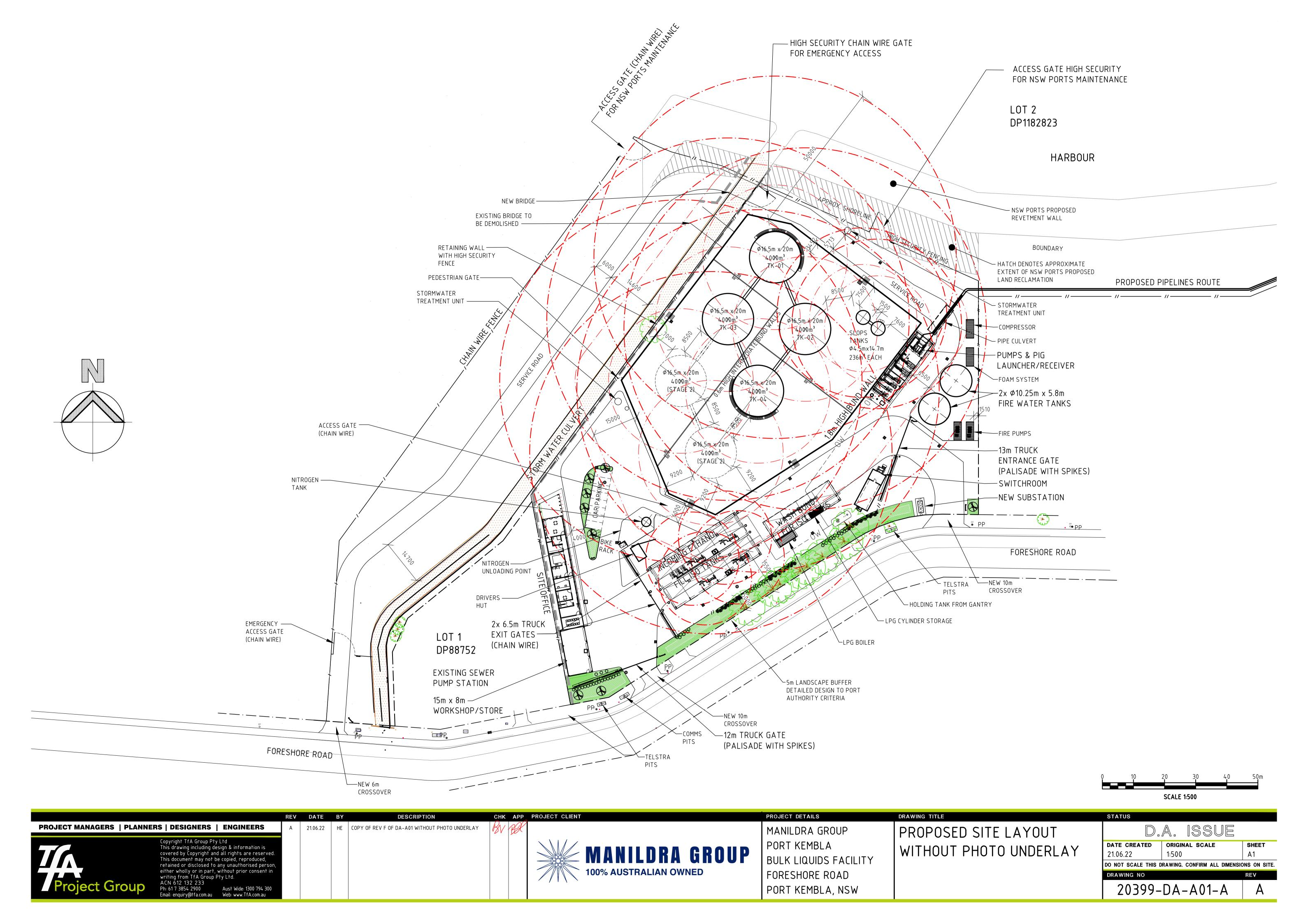


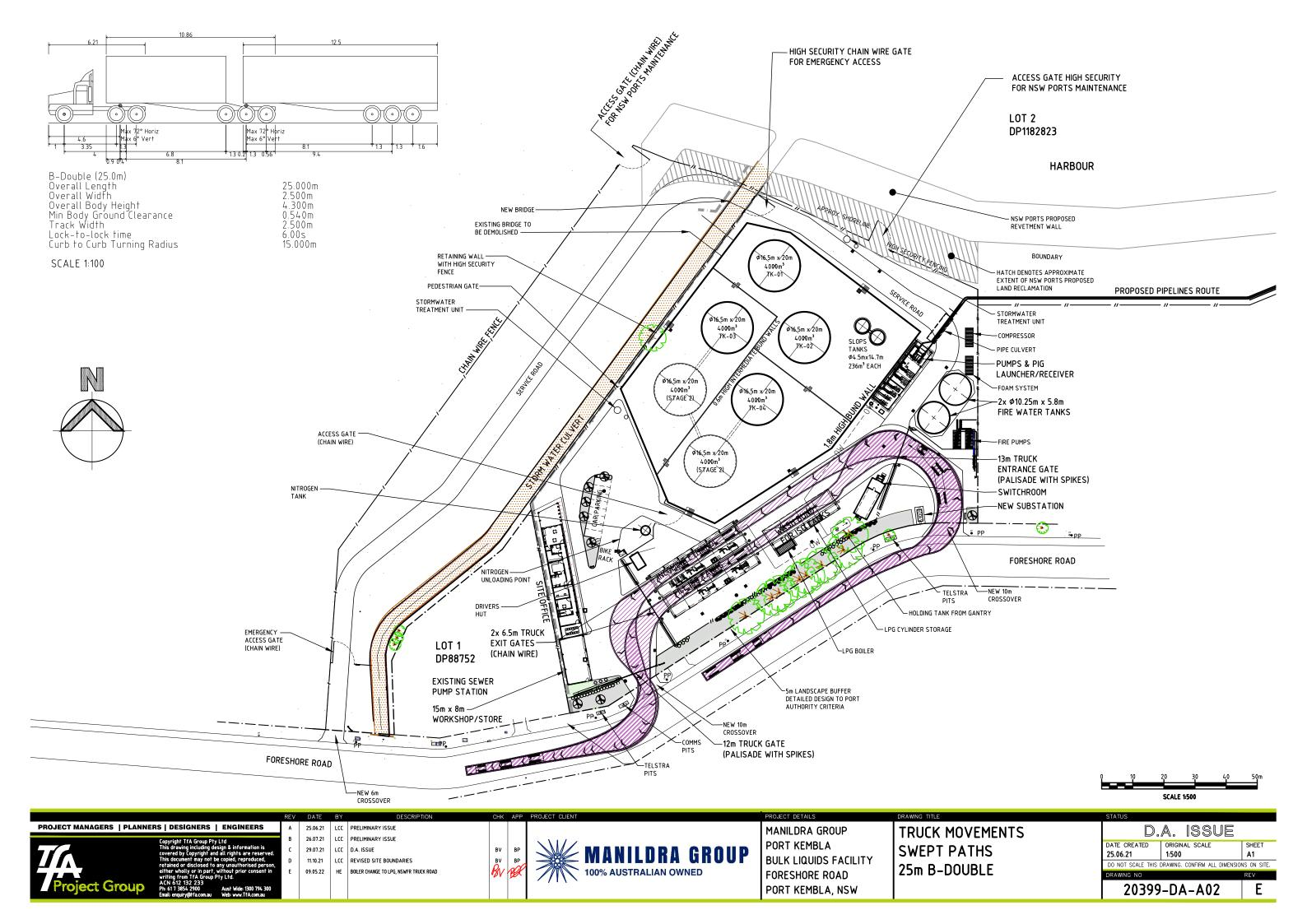
Copyright TfA Group Pty Ltd
This drawing including design & information is
covered by Copyright and all rights are reserved.
This document may not be copied, reproduced,
retained or disclosed to any unauthorised person,
either wholly or in part, without prior consent in
writing from TfA Group Pty Ltd.
ACN 612 132 233
Ph: 61 7 3854 2900
Email: enquiry@tfa.com.au

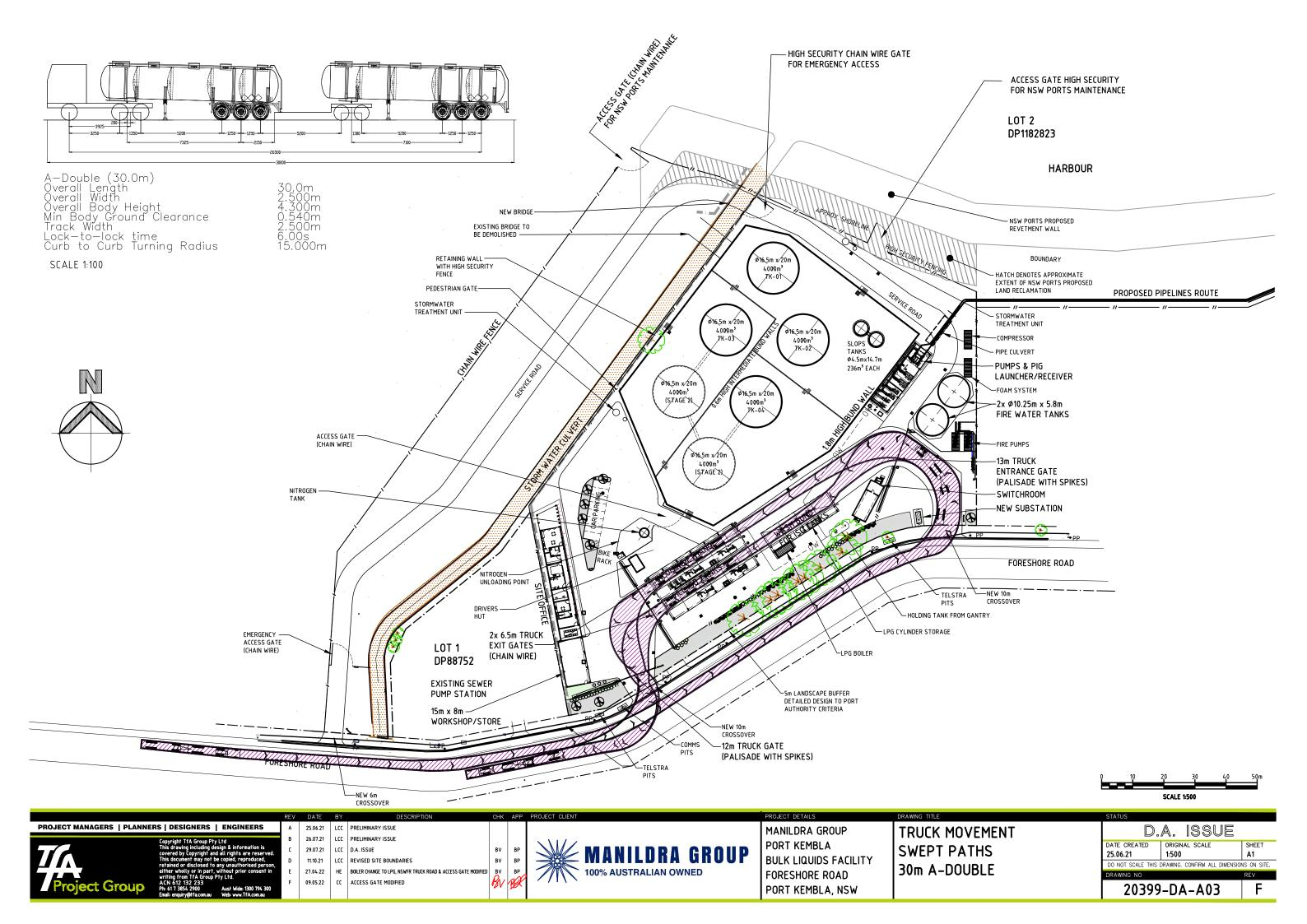
ACN 612 1300 794 300
Email: enquiry@tfa.com.au **100% AUSTRALIAN OWNED** 20.08.21 LCC D.A. ISSUE ΒV FORESHORE ROAD BV 14.10.21 CC RE-ISSUE FOR D.A. PORT KEMBLA, NSW 10.03.22 HE REVISED ROUTE DETAILS

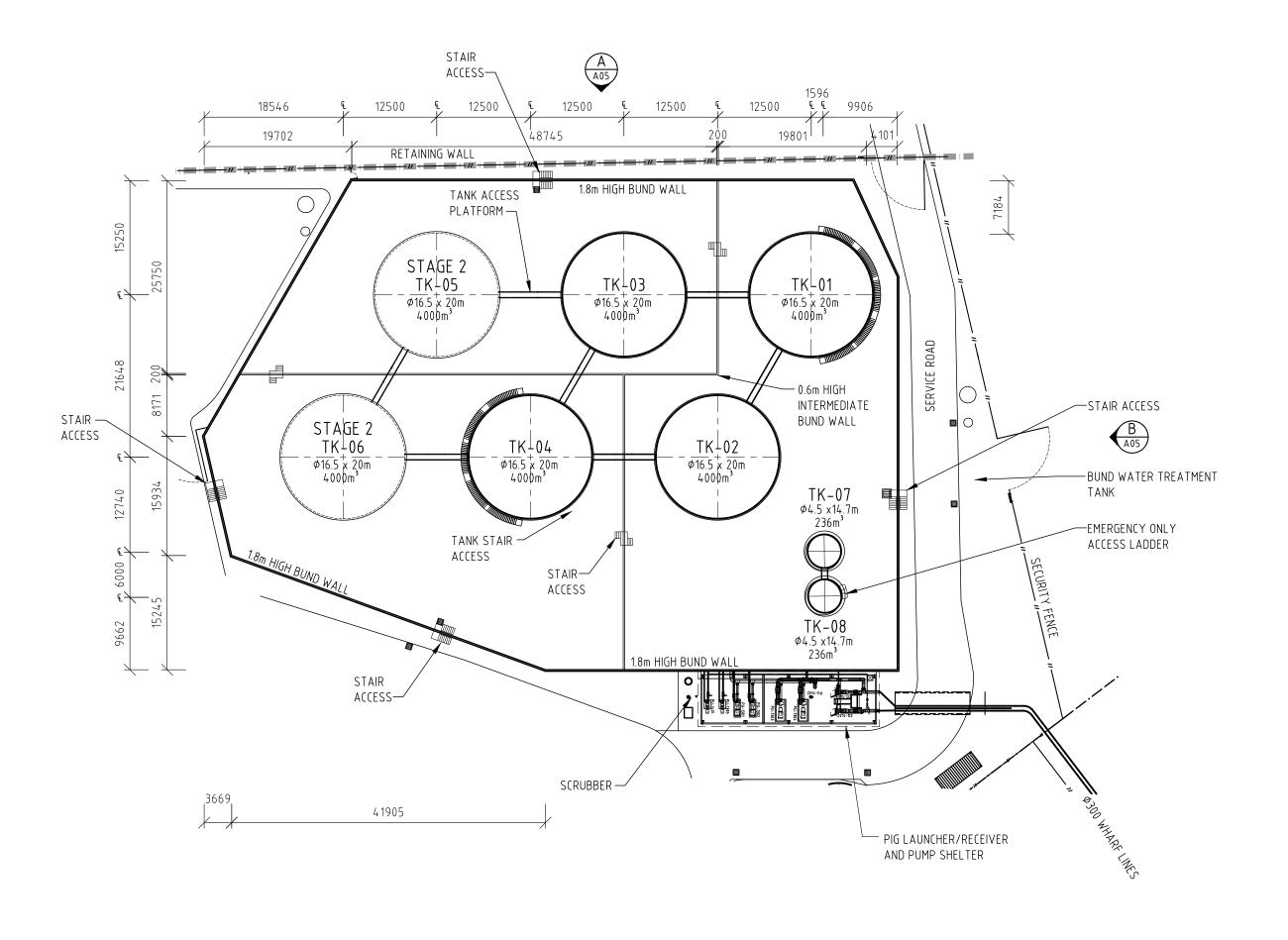
20399-DA-P05 G

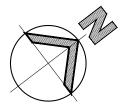




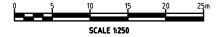




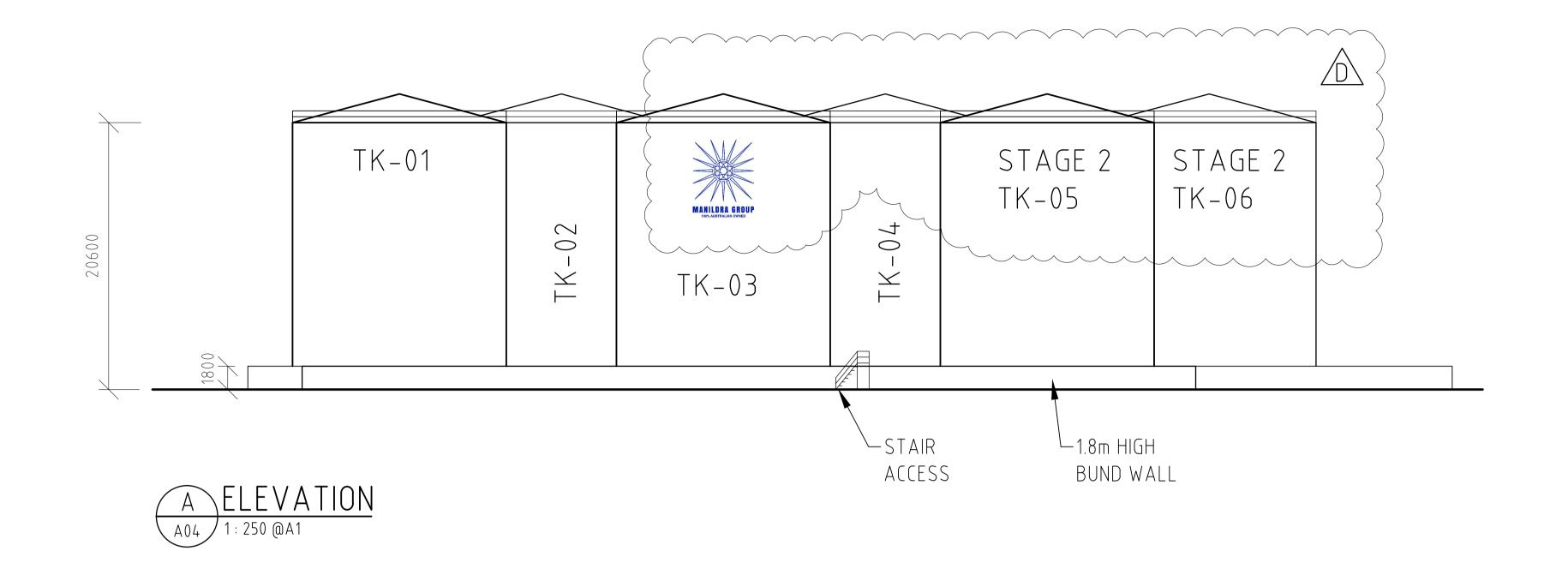


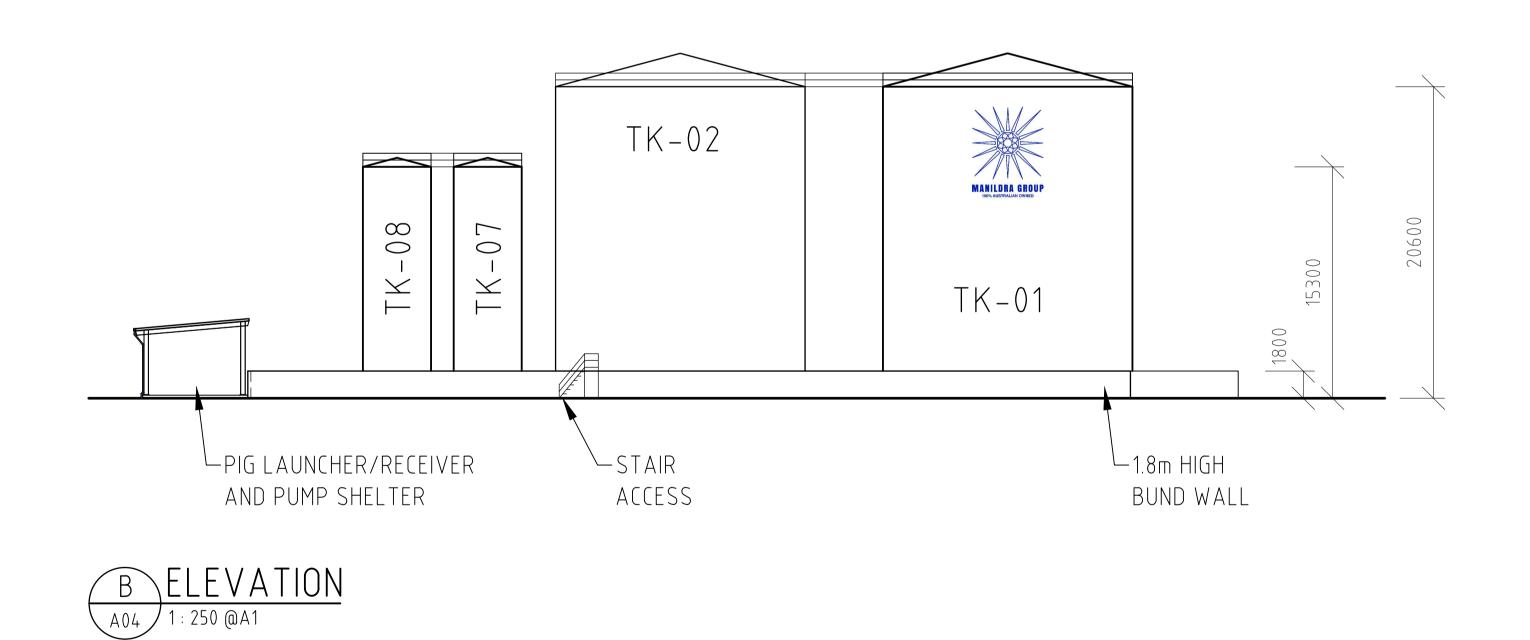


NOTE: DIMENSIONS ARE TO INSIDE OF BUND WALL



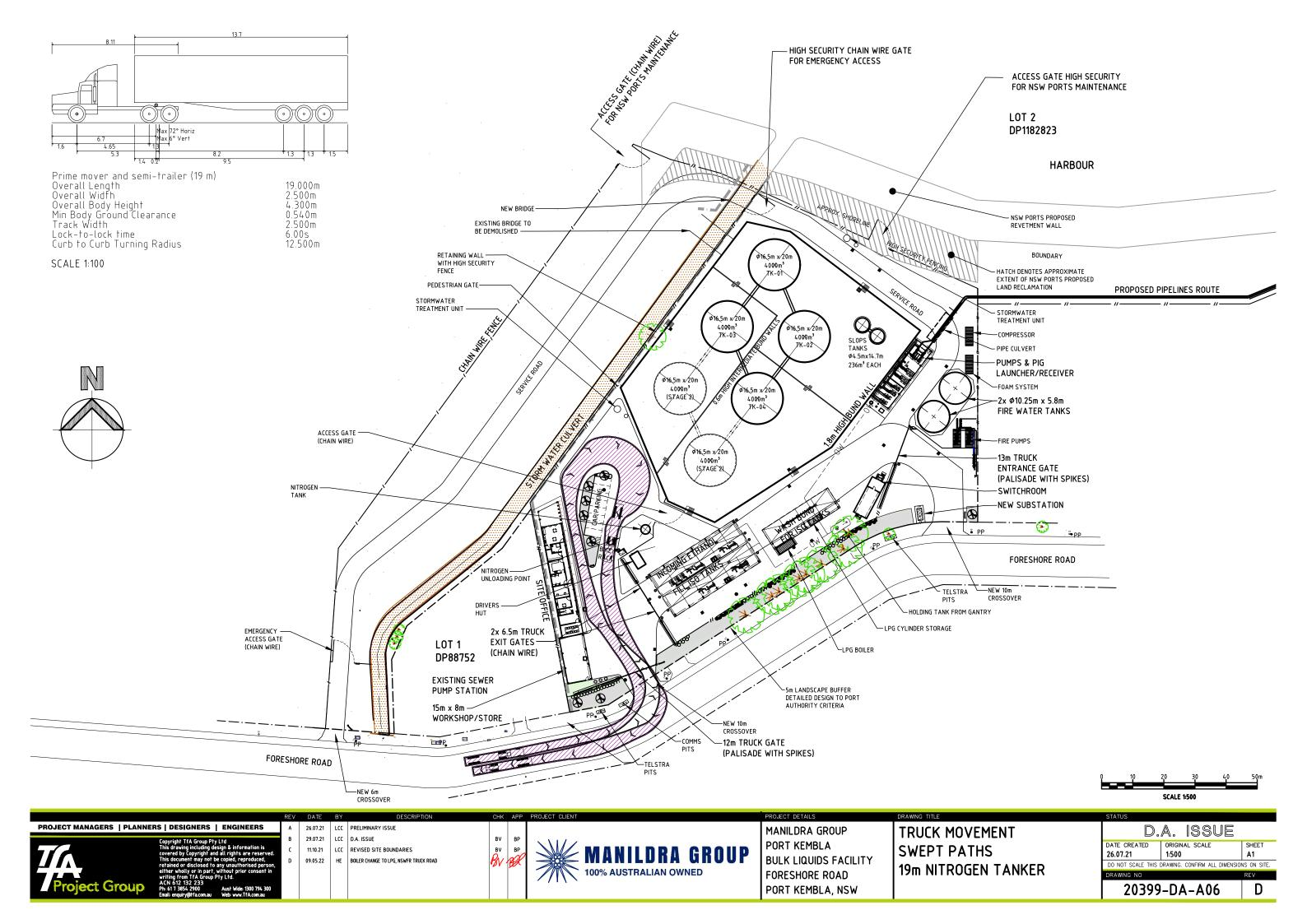


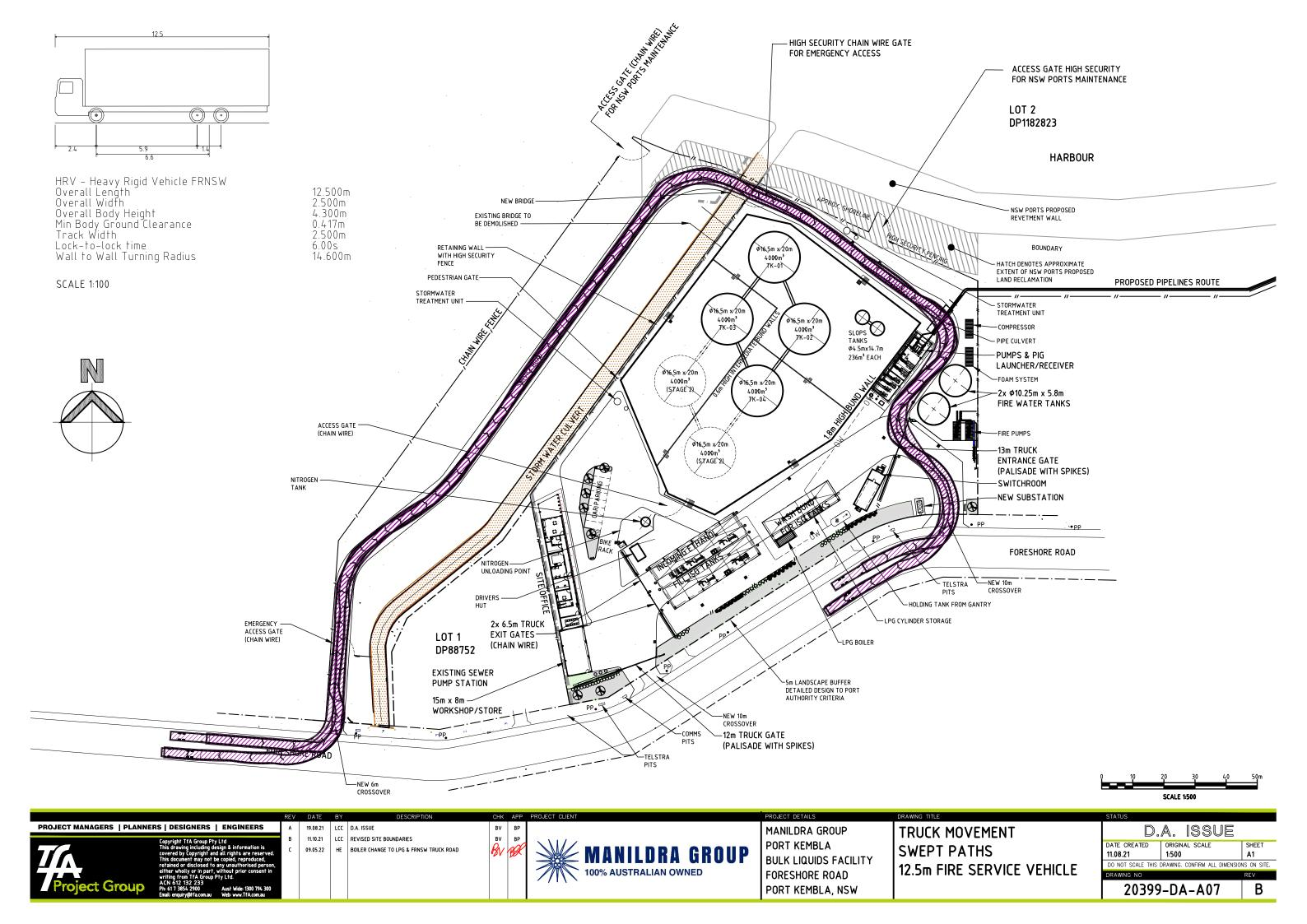




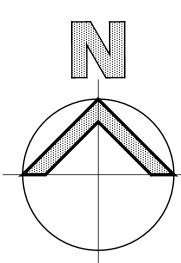


	RE	EV DAT	Е ВҮ	DESCRIPTION	СНК	PP PROJECT CLIENT		PROJECT DETAILS	DRAWING TITLE	STATUS		
PROJECT MANAGERS PLANNERS DESIGNERS ENGINEERS	S A	A 05.07 3 26.07	.21 LCC PRE					MANILDRA GROUP	PROPOSED TANK FARM		.A. ISSUE	3 3 3
Copyright TfA Group Pty Ltd This drawing including design & information covered by Copyright and all rights are result to the copied, reproduced to the copied of the copi	nis Served. ed, [.21 LCC D.A.	LIMINARY ISSUE ISSUE IGE 2 TANKS NOTED	BV	MANILI	DRA GROUP	PORT KEMBLA BULK LIQUIDS FACILITY	ELEVATIONS	DATE CREATED 05.07.21	ORIGINAL SCALE 1:250	SHEET A1
retained or disclosed to any unauthorised p either wholly or in part, without prior conse writing from TfA Group Pty Ltd. ACN 612 132 233	person, ent in					100% AUSTRAL		FORESHORE ROAD		DRAWING NO	DRAWING. CONFIRM ALL DIMEN	REV
Ph: 61 7 3854 2900 Aust Wide: 1300 790 Email: enquiry@tfa.com.au Web: www.TfA.com.	94 300 I.au							PORT KEMBLA, NSW		2039	9-DA-A05	U











MANILDRA GROUP
100% AUSTRALIAN OWNED

PORT KEMBLA

FORESHORE ROAD

PORT KEMBLA, NSW

BULK LIQUIDS FACILITY

FIRE SERVICES

14.10.21 LCC WHARF AREA INCLUDED

21.06.22 HE UPADTED SITE BOUNDARY

BV

WHARF

DATE CREATED

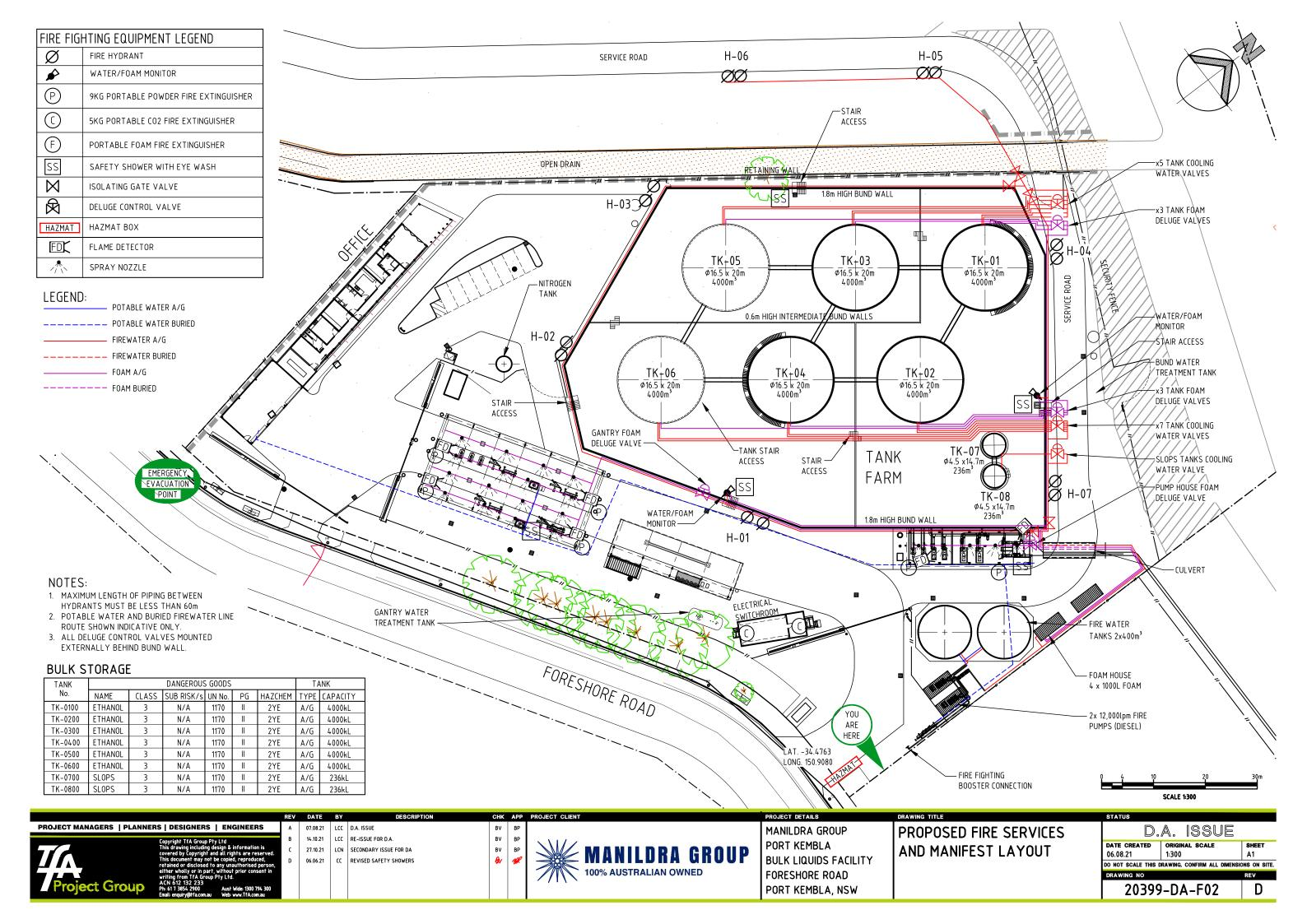
09.08.21

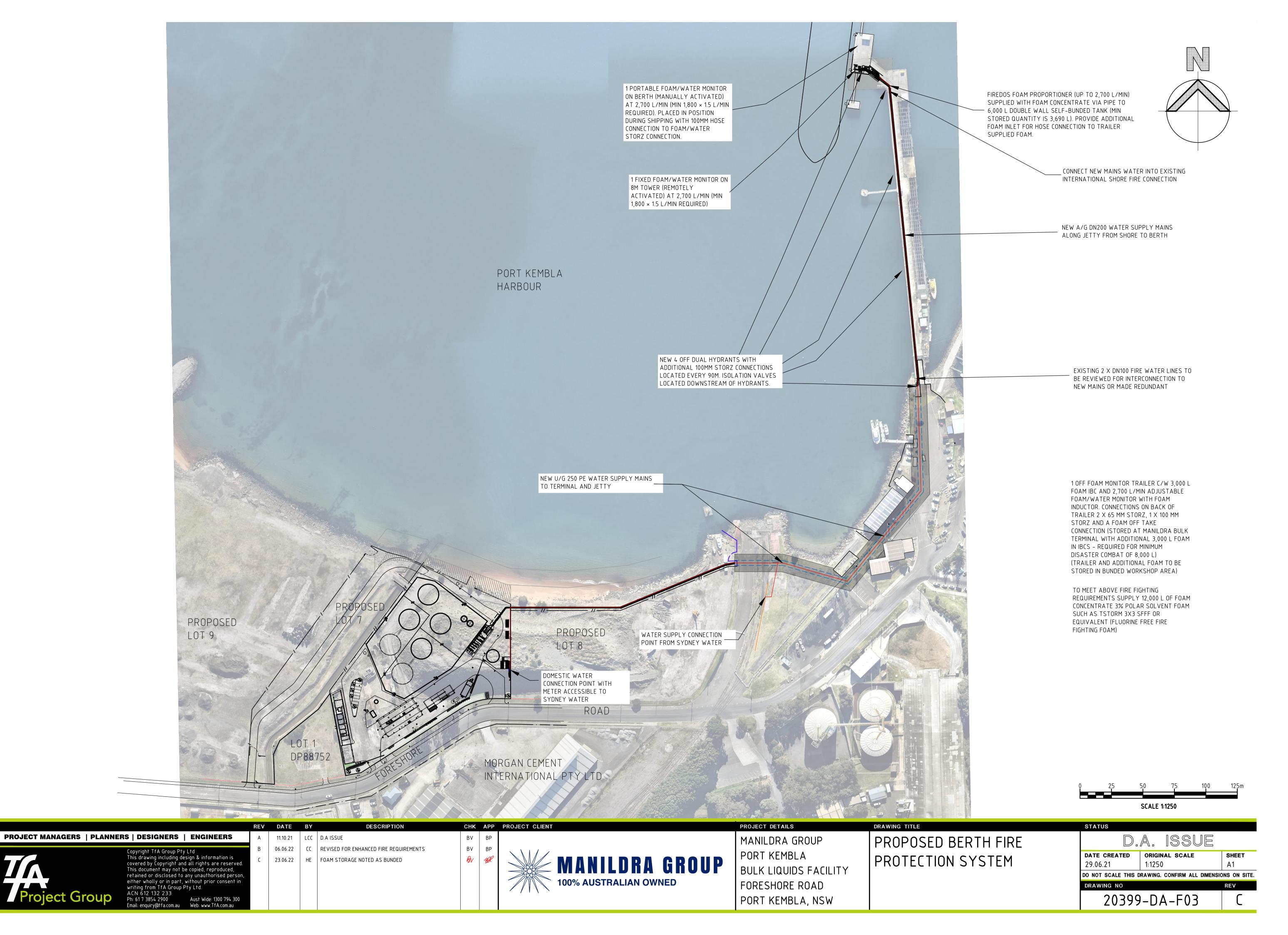
ORIGINAL SCALE

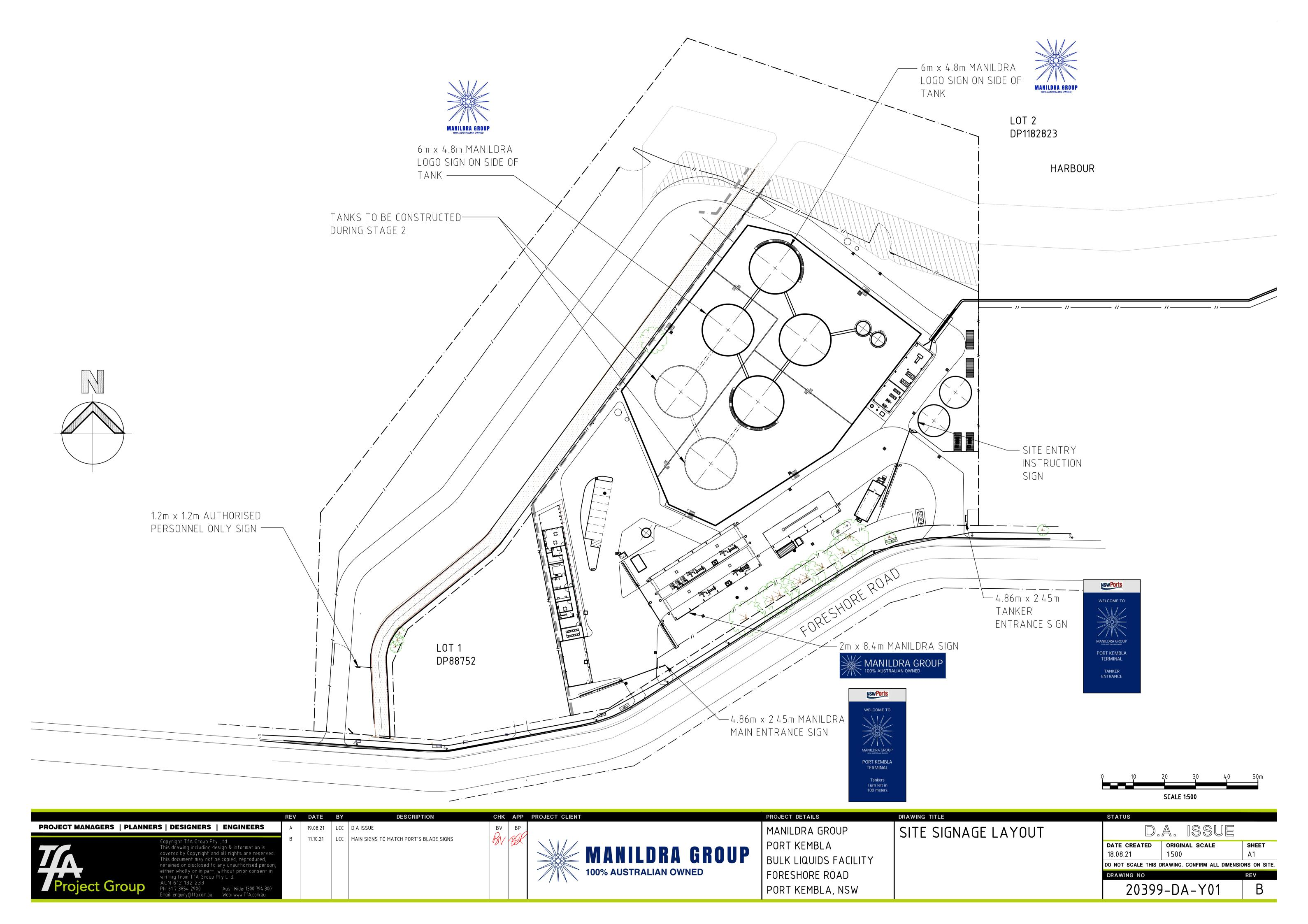
DO NOT SCALE THIS DRAWING. CONFIRM ALL DIMENSIONS ON SITE.

1:2000

20399-DA-F01



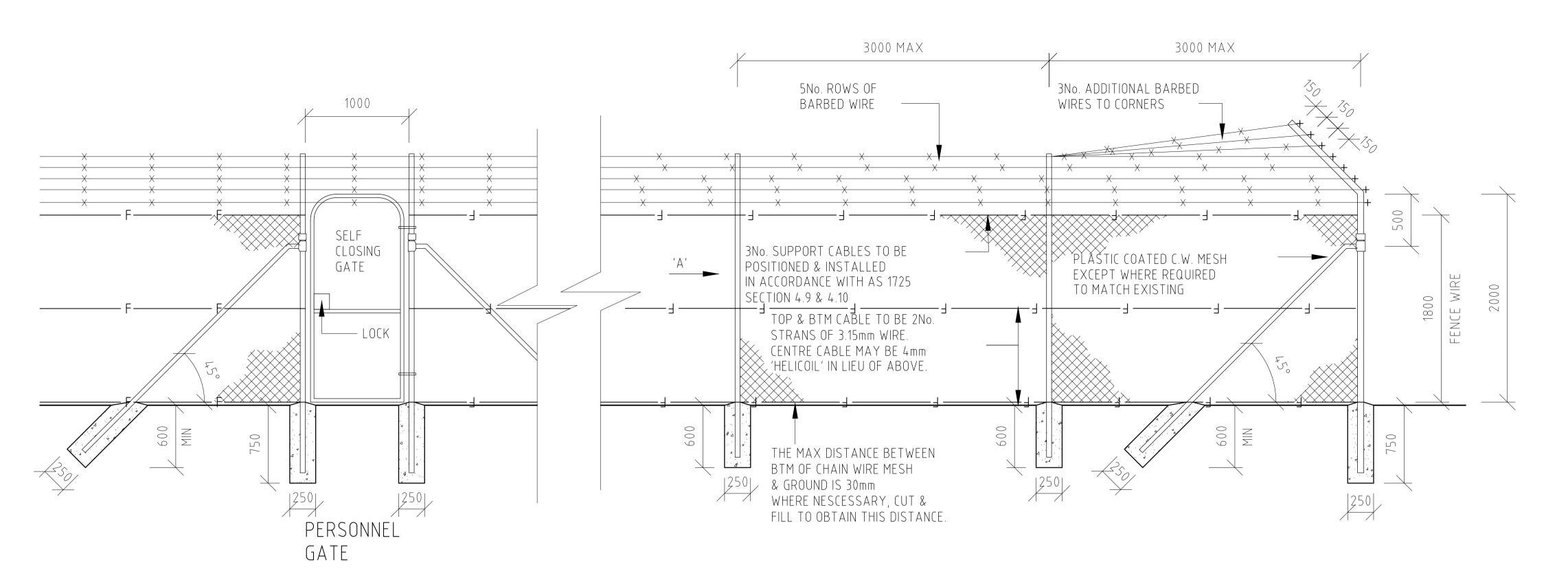


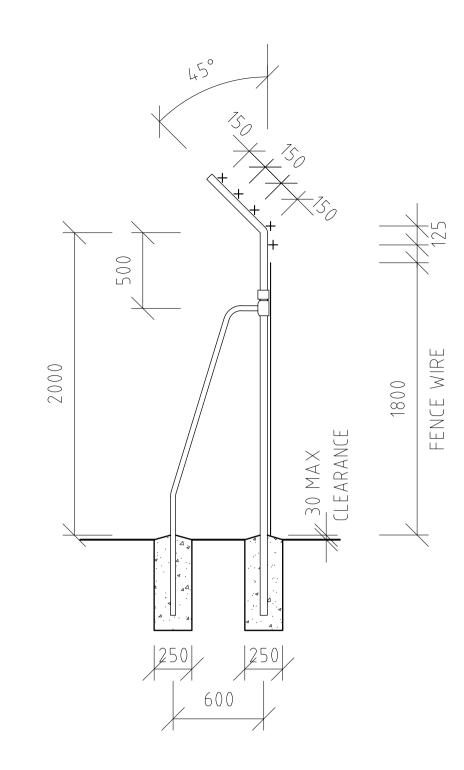






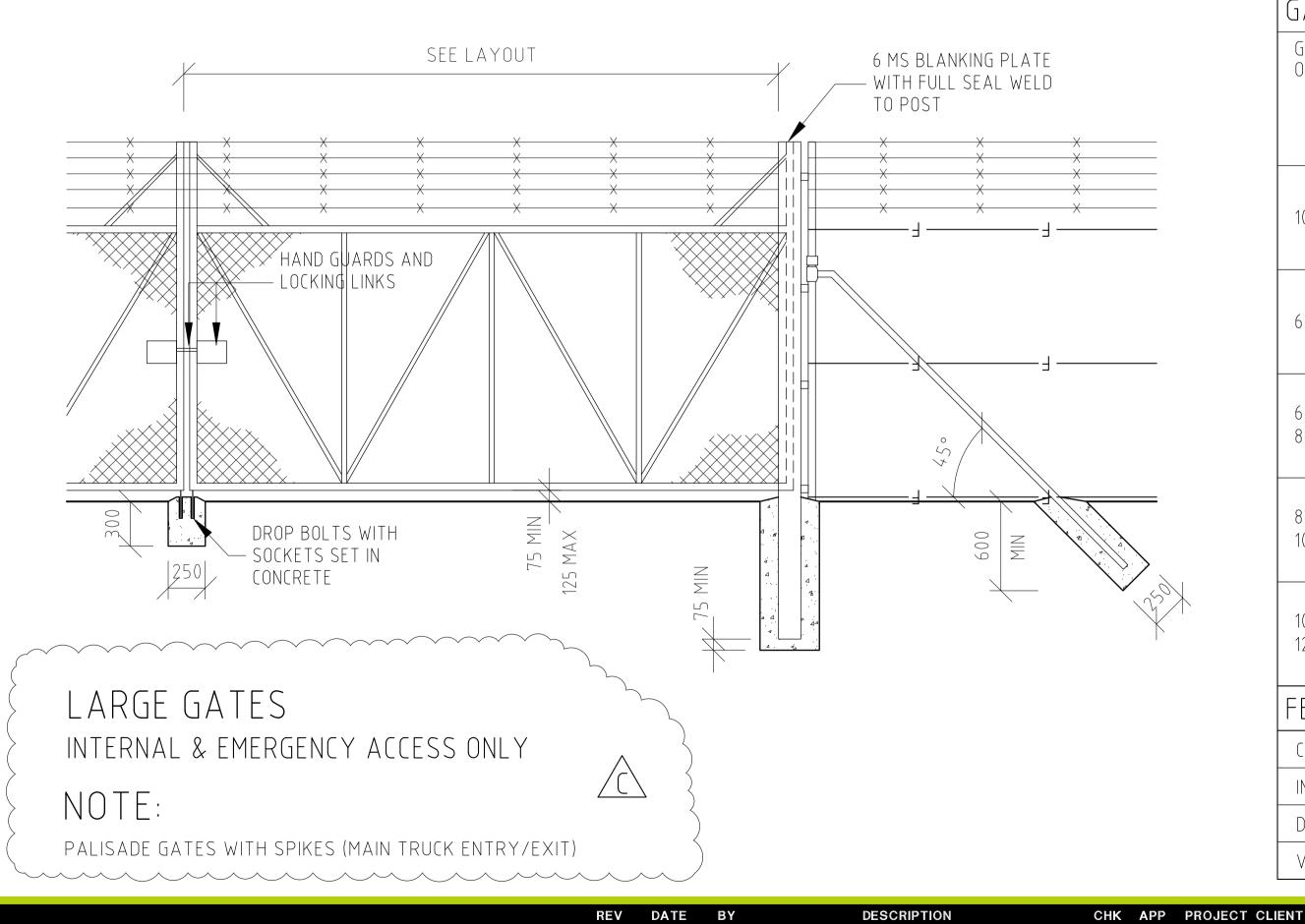






VERTICAL BRACE VIEW 'A'





JATES	G.	ALVANISED MEDIUM WEIGH	T PIPE											
GATE OPENING	NOMINAL LEAF WIDTH	TYPE	OUTER FRAME TUBE	FRAME FRAME	FRAME FRAME	FRAME FRAME		FRAME FRAME B		ONAL	TOP DIAGONAL BRACING FOR WIRE	GATE POST	GATE POST FOOT	Г
			N.B.	N.B.	0.D.	TYPE	N.B.	N.B.	N.B.	DEPTH				
1000	1000		25	25	-		15	50	250	750				
6000	3000		32	25	-		15	80	400	1000				
6000 - 8000	3000 - A		32	25	25 x 5	GALV. CARB. STEEL FLAT	15	100	400	1000				
8000 - 10000	4000 - 5000		40	25	26.9	2.6	15	150	400	1000				
10000 - 12000	5000 - 6000		40	25	26.9	2.6	15	152 x 4.9 SHS	400	1000				
ENCES		GALVANISED STEEL PIPE												
CORNER POST			50 N.B. MEDIUM PIPE											
INTERMEDIATE POST			40 N.B. LIGHT PIPE											
DIAGONAL STAYS AND BRACES			32 N.B. LIGHT PIPE											
		GHT PIPE						_						

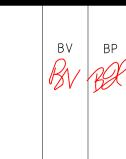
ALL FENCE COMPONENTS
 TO BE PAINTED BLACK
 CHAIN WIRE TO BE BLACK

PLASTIC COATED

0 500 1000 1500 2000 2500mm SCALE 1:25

PROJECT MANAGERS PLANNERS DESIGNERS ENGINEERS						
Project Group	Copyright TfA Group Pty Ltd This drawing including design & information is covered by Copyright and all rights are reserved. This document may not be copied, reproduced, retained or disclosed to any unauthorised person, either wholly or in part, without prior consent in writing from TfA Group Pty Ltd. ACN 612 132 233 Ph: 617 3854 2900 Email: enguiry@tfa.com.au Ach Meb: www.TfA.com.au					

A 25.06.21 LCC PRELIMINARY ISSUE
B 29.07.21 LCC D.A. ISSUE
C 11.10.21 LCC UPDATED NOTES

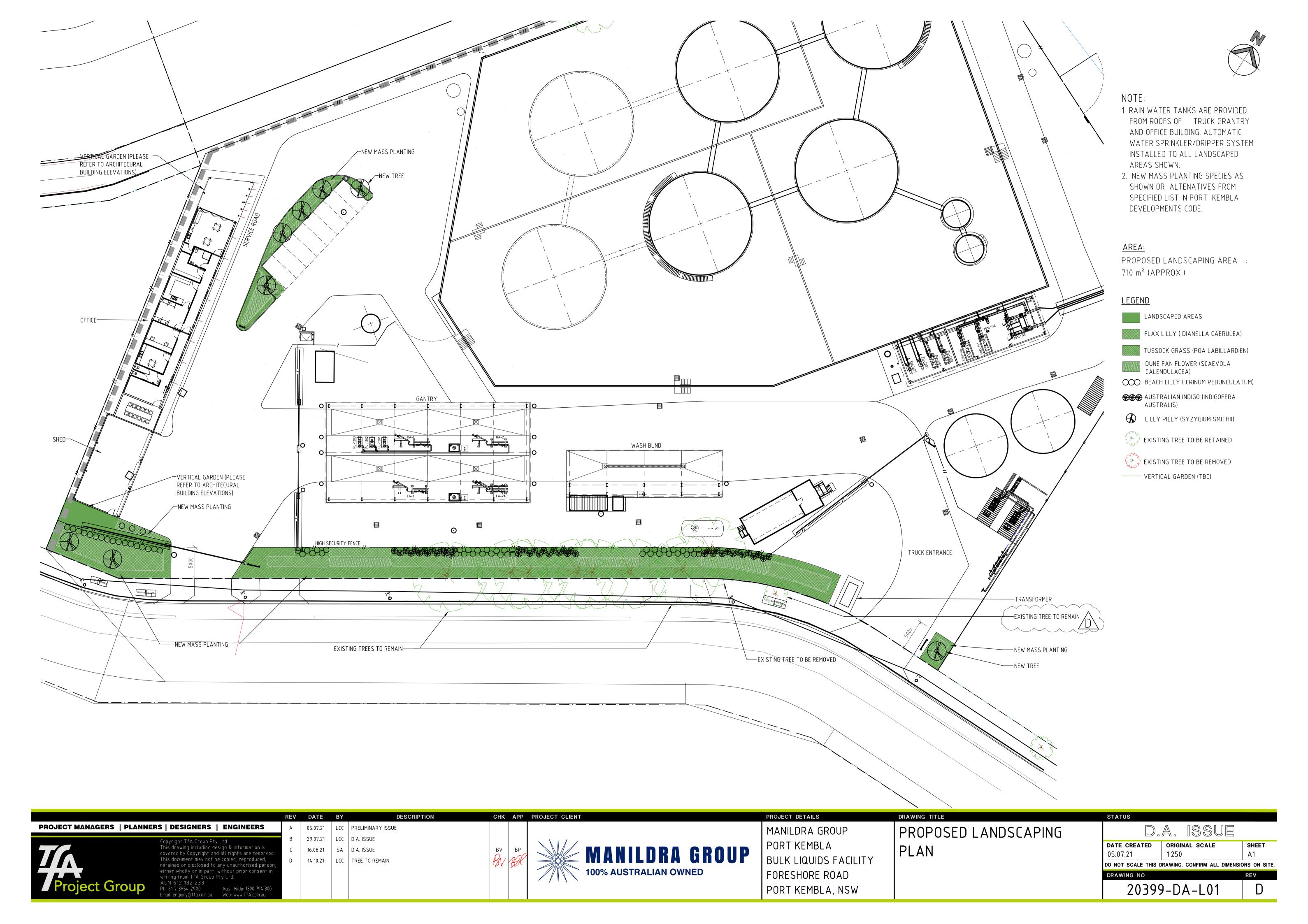




MANILDRA GROUP
PORT KEMBLA
BULK LIQUIDS FACILITY
FORESHORE ROAD
PORT KEMBLA, NSW

SECURITY FENCING
DETAILS

STATUS					
	A. ISSUE				
DATE CREATED	ORIGINAL SCALE	SHEET			
25.06.21	1:25	A1			
DO NOT SCALE THIS D	RAWING. CONFIRM ALL DIMENSION	ONS ON SITE			
DRAWING NO		REV			
20399-DA-C90 C					



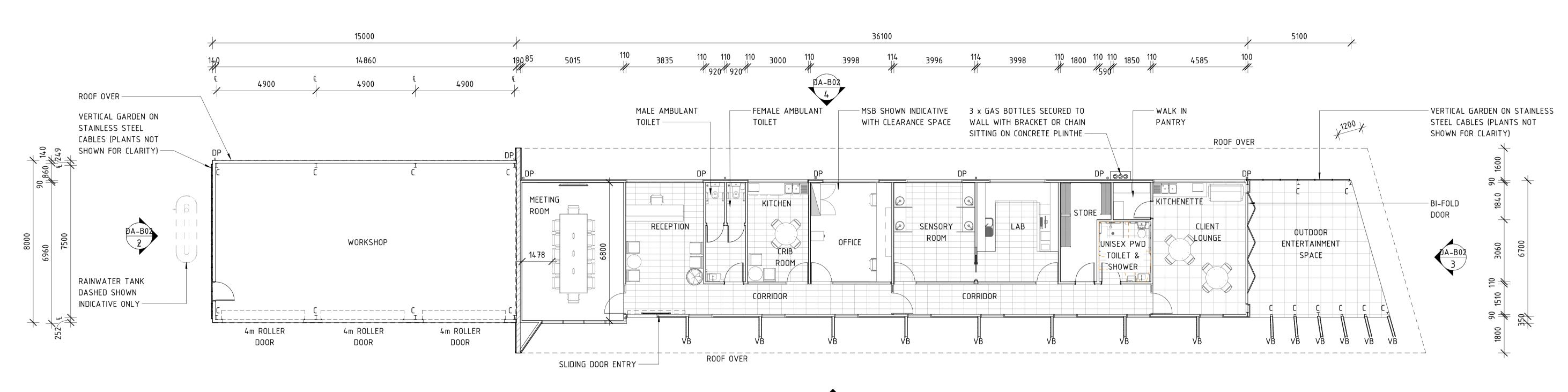
- 1. NOT TO BE USED FOR TENDER OR CONSTRUCTION. EXTERIOR FINISHES & COLOURS ARE INDICATIVE ONLT AND TO BE CONFIRMED AT DETAIL DESIGN STAGE
- 2. INTERNAL FIT-OUT TO BE COMPLETED AT DETAIL DESIGN STAGE

LEGEND:

DP DOWNPIPE

VB VERTICAL BLADE

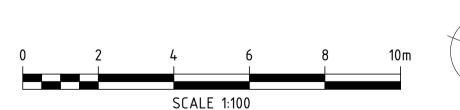
C STEEL COLUMN (SIZE TBC BY ENGINEER A DETAIL DESIGN STAGE







BOARD OF ARCHITECTS OF QUEENSLAND: 4650 NSW ARCHITECTS REGISTRATION BOARD: 10787



2	4	6	8	10 m	
	SCALE	1:100			,

		REV	DATE	BY	DESCRIPTION
PROJECT MANAGERS F	PLANNERS DESIGNERS ENGINEERS	Α	23.06.21	LCC	PRELIMINARY ISSUE
	·	В	28.07.21	MG	DA ISSUE
	Copyright TfA Group Pty Ltd This drawing including design & information is	С	10.08.21	MG	PRELIMINARY ISSUE
	covered by Copyright and all rights are reserved.	D	13.08.21	MG	DA ISSUE
	This document may not by copied, reproduced,	Ε	22.12.21	MG	PRELIMINARY ISSUE FOR REVIEW
	retained or disclosed to any unauthorised person, either wholly or in part, without prior consent in	F	18.05.22	MG	DA ISSUE
	writing from TfA Group Pty Ltd.				
Project Group	ACN 612 132 233				



CHK APP PROJECT CLIENT

PROJECT DETAILS MANILDRA GROUP PORT KEMBLA FLOOR PLAN BULK LIQUIDS FACILITY FORESHORE ROAD PORT KEMBLA, NSW


SITE OFFICE & WORKSHOP

STATUS				
PRELIMINARY ISSUE				
DATE CREATED	ORIGINAL SCALE	SHEET		
23.06.21	1: 100	A1		
DO NOT SCALE THIS	DRAWING. CONFIRM ALL DIMENS	SIONS ON S		
DRAWING NO		REV		
	20399-DA-B01	F		

- NOT TO BE USED FOR TENDER OR CONSTRUCTION. EXTERIOR FINISHES & COLOURS ARE INDICATIVE ONLT AND TO BE CONFIRMED AT DETAIL DESIGN STAGE
- 2. INTERNAL FIT-OUT TO BE COMPLETED AT DETAIL DESIGN STAGE
- 3. MEMBER SIZING, FRAMING, STRUCTURAL & ARCHITECTURAL DETAILS TO BE PROVIDED ON CONSTRUCTION ISSUE DRAWINGS

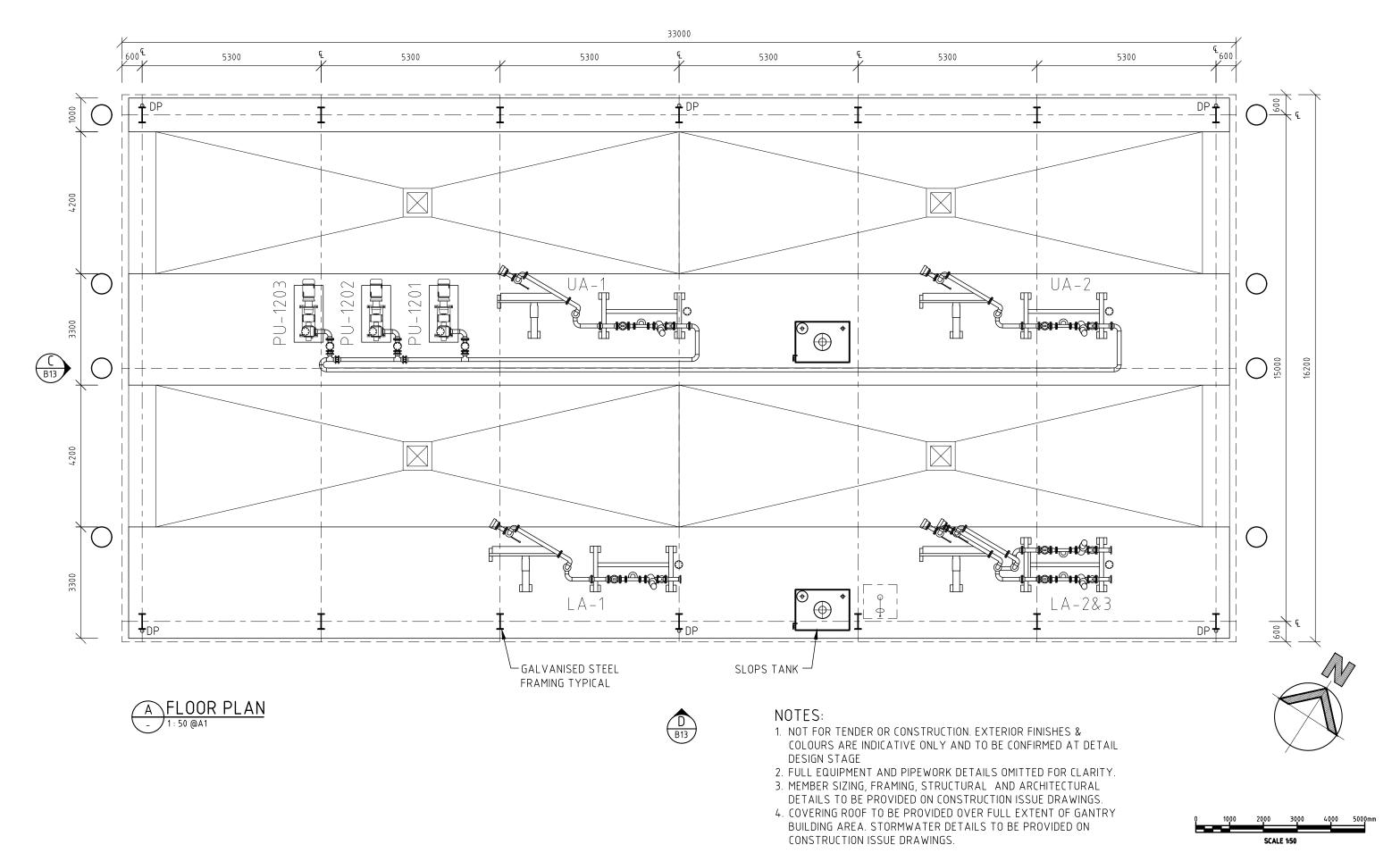
20399-DA-B02

LEGEND:




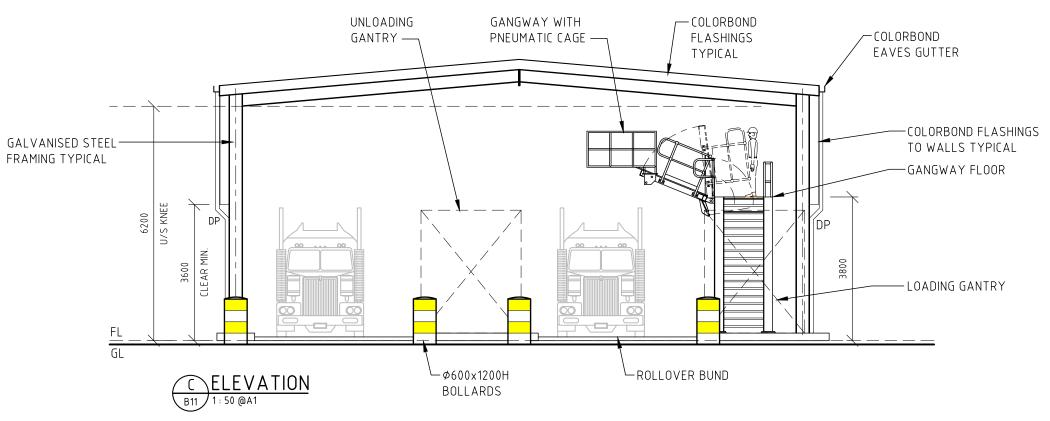
Ph: 61 7 3854 2900 Aust Wide: 1300 794 300 Email: enquiry@tfa.com.au Web: www.TFA.com.au

PORT KEMBLA, NSW

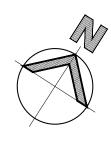








COLOURS	
ROOF	COLORBOND ULTRA SURFMIST
ROOF RIDGE CAPPING	COLORBOND ULTRA MONUMENT
EAVES	COLORBOND ULTRA MONUMENT
GUTTERS	COLORBOND ULTRA MONUMENT
WALLS	COLORBOND ULTRA MONUMENT
DOWNPIPES	COLORBOND ULTRA MONUMENT

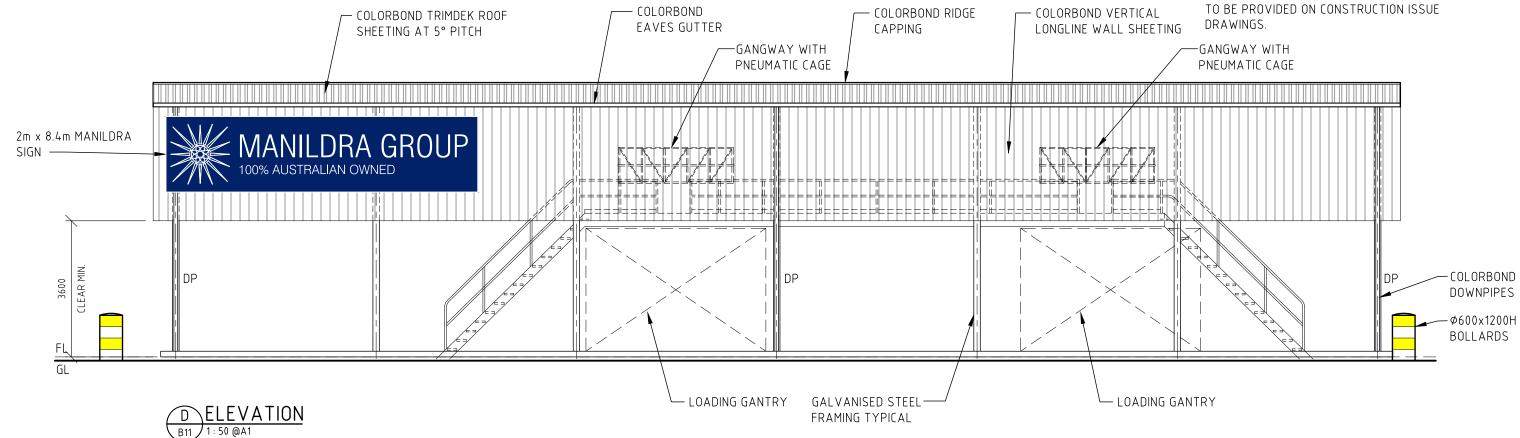


PIPE PENETRATIONS TO OCCUR THROUGH WALL SHEETING POSITIONS YET TO BE DETERMINED

LEGEND DP DOWNPIPE

NOTES:

- 1. NOT FOR TENDER OR CONSTRUCTION. EXTERIOR FINISHES & COLOURS ARE INDICATIVE ONLY AND TO BE CONFIRMED AT DETAIL DESIGN STAGE
- 2. FULL EQUIPMENT AND PIPEWORK DETAILS OMITTED FOR CLARITY.
- 3. MEMBER SIZING, FRAMING, STRUCTURAL AND ARCHITECTURAL DETAILS TO BE PROVIDED ON CONSTRUCTION ISSUE DRAWINGS.
- 4. COVERING ROOF TO BE PROVIDED OVER FULL EXTENT OF GANTRY BUILDING AREA. STORMWATER DETAILS TO BE PROVIDED ON CONSTRUCTION ISSUE DRAWINGS.



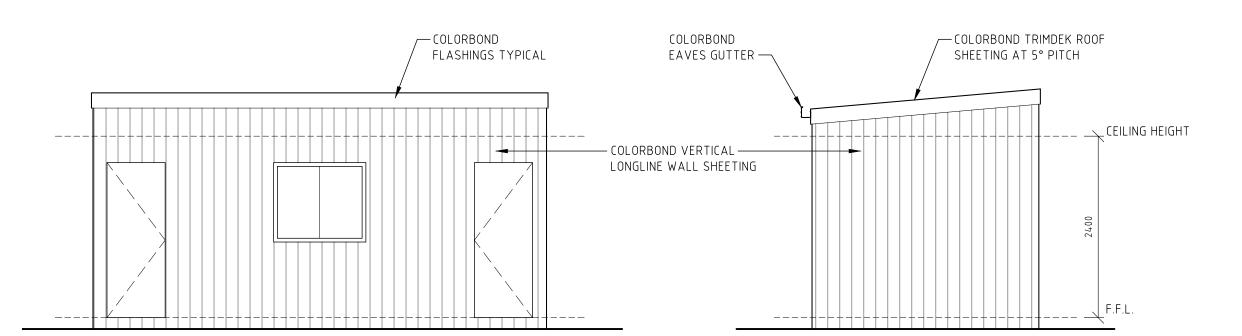


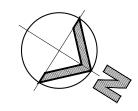
LOAD IN/OUT GANTRY **ELEVATIONS**

PORT KEMBLA, NSW

D.A. ISSUE DATE CREATED ORIGINAL SCALE 23.06.21 DO NOT SCALE THIS DRAWING. CONFIRM ALL DIMENSIONS ON SITE. 20399-DA-B13

SCALE 1:50



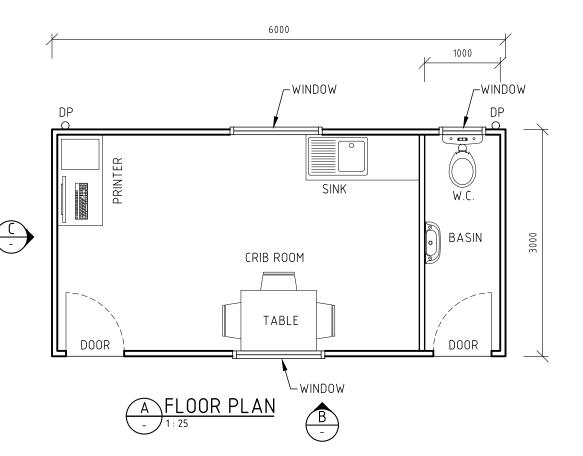


LEGEND

DP DOWNPIPE

- 1. NOT FOR TENDER OR CONSTRUCTION. EXTERIOR FINISHES & COLOURS ARE INDICATIVE ONLY AND TO BE CONFIRMED AT DETAIL DESIGN STAGE
- 2. STRUCTURAL AND ARCHITECTURAL DETAILS TO BE PROVIDED ON CONSTRUCTION ISSUE DRAWINGS.



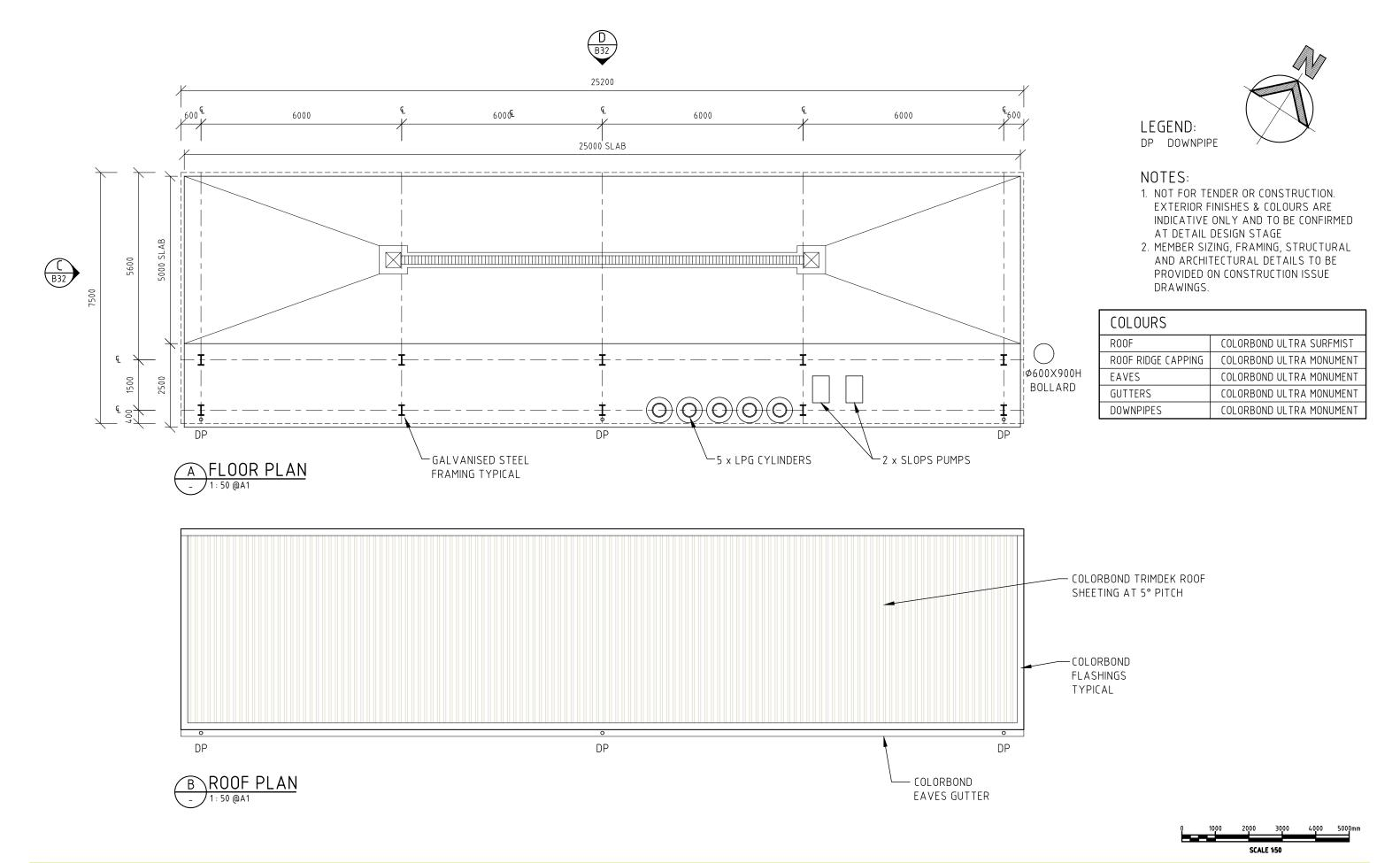




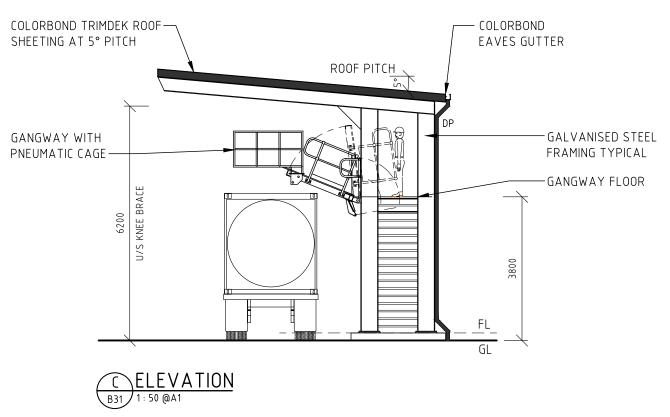
COLOURS	
ROOF	COLORBOND ULTRA SURFMIST
ROOF RIDGE CAPPING	COLORBOND ULTRA MONUMENT
EAVES	COLORBOND ULTRA MONUMENT
GUTTERS	COLORBOND ULTRA MONUMENT
WALLS	COLORBOND ULTRA MONUMENT
DOWNPIPES	COLORBOND ULTRA MONUMENT
STANDARD EXTERIOR DOOR	MATCH COLORBOND ULTRA MONUMENT









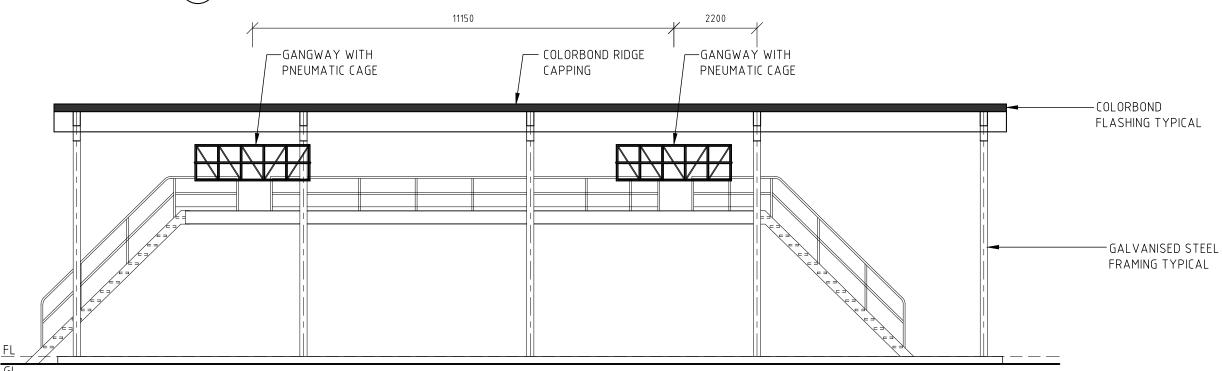


LEGEND:

DP DOWNPIPE

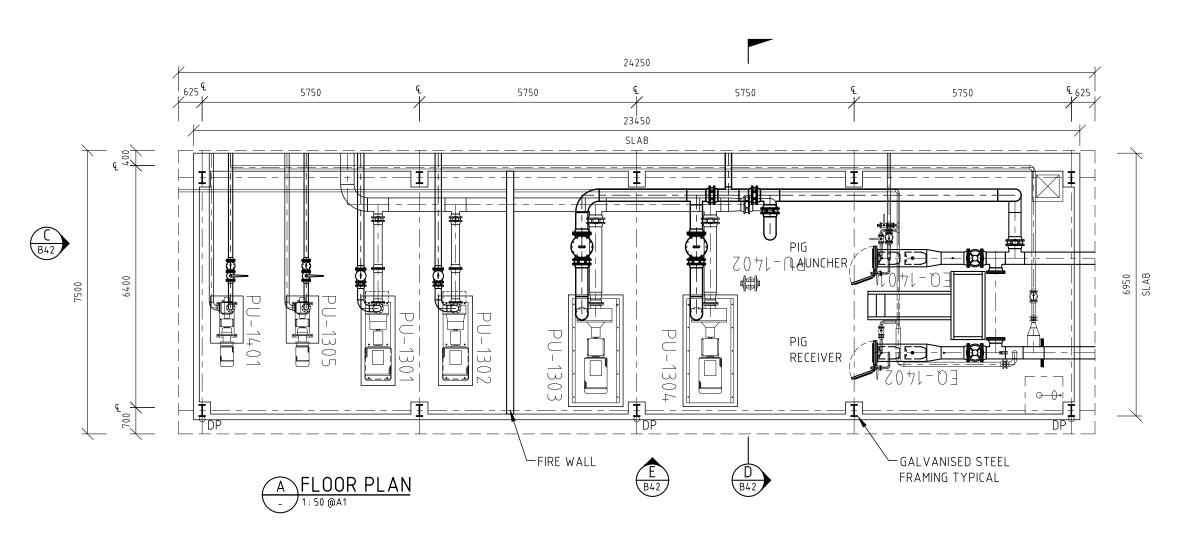
- 1. NOT FOR TENDER OR CONSTRUCTION. EXTERIOR FINISHES & COLOURS ARE INDICATIVE ONLY AND TO BE CONFIRMED AT DETAIL DESIGN STAGE
- 2. MEMBER SIZING, FRAMING, STRUCTURAL AND ARCHITECTURAL DETAILS TO BE PROVIDED ON CONSTRUCTION ISSUE DRAWINGS.

COLOURS	
ROOF	COLORBOND ULTRA SURFMIST
ROOF RIDGE CAPPING	COLORBOND ULTRA MONUMENT
EAVES	COLORBOND ULTRA MONUMENT
GUTTERS	COLORBOND ULTRA MONUMENT
DOWNPIPES	COLORBOND ULTRA MONUMENT

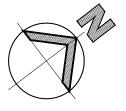






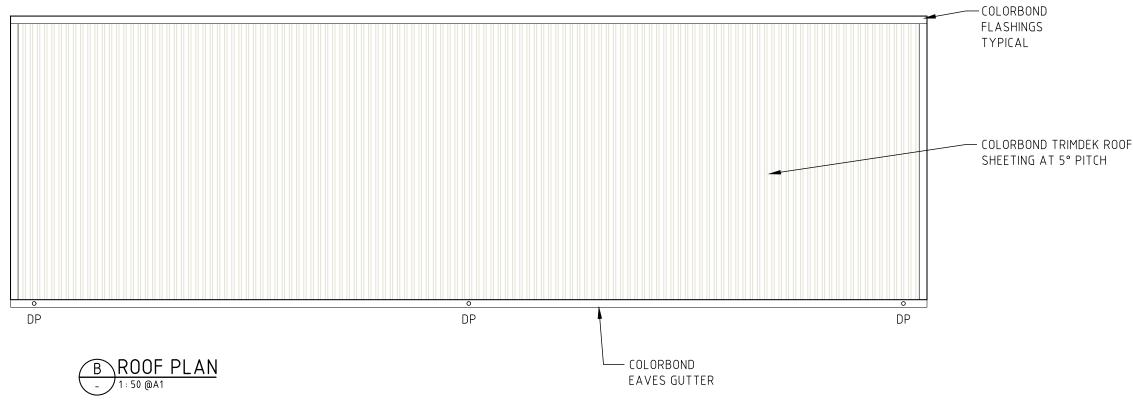




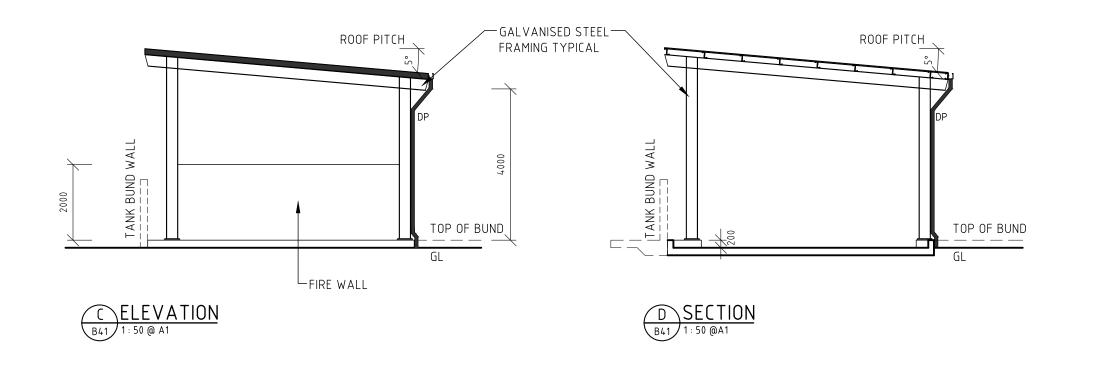


- 1. NOT FOR TENDER OR CONSTRUCTION.
 EXTERIOR FINISHES & COLOURS ARE
 INDICATIVE ONLY AND TO BE CONFIRMED
 AT DETAIL DESIGN STAGE
- 2. MEMBER SIZING, FRAMING, STRUCTURAL AND ARCHITECTURAL DETAILS TO BE PROVIDED ON CONSTRUCTION ISSUE DRAWINGS.

COLOURS	
ROOF	COLORBOND ULTRA SURFMIST
ROOF RIDGE CAPPING	COLORBOND ULTRA MONUMENT
EAVES	COLORBOND ULTRA MONUMENT
GUTTERS	COLORBOND ULTRA MONUMENT
DOWNPIPES	COLORBOND ULTRA MONUMENT







LEGEND:

DP DOWNPIPE

- 1. NOT FOR TENDER OR CONSTRUCTION. EXTERIOR FINISHES & COLOURS ARE INDICATIVE ONLY AND TO BE CONFIRMED AT DETAIL DESIGN STAGE
- 2. FULL EQUIPMENT AND PIPEWORK DETAILS OMITTED FOR CLARITY.
- 3. MEMBER SIZING, FRAMING, STRUCTURAL AND ARCHITECTURAL DETAILS TO BE PROVIDED ON CONSTRUCTION ISSUE DRAWINGS.
- 4. COVERING ROOF TO BE PROVIDED OVER FULL EXTENT OF PUMP & PIG STATION AREA. STORMWATER DETAILS TO BE PROVIDED ON CONSTRUCTION ISSUE DRAWINGS.

COLOURS	
ROOF	COLORBOND ULTRA SURFMIST
ROOF RIDGE CAPPING	COLORBOND ULTRA MONUMENT
EAVES	COLORBOND ULTRA MONUMENT
GUTTERS	COLORBOND ULTRA MONUMENT
DOWNPIPES	COLORBOND ULTRA MONUMENT

