

| sh | p | BVN |
|----|---|-----|
| 31 | Υ | DVN |

Telephone +61 2 8297 7200 Facsimile +61 2 8297 7299 www.bvn.com.au

INTELLECTUAL PROPERTY INTELLECTORE PROFERENT COPYRIGHT BVN ARCHITECTURE PTY LIMITED. UNLESS OTHERWISE AGREED IN WRITINGALL RIGHTS TO THIS DOCUMENT ARE SUBJECT TO PAYMENT IN FULL OF ALL BVN CHARGES,THIS DOCUMENT MAY ONLY BE USED FOR THE EXPRESS PURPOSE AND PROJECT FOR WHICH IT HAS BEEN CREATED AND DELIVERED, AS NOTIFIED IN WRITING BY BVN:AND THIS DOCUMENT MAY NOT BE OTHERWISE USED, OR COPIED. ANY UNAUTHORISED USE OF THIS DOCUMENT IS AT THE USER'S SOLE RISK AND WITHOUT LIMITING BVN'S RIGHTS THE USER RELEASES AND INDEMNIFIES BVN FROM AND AGAINST ALL LOSS SO ARISING.

NOTE CONTRACTOR TO CHECK AND VERIFY ALL DIMENSIONS ON SITE PRIOR TO COMMENCEMENT OF WORK OR PREPARATION OF SHOP DRAWINGS. DO NOT SCALE THIS DRAWING

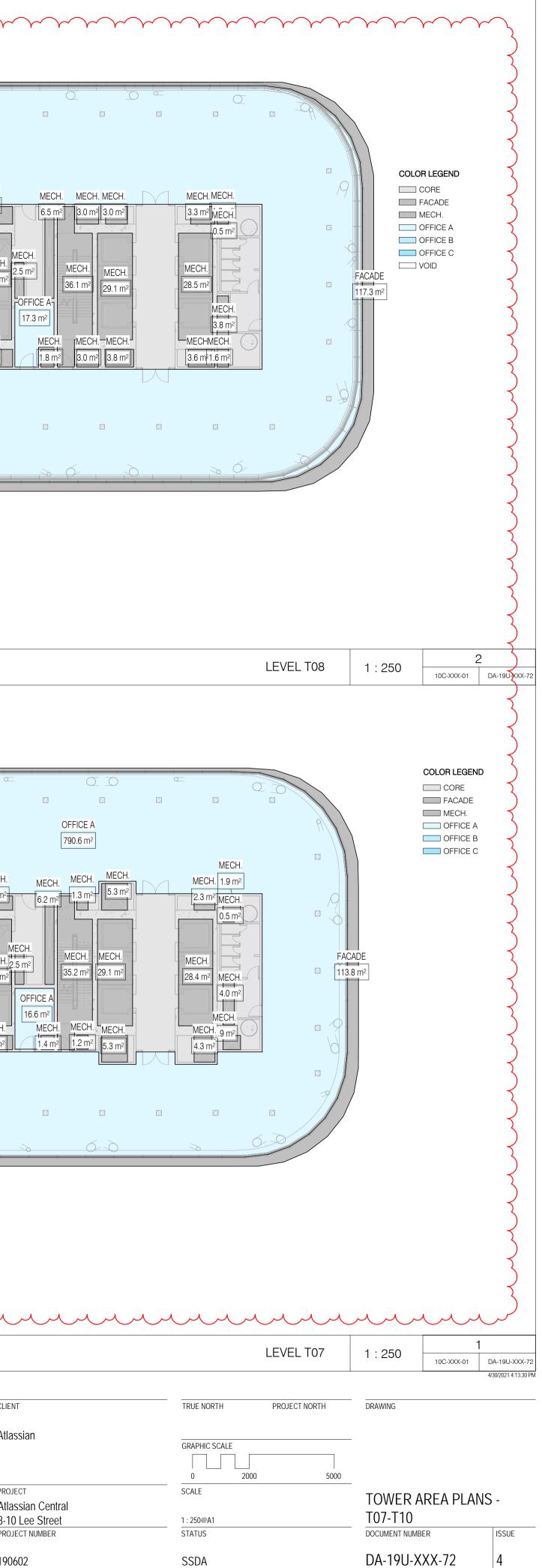
> ORIGINAL DRAWING IN COLOUR

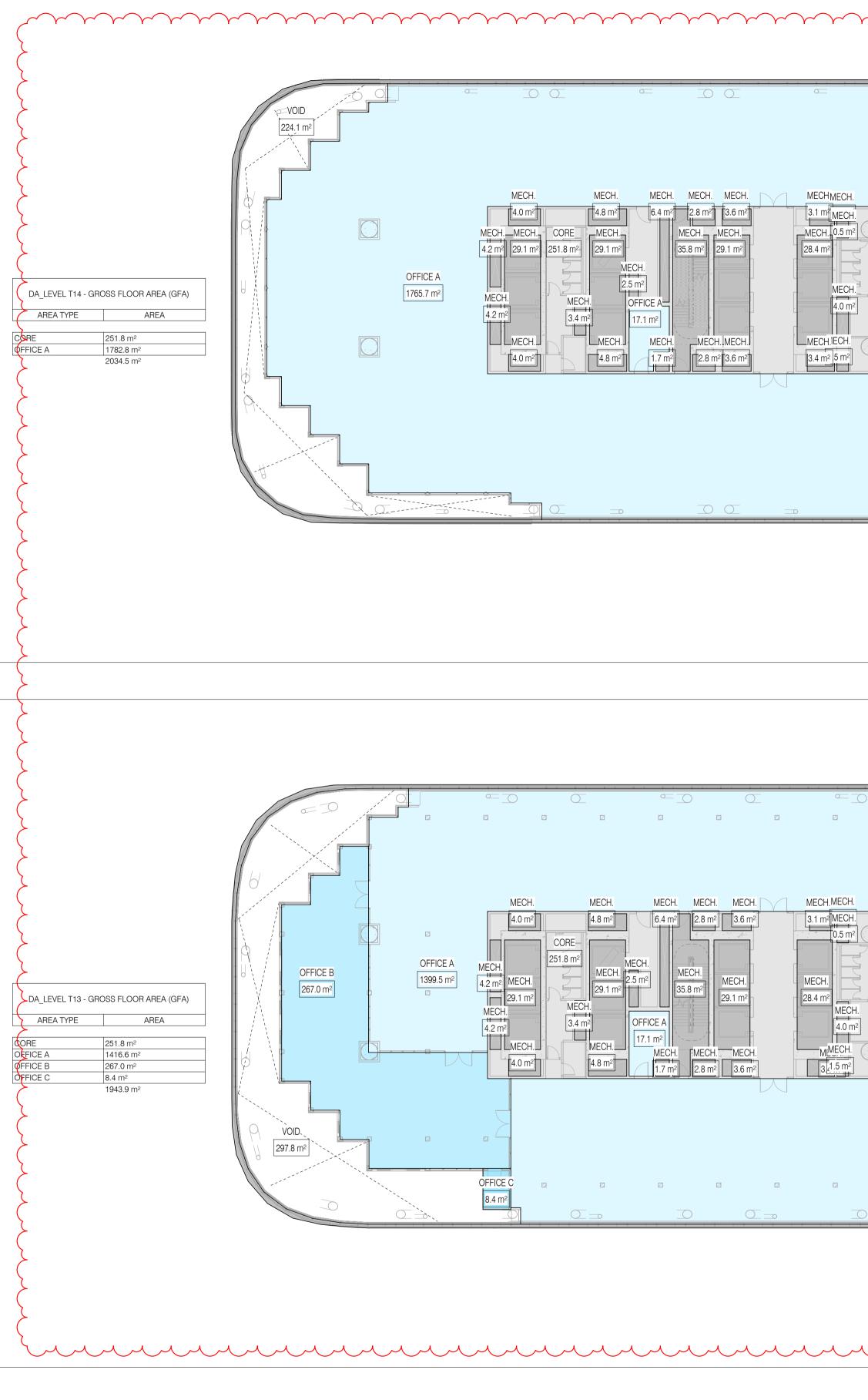
ISSUE DATE FOR 28.08.20 WIP SSDA FOR CLIENT REVIEW 16.09.20 DRAFT SSDA 30.09.20 SSDA SUBMISSION 4 04.05.21 SSDA SUBMISSION

GENE

| | | | | | ~~~~ |
|--|---|---|---|--|---|
| ECH. MECH. MECH. 5 m ² 3.0 m ² 3.0 m ² MECH. MECH. 3.3 m ² MECH. 4 MECH. 28.5 m ² MECH. 3.6 m ² MECH. 3.8 m ² 3.0 m ² 3.0 m ² MECH. 3.8 m ² 3.0 m ² 3.0 m ² 4 MECH. 3.8 m ² 3.0 m ² 3.0 m ² 4 MECH. 3.8 m ² 3.0 m ² 3.0 m ² 4 MECH. 3.8 m ² 4 MECH. 3.8 m ² 4 MECH. 3.8 m ² 4 MECH. 3.8 m ² 4 MECH. 3.0 m ² 3.0 m ² 4 MECH. 3.0 m ² 3.0 m ² 4 MECH. 3.0 m ² 4 | COLOR LEGEND CORE FACADE MECH. OFFICE A VOID | DA_LEVEL T08 - GROSS FLOOR AREA (GFA) AREA TYPE AREA CORE 261.6 m² OFFICE A 1100.7 m² OFFICE B 256.6 m² OFFICE C 9.0 m² 1627.9 m² | 0 0 0 0 0 0 0 0 0 0 0 0 0 0 0 0 0 0 0 0 0 0 0 0 0 0 0 0 0 0 0 0 0 0 0 0 0 0 | MECH. 4.4 m ² MECH. 29.1 m ² | MECH. 5.1 m ² 0RE 6 m ² MECH. 29.1 m ² MECH. 5.1 m ² |
| | SOVERNMENT Indu SOVERNMENT Enviro | Anning, ustry & ironment onmental Planning and Assessment Act 1979 ation No: SSD 10405 October 2021 Sheet No: 92 of 161 | | 9,0 m ² | |
| LEVEL T10 1 | : 250 4 10C-XXX-01 DA-19U-XXX-72 | | | | |
| ECH. MECH. Smm 30 mm Smm 30 mm G61 mm 91 mm MECH. MECH. MECH. MECH. MECH. 93 mm MECH. MECH. Smm 05 mm MECH. MECH. MECH. MECH. Smm 38 mm MECH. MECH. Smm 38 mm So mm 38 mm So mm 38 mm So mm 38 mm | ACADE 21.8 m ² | DA_LEVEL T07 - GROSS FLOOR AREA (GFA) AREA TYPE AREA OFFICE A 807.2 m² OFFICE B 284.4 m² OFFICE C 502.6 m² 1851.1 m² | | ECE B 4.4 m ² HECH 4.4 m ² H | |
| LEVEL TO9 1 | 3 : 250 3 IOC-XXX-01 DA-19U-XXX-72 ARCHITECT BVN TEL +61 2 8297 7200 ARCHITECT SHOP Architects TEL +1 212 889 9005 CLIMATE CONSULTANT | STRUCTURAL & FACADE ENGINEER Eckersley O'Callaghan TEL +1 415 813 3810 MEP ENGINEER & VT CONSULTANT LCI TEL +61 2 9157 0570 | TOWN PLANNER Urbis TEL +61 2 8233 9900 BCA/DDA CONSULTANT Blackett Maguire + Goldsmith TEL +61 2 9211 7777 | KEY PLAN | CLII Atl |
| DR ENCLOSURE DOCUMENTATION, SEE DA-40'S AND DA-43'S KX-XXX FOR FURTHER INFORMATION ON ELEMENT CODES REFER ARCHITECTURAL REPORT WT-XXX FWT CODES REFER PROJECT ENCLOSURE SYSTEMS | CLIMATE CONSULTANT Transsolar TEL +49 711 679 76 0 LANDSCAPE ARCHITECT ASPECT Studios TEL +61 2 9699 7182 | ACOUSTIC CONSULTANT STANTEC TEL +61 2 8484 7000 STRUCTURAL & CIVIL ENGINEER TTW TEL +612 9439 7288 | FIRE ENGINEER Norman Disney & Young TEL +61 2 9928 6800 LIGHTING CONSULTANT ISP Design TEL +1 305 278 1565 | PROJECT MANAGER Avenor | PR At 8- PR 19 |

DA-40A-XXX-01





Telephone +61 2 8297 7200 Facsimile +61 2 8297 7299 www.bvn.com.au

INTELLECTUAL PROPERTY INTELLECTORE PROPERTY COPYRIGHT BVN ARCHITECTURE PTY LIMITED. UNLESS OTHERWISE AGREED IN WRITINGALL RIGHTS TO THIS DOCUMENT ARE SUBJECT TO PAYMENT IN FULL OF ALL BVN CHARGES;THIS DOCUMENT MAY ONLY BE USED FOR THE EXPRESS PURPOSE AND PROJECT FOR WHICH IT HAS BEEN CREATED AND DELIVERED, AS NOTIFIED IN WRITING BY BVN:AND THIS DOCUMENT MAY NOT BE OTHERWISE USED, OR COPIED. ANY UNAUTHORISED USE OF THIS DOCUMENT IS AT THE USER'S SOLE RISK AND WITHOUT LIMITING BVWS RIGHTS THE USER RELEASES AND INDERMIFES BVN EDOM AND AGGINSTALL LOSS DO APSING INDEMNIFIES BVN FROM AND AGAINST ALL LOSS SO ARISING.

NOTE CONTRACTOR TO CHECK AND VERIFY ALL DIMENSIONS ON SITE PRIOR TO COMMENCEMENT OF WORK OR PREPARATION OF SHOP DRAWINGS. DO NOT SCALE THIS DRAWING

ORIGINAL DRAWING IN COLOUR

ISSUE DATE FOR 28.08.20 WIP SSDA FOR CLIENT REVIEW 16.09.20 DRAFT SSDA 30.09.20 SSDA SUBMISSION 04.05.21 SSDA SUBMISSION

GENERAL NOTES

ALL SHAFT LABELS AND MECH. EQUIP ARE SHOW REFERENCE ONLY, SEE MEP DWGS. STRUCTURAL ELEMENTS SHOWN FOR REFERENCE ONLY, SEE STR DWGS.

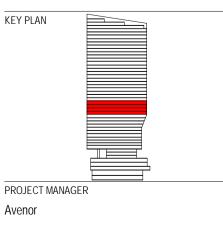
FOR ENCLOSURE DOCUMENTATION, SEE DA-40'S AND DA-43'S

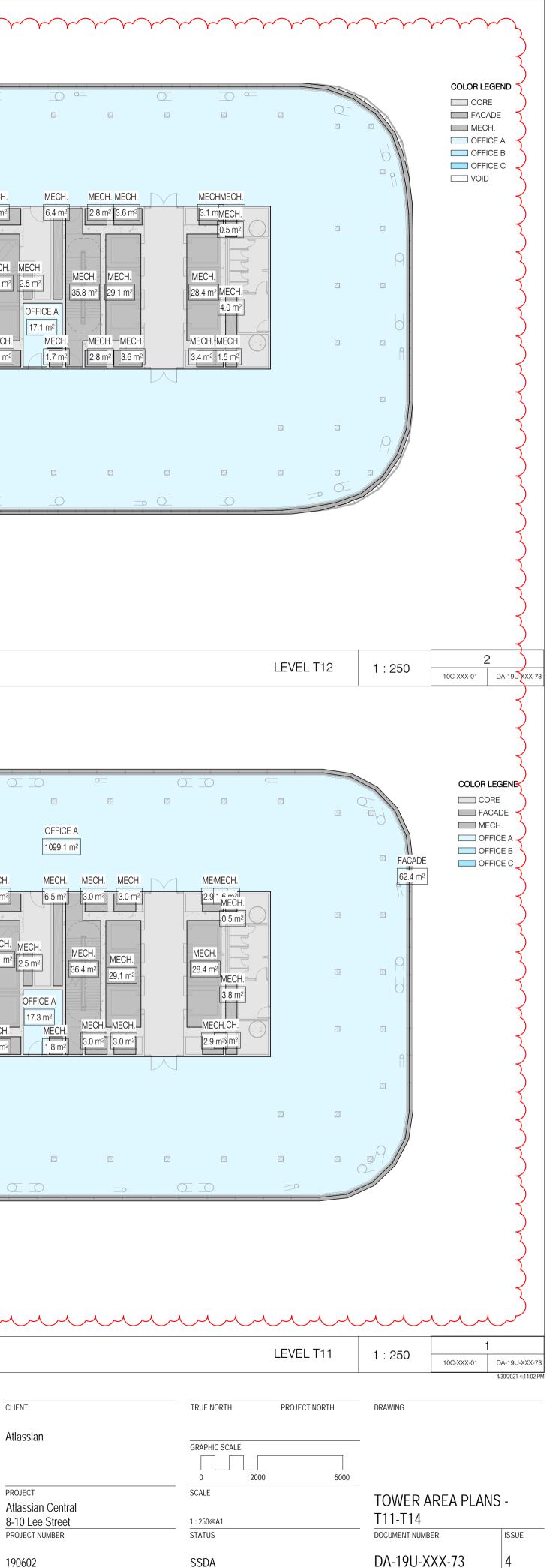
- XX-XXX FOR FURTHER INFORMATION ON ELEMENT CODES REFER ARCHITECTURAL REPORT
- (FWT-XXX) FWT CODES REFER PROJECT ENCLOSURE SYSTEMS DA-40A-XXX-01

| FACADE 71.3 m ² | Issued under the Enviro | DA_LEVEL T12 - GROSS FLOOR AREA (GFA) AREA TYPE AREA CORE 252.6 m ² OFFICE A 1335.9 m ² OFFICE B 257.2 m ² OFFICE C 16.2 m ² 1861.8 m ² AREA TYPE The second | VOID 375.1 m ² VOID 375.1 m ² | OFFICE A MECH. 4.2 m ² MECH. 4.2 m ² MECH. 4.2 m ² MECH. 4.2 m ² MECH. 4.2 m ² MECH. 4.2 m ² MECH. 4.3 m ² 4.3 |
|---------------------------------|-------------------------------|---|--|---|
| LEVEL T14 1 : 250 | 4 10C-XXX-01 DA-19U-XXX-73 | | | |
| FACADE TO.6 m ² | COLOR LEGEND | DA_LEVEL T11 - GROSS FLOOR AREA (GFA) AREA TYPE AREA CORE 264.9 m² OFFICE A 1116.4 m² OFFICE B 310.5 m² OFFICE C 580.6 m² 2272.3 m² | | MECH. MECH. Q MECH. S5 m² MECH. 35 m² MECH. 310 5 m² MECH. 35 m² MECH. 31 |
| LEVEL T13 1 : 250 | 3 10C-XXX-01 DA-19U-XXX-73 | | | |
| ARCHITE NN FOR BVN TEL +6 | 1 2 8297 7200 | STRUCTURAL & FACADE ENGINEER Eckersley O'Callaghan TEL +1 415 813 3810 | TOWN PLANNER Urbis TEL +61 2 8233 9900 | KEY PLAN |

ARCHITECT SHoP Architects TEL +1 212 889 9005 CLIMATE CONSULTANT Transsolar TEL +49 711 679 76 0 LANDSCAPE ARCHITECT ASPECT Studios TEL +61 2 9699 7182 MEP ENGINEER & VT CONSULTANT LCI TEL +61 2 9157 0570 ACOUSTIC CONSULTANT STANTEC TEL +61 2 8484 7000 STRUCTURAL & CIVIL ENGINEER TTW TEL +612 9439 7288

BCA/DDA CONSULTANT Blackett Maguire + Goldsmith TEL +61 2 9211 7777 FIRE ENGINEER Norman Disney & Young TEL +61 2 9928 6800 LIGHTING CONSULTANT ISP Design Avenor TEL +1 305 278 1565









Telephone +61 2 8297 7200 Facsimile +61 2 8297 7299 www.bvn.com.au

INTELLECTUAL PROPERTY INTELLECTORE PROFERENT COPYRIGHT BVN ARCHITECTURE PTY LIMITED. UNLESS OTHERWISE AGREED IN WRITING ALL RIGHTS TO THIS DOCUMENT ARE SUBJECT TO PAYMENT IN FULL OF ALL BVN CHARGES;THIS DOCUMENT MAY ONLY BE USED FOR THE EXPRESS PURPOSE AND PROJECT FOR WHICH IT HAS BEEN CREATED AND DELIVERED, AS NOTIFIED IN WRITING BY BVN:AND THIS DOCUMENT MAY NOT BE OTHERWISE USED, OR COPIED. ANY UNAUTHORISED USE OF THIS DOCUMENT IS AT THE USER'S SOLE RISK AND WITHOUT LIMITING BVN'S RIGHTS THE USER RELEASES AND INDEMNIFIES BVN FROM AND AGAINST ALL LOSS SO ARISING.

NOTE CONTRACTOR TO CHECK AND VERIFY ALL DIMENSIONS ON SITE PRIOR TO COMMENCEMENT OF WORK OR PREPARATION OF SHOP DRAWINGS. DO NOT SCALE THIS DRAWING

> ORIGINAL DRAWING IN COLOUR

ISSUE DATE FOR 28.08.20 WIP SSDA FOR CLIENT REVIEW 16.09.20 DRAFT SSDA 30.09.20 SSDA SUBMISSION 04.05.21 SSDA SUBMISSION

FOR ENCLOSURE DOCUMENTATION, SEE DA-40'S AND DA-43'S XX-XXX FOR FURTHER INFORMATION ON ELEMENT CODES REFER ARCHITECTURAL REPORT

GENERAL NOTES

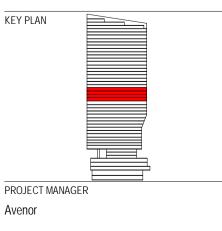
FWT-XXX FWT CODES REFER PROJECT ENCLOSURE SYSTEMS DA-40A-XXX-01

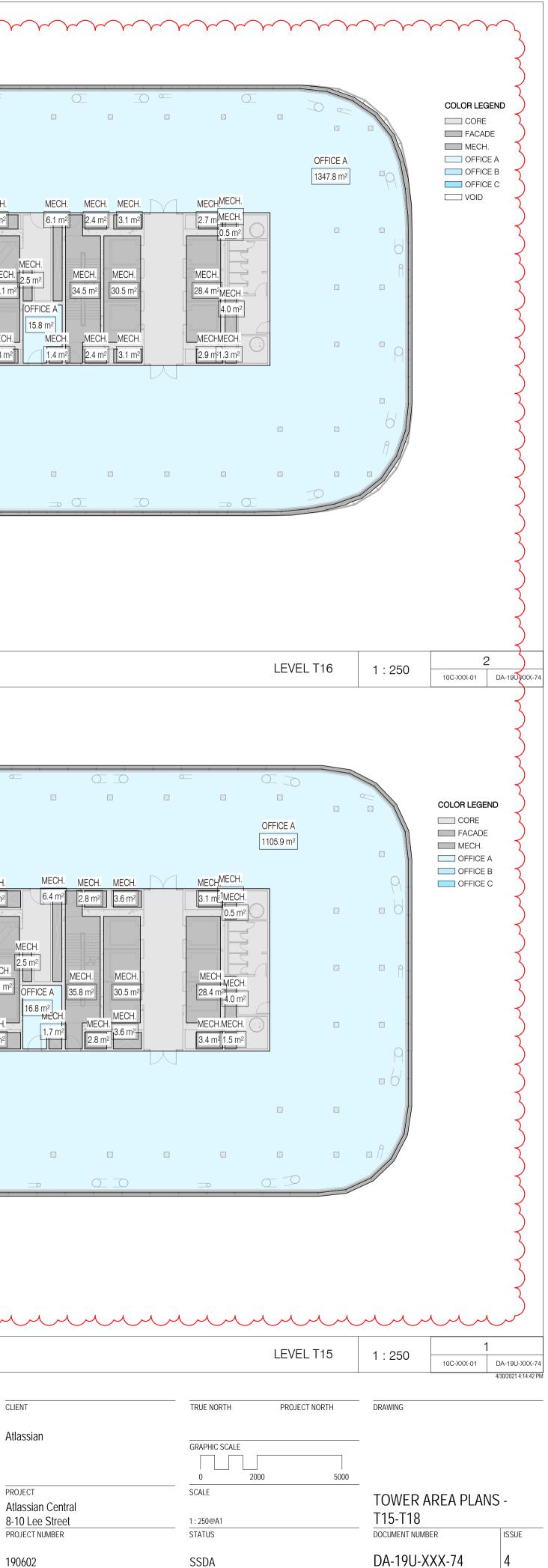
| | | $ \ \ $ | | |
|---|---------------------------------|---|--|--|
| FACADE | | | | FACADE |
| OFFICE A 1794.5 m ² | 20 0 | COLOR LEGEND CORE FACADE MECH. OFFICE A VOID | | |
| H. MECH. MECH. 2 4 m² 3.1 m² 2.7 MECH. 0.5 m² MECH. MECH. 0.5 34.5 m² 30.5 MECH. MECH. 4.0 MECH. MECH. 4.0 2 2.4 m² 3.1 m² 2.9 mech. 2.9 m² & m² | Р - - - - - | | DA_LEVEL T16 - GROSS FLOOR AREA (GFA) AREA TYPE AREA CORE 227.5 m² OFFICE A 1363.6 m² OFFICE B 257.0 m² OFFICE C 16.2 m² 1864.4 m² 1864.4 m² | MECH. MECH. 5.3 m² 3.8 m² OFFICE B 4.2 m² 257.0 m² MECH. 4.2 m² MECH. 4.2 m² MECH. 3.4 m² MECH. 3.8 m² 3.8 m² |
| | 2 | | ning, Istry & ronment mental Planning and Assessment Act 1979 | VOID 375.2 m ² 16.2 m ² 0 0 0 0 0 0 0 0 0 0 0 0 0 |
| | | | tion No: SSD 10405 | |
| | | Granted on: 150 | | |
| | | Signed: AW | Sheet No: 94 of 161 | |
| LEVEL T18 | 1 : 250 | 4 10C-XXX-01 DA-19U-XXX-74 | | |
| | | | | |
| | | | | FACADE |
| DFRCA 127.0m2 MECH. MECH. | | COLOR LEGEND | DA_LEVEL T15 - GROSS FLOOR AREA (GFA) AREA TYPE AREA CORE 250.7 m² OFFICE A 1122.6 m² OFFICE B 309.6 m² OFFICE C 583.7 m² 2266.6 m² | OFFICE C 583.7 m ² OFFICE B 309.6 m ² HECH 4.2 m ² HECH |
| LEVEL T17 | 1 : 250 | 3 10C-XXX-01 DA-19U-XXX-74 | | |
| NOTES ALL SHAFT LABELS AND MECH. EQUIP ARE SHOWN FOR REFERENCE ONLY, SEE MEP DWGS. STRUCTURAL ELEMENTS SHOWN FOR REFERENCE ONLY, SEE STR DWGS. | ARCHI ⁻ SH0P | 51 2 8297 7200 | STRUCTURAL & FACADE ENGINEER Eckersley O'Callaghan TEL +1 415 813 3810 MEP ENGINEER & VT CONSULTANT LCI | TOWN PLANNER KEY PLAN Urbis TEL +61 2 8233 9900 BCA/DDA CONSULTANT Blackett Maguire + Goldsmith TEL +61 2 9211 7777 |

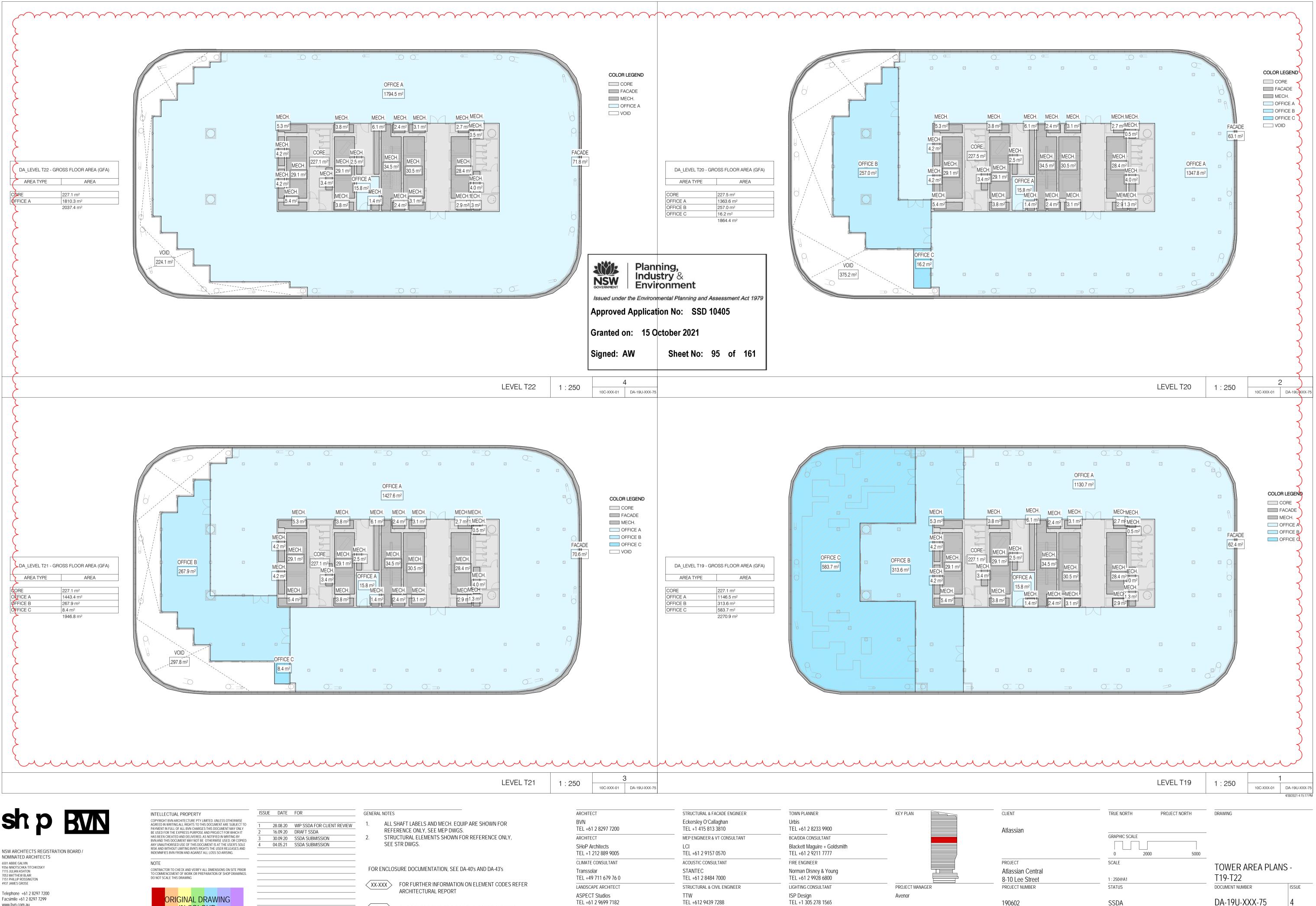
1EL +1 212 889 9005 CLIMATE CONSULTANT Transsolar TEL +49 711 679 76 0 LANDSCAPE ARCHITECT ASPECT Studios TEL +61 2 9699 7182

TEL +61 2 915/ 05/0 ACOUSTIC CONSULTANT STANTEC TEL +61 2 8484 7000 STRUCTURAL & CIVIL ENGINEER TTW TEL +612 9439 7288

TEL +61 2 9211 //// FIRE ENGINEER Norman Disney & Young TEL +61 2 9928 6800 LIGHTING CONSULTANT ISP Design Avenor TEL +1 305 278 1565



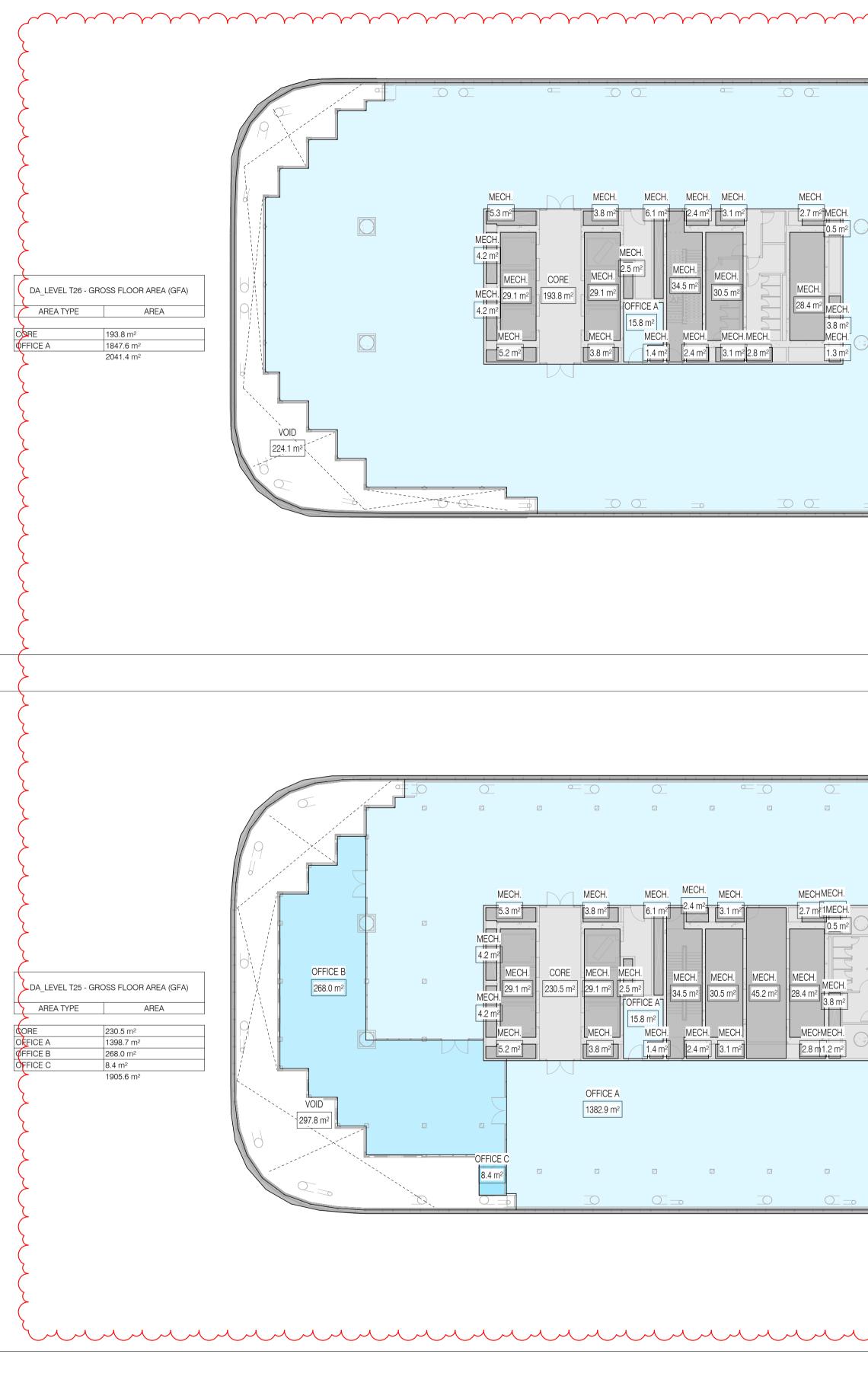




Facsimile +61 2 8297 7299 www.bvn.com.au

IN COLOUR

(FWT-XXX) FWT CODES REFER PROJECT ENCLOSURE SYSTEMS DA-40A-XXX-01



| sh | р | BVN |
|----|---|-----|
| | | |

Telephone +61 2 8297 7200 Facsimile +61 2 8297 7299 www.bvn.com.au

| INTELLECTUAL PROPERTY |
|---|
| COPYRIGHT BVN ARCHITECTURE PTY LIMITED. UNLESS OTHERWISE AGREED IN WRITING:ALL RIGHTS TO THIS DOCUMENT ARE SUBJECT TO PAYMENT IN FULL OF ALL BVN CHARGES:THIS DOCUMENT MAY ONLY |
| BE USED FOR THE EXPRESS PURPOSE AND PROJECT FOR WHICH IT HAS BEEN CREATED AND DELIVERED, AS NOTIFIED IN WRITING BY BVN:AND THIS DOCUMENT MAY NOT BE OTHERWISE USED, OR COPIED. ANY UNAUTHORISED USE OF THIS DOCUMENT IS AT THE USER'S SOLE |
| RISK AND WITHOUT LIMITING BVN'S RIGHTS THE USER RELEASES AND INDEMNIFIES BVN FROM AND AGAINST ALL LOSS SO ARISING. |

NOTE CONTRACTOR TO CHECK AND VERIFY ALL DIMENSIONS ON SITE PRIOR TO COMMENCEMENT OF WORK OR PREPARATION OF SHOP DRAWINGS. DO NOT SCALE THIS DRAWING

ORIGINAL DRAWING IN COLOUR

| ISSUE | DATE | FOR | GENERA |
|-------|----------|----------------------------|--------|
| 1 | 28.08.20 | WIP SSDA FOR CLIENT REVIEW | 1. |
| 2 | 16.09.20 | DRAFT SSDA | |
| 3 | 30.09.20 | SSDA SUBMISSION | 2. |
| 4 | 04.05.21 | SSDA SUBMISSION | |
| | | | |
| | | | |
| | | | FOR |
| | | | |
| | | | |

| RAL | NOTES | |
|-----|-------|--|

ALL SHAFT LABELS AND MECH. EQUIP ARE SHOW REFERENCE ONLY, SEE MEP DWGS. STRUCTURAL ELEMENTS SHOWN FOR REFERENCE SEE STR DWGS.

FOR ENCLOSURE DOCUMENTATION, SEE DA-40'S AND D

| XX-XXX | FOR FURTHER INFORMATION ON ELEMENT CODES REFER |
|--------|--|
| | ARCHITECTURAL REPORT |

(FWT-XXX) FWT CODES REFER PROJECT ENCLOSURE SYSTEMS DA-40A-XXX-01

| | COLOR LEGEND COLOR LEGEND CORE FACADE MECH. OFFICE A | | | | |
|-----------------------------------|--|---|---|---|--|
| OFFICE A 1831.8 m ² | FACADE 71.8 m ² | DA_LEVEL T24 - GROSS FLOOR AREA (GFA) AREA TYPE AREA CORE 231.4 m² OFFICE A 1318.2 m² OFFICE B 257.1 m² OFFICE C 16.2 m² 1822.9 m² | VOID 375.2 m ² | MECH. 5.3 m ² MECH. 4.2 m ² MECH. 29.1 m ² 4.2 m ² MECH. 5.2 m ² OFFICE B 257.1 m ² | MECH. 3.8 m ² CORE MECH. 231.4 m ² 29.1 m ² MECH. 3.8 m ² |
| | | nning, ustry & /ironment onmental Planning and Assessment Act 1979 | | OFFICE C | |
| | | ation No: SSD 10405 | | | |
| LEVEL T26 | 1:250 4 10C-XXX-01 DA-19U-XXX- COLOR LEGEND CORE | 76 | | | |
| | FACADE FACADE FACADE 70.6 m ² | DA_LEVEL T23 - GROSS FLOOR AREA (GFA) AREA TYPE AREA CORE 275.7 m ² OFFICE A 1101.8 m ² OFFICE B 313.7 m ² OFFICE C 583.7 m ² 2274.9 m ² | | MECH. 5.3 m ² 5.3 m ² MECH. 4.2 m ² MECH. 9.1 m ² 4.2 m ² MECH. 5.2 m ² | |
| | | | | FICE C 33.7 m ² | |
| LEVEL T25 | 1 : 250 3 10C-XXX-01 DA-19U-XXX- | 6 | mmm | <u> </u> | <u> </u> |
| WN FOR NCE ONLY, | ARCHITECT BVN TEL +61 2 8297 7200 ARCHITECT SHoP Architects TEL +1 212 889 9005 | STRUCTURAL & FACADE ENGINEER Eckersley O'Callaghan TEL +1 415 813 3810 MEP ENGINEER & VT CONSULTANT LCI TEL +61 2 9157 0570 | TOWN PLANNER Urbis TEL +61 2 8233 9900 BCA/DDA CONSULTANT Blackett Maguire + Goldsmith TEL +61 2 9211 7777 | KEY PLAN | CLII Atl |
| DA-43's | CLIMATE CONSULTANT Transsolar TEL +49 711 679 76 0 | ACOUSTIC CONSULTANT STANTEC TEL +61 2 8484 7000 | FIRE ENGINEER Norman Disney & Young TEL +61 2 9928 6800 | | PRO Atl 8-7 |

LANDSCAPE ARCHITECT

TEL +61 2 9699 7182

ASPECT Studios

STRUCTURAL & CIVIL ENGINEER

TEL +612 9439 7288

TTW

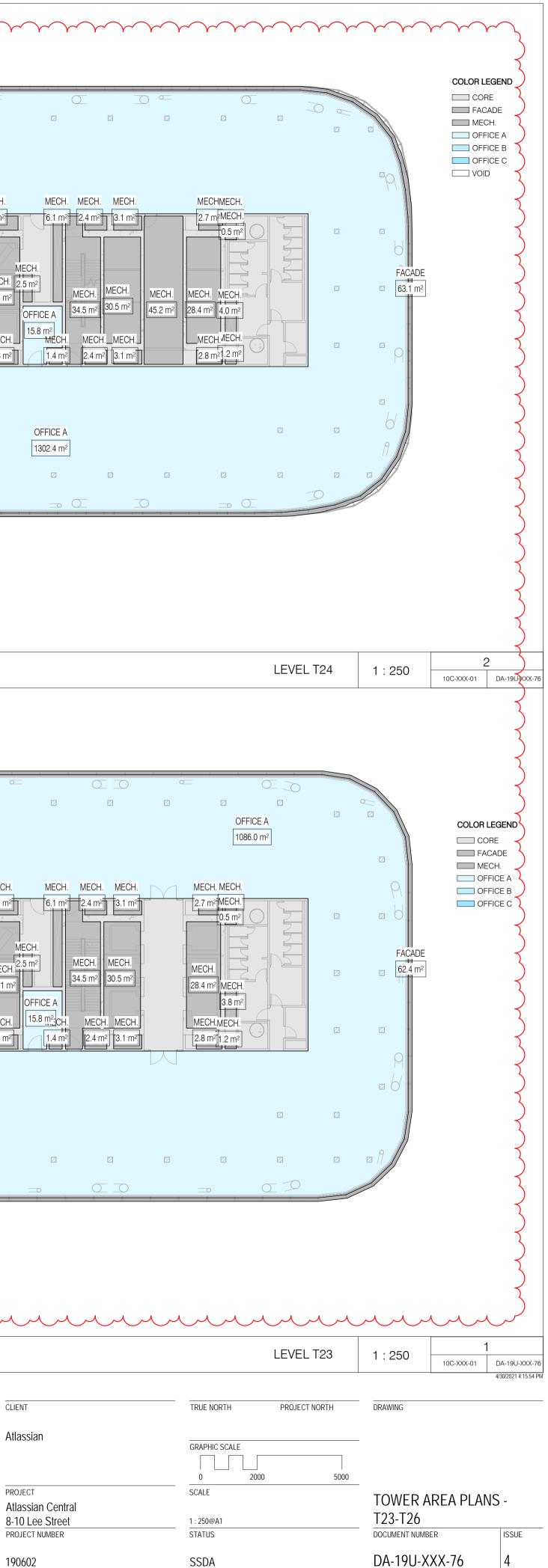
LIGHTING CONSULTANT

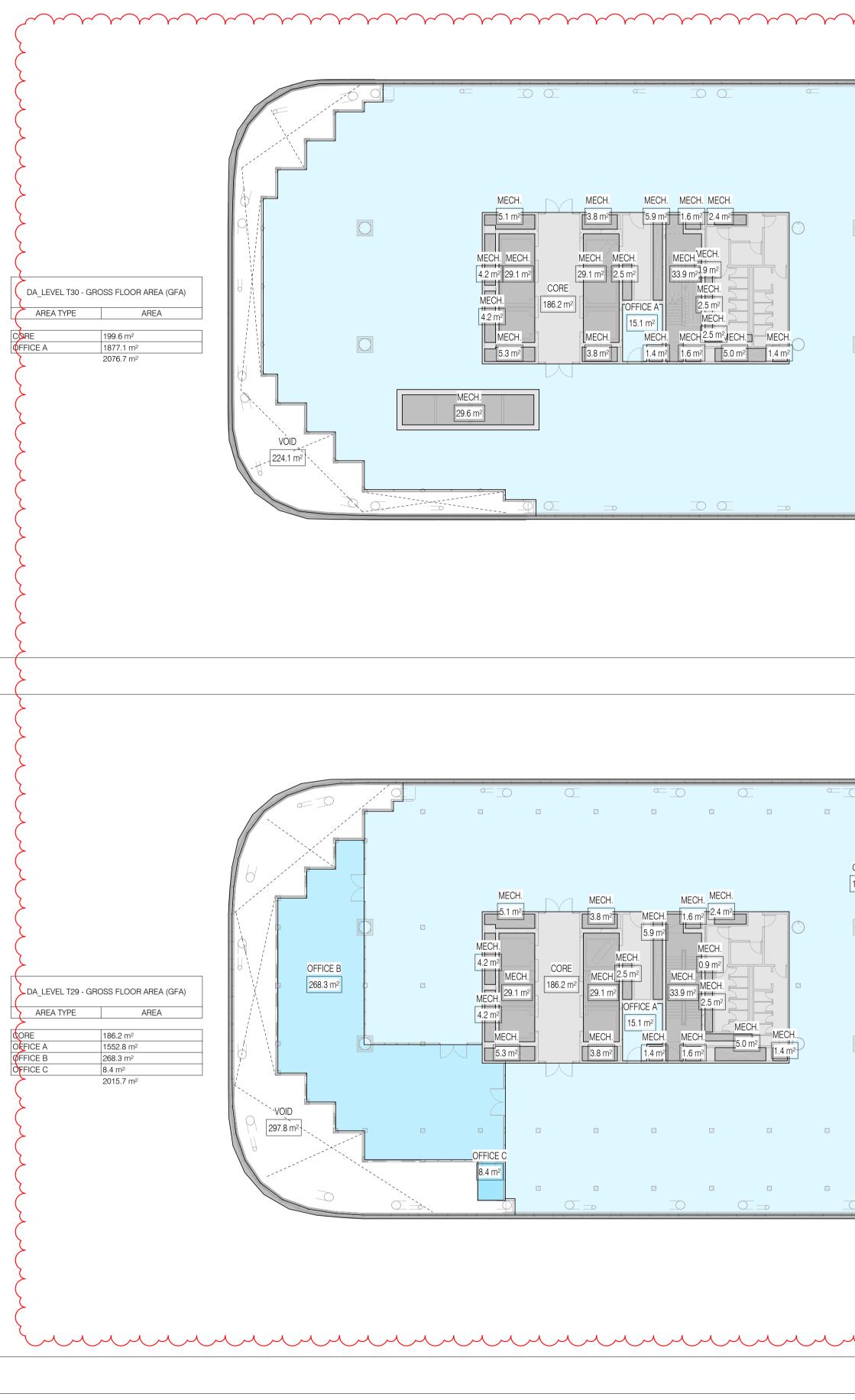
TEL +1 305 278 1565

ISP Design

PROJECT MANAGER

Avenor







Telephone +61 2 8297 7200 Facsimile +61 2 8297 7299 www.bvn.com.au

INTELLECTUAL PROPERTY INTELLECTORE PROFERENT COPYRIGHT BVN ARCHITECTURE PTY LIMITED. UNLESS OTHERWISE AGREED IN WRITINGALL RIGHTS TO THIS DOCUMENT ARE SUBJECT TO PAYMENT IN FULL OF ALL BVN CHARGES,THIS DOCUMENT MAY ONLY BE USED FOR THE EXPRESS PURPOSE AND PROJECT FOR WHICH IT HAS BEEN CREATED AND DELIVERED, AS NOTIFIED IN WRITING BY BVN:AND THIS DOCUMENT MAY NOT BE OTHERWISE USED, OR COPIED. ANY UNAUTHORISED USE OF THIS DOCUMENT IS AT THE USER'S SOLE RISK AND WITHOUT LIMITING BVN'S RIGHTS THE USER RELEASES AND INDEMNIFIES BVN FROM AND AGAINST ALL LOSS SO ARISING.

NOTE CONTRACTOR TO CHECK AND VERIFY ALL DIMENSIONS ON SITE PRIOR TO COMMENCEMENT OF WORK OR PREPARATION OF SHOP DRAWINGS. DO NOT SCALE THIS DRAWING

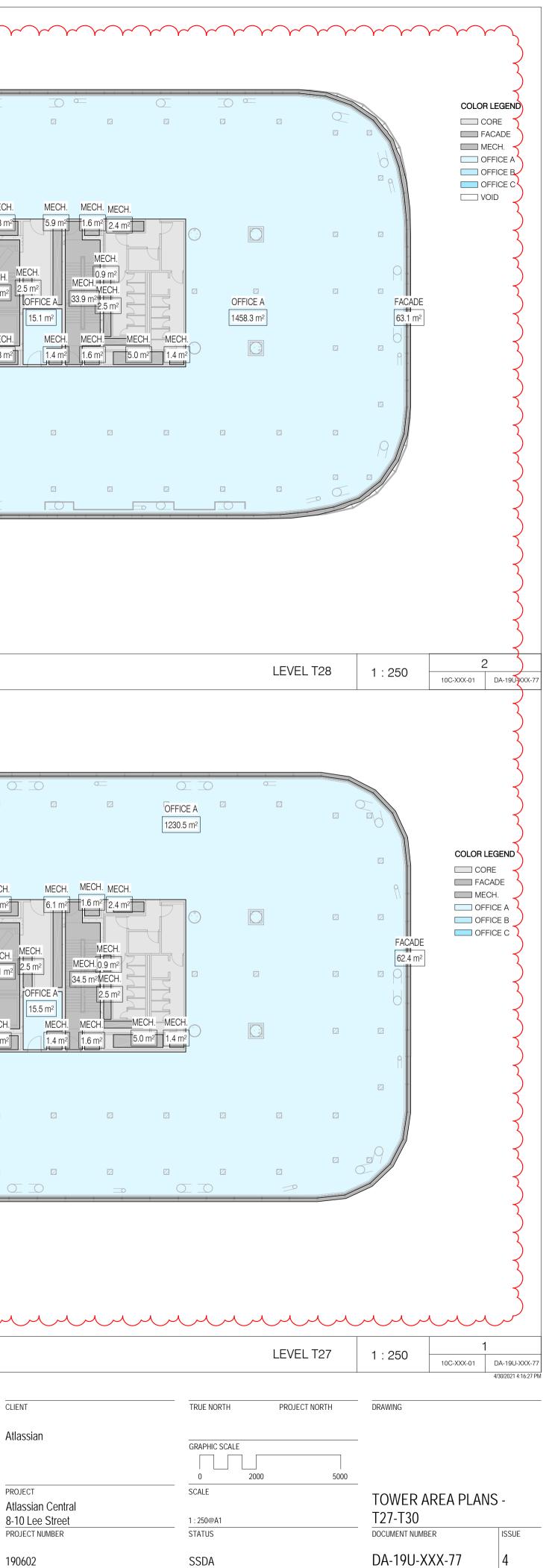
> ORIGINAL DRAWING IN COLOUR

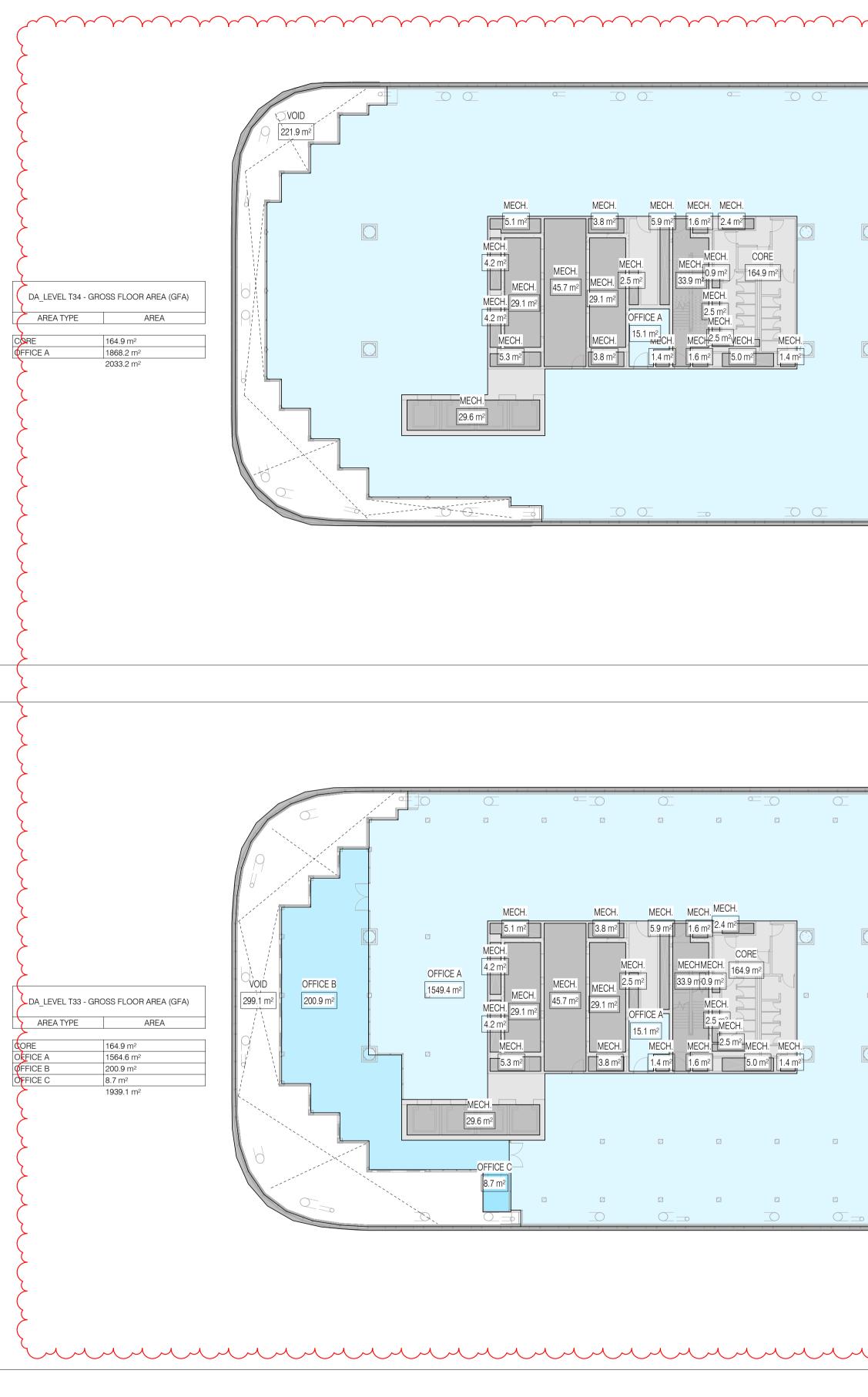
ISSUE DATE FOR 28.08.20 WIP SSDA FOR CLIENT REVIEW 16.09.20 DRAFT SSDA 30.09.20 SSDA SUBMISSION 04.05.21 SSDA SUBMISSION

GENE

| | | | | | <u> </u> |
|--|---|---|---|--|--------------------------|
| ECH. MECH. | COLOR LEGEND | | VOID 375.2 m ² | MECH. | MECH. |
| 9 m² 1.6 m² 2.4 m² 0 MECH. 0 0 0 33.9 m² 9 m² 0 0 A 0 0 0 <tr< td=""><td>P P D P</td><td>DA_LEVEL T28 - GROSS FLOOR AREA (GFA)AREA TYPEAREACORE186.6 m²OFFICE A1473.4 m²OFFICE B257.0 m²OFFICE C16.2 m²1933.2 m²</td><td>OFFICE B 257.0 m²</td><td>MECH. 4.2 m² MECH. 4.2 m² MECH. COR 186.6 4.2 m² 5.3 m²</td><td>3.8 m²</td></tr<> | P P D P | DA_LEVEL T28 - GROSS FLOOR AREA (GFA)AREA TYPEAREACORE186.6 m²OFFICE A1473.4 m²OFFICE B257.0 m²OFFICE C16.2 m²1933.2 m² | OFFICE B 257.0 m ² | MECH. 4.2 m ² MECH. 4.2 m ² MECH. COR 186.6 4.2 m ² 5.3 m ² | 3.8 m ² |
| | Issued under the Environ | ning, stry & ronment mental Planning and Assessment Act 1979 tion No: SSD 10405 | P Contraction of the second se | OFFICE C | |
| | Granted on: 15 O Signed: AW | october 2021 Sheet No: 97 of 161 | | | |
| LEVEL T30 | 1:250 4 10C-XXX-01 DA-19U-XXX-77 | | | | |
| OFFICE A 1337.6 m ² MECH. | COLOR LEGEND CORE FACADE TO.6 m ² CORE FACADE TO.6 m ² CORE FACADE TO.6 m ² CORE FACADE CORE FACADE CORE FACADE CORE FACADE CORE FACADE CORE FACADE CORE FACADE CORE FACADE CORE FACADE CORE FACADE CORE FACADE CORE FACADE CORE FACADE CORE FACADE CORE FACADE CORE FACADE CORE FACADE CORE FACADE CORE FACADE CORE CORE FACADE CORE | DA_LEVEL T27 - GROSS FLOOR AREA (GFA) AREA TYPE AREA CORE 195.9 m² OFFICE A 1246.1 m² OFFICE B 313.6 m² OFFICE C 583.7 m² 2339.3 m² | | OFFICE B 313.6 m ² WECH. 4.2 m ² 29.1 m ² WECH. 4.2 m ² 195.9 m ² | 129.1 m ² l |
| LEVEL T29 | 1 : 250 3 10C-XXX-01 DA-19U-XXX-77 | | | | |
| RAL NOTES ALL SHAFT LABELS AND MECH. EQUIP ARE SHOWN FOR REFERENCE ONLY, SEE MEP DWGS. STRUCTURAL ELEMENTS SHOWN FOR REFERENCE ONLY, SEE STR DWGS. | ARCHITECT BVN TEL +61 2 8297 7200 ARCHITECT SHoP Architects | STRUCTURAL & FACADE ENGINEER Eckersley O'Callaghan TEL +1 415 813 3810 MEP ENGINEER & VT CONSULTANT LCI | TOWN PLANNER Urbis TEL +61 2 8233 9900 BCA/DDA CONSULTANT Blackett Maguire + Goldsmith | KEY PLAN | Atl |
| OR ENCLOSURE DOCUMENTATION, SEE DA-40'S AND DA-43'S | TEL +1 212 889 9005 CLIMATE CONSULTANT Transsolar TEL +49 711 679 76 0 LANDSCAPE ARCHITECT | TEL +61 2 9157 0570 ACOUSTIC CONSULTANT STANTEC TEL +61 2 8484 7000 STRUCTURAL & CIVIL ENGINEER | TEL +61 2 9211 7777 FIRE ENGINEER Norman Disney & Young TEL +61 2 9928 6800 LIGHTING CONSULTANT | PROJECT MANAGER | PRC Atl 8-2 PRC |
| ARCHITECTURAL REPORT | ASPECT Studios TEL +61 2 9699 7182 | TTW TEL +612 9439 7288 | ISP Design TEL +1 305 278 1565 | Avenor | 19 |

FWT-XXX FWT CODES REFER PROJECT ENCLOSURE SYSTEMS DA-40A-XXX-01







Telephone +61 2 8297 7200 Facsimile +61 2 8297 7299 www.bvn.com.au

INTELLECTUAL PROPERTY INTELLECTORE PROFERENT COPYRIGHT BVN ARCHITECTURE PTY LIMITED. UNLESS OTHERWISE AGREED IN WRITING ALL RIGHTS TO THIS DOCUMENT ARE SUBJECT TO PAYMENT IN FULL OF ALL BVN CHARGES;THIS DOCUMENT MAY ONLY BE USED FOR THE EXPRESS PURPOSE AND PROJECT FOR WHICH IT HAS BEEN CREATED AND DELIVERED, AS NOTIFIED IN WRITING BY BVN:AND THIS DOCUMENT MAY NOT BE OTHERWISE USED, OR COPIED. ANY UNAUTHORISED USE OF THIS DOCUMENT IS AT THE USER'S SOLE RISK AND WITHOUT LIMITING BVN'S RIGHTS THE USER RELEASES AND INDEMNIFIES BVN FROM AND AGAINST ALL LOSS SO ARISING.

NOTE CONTRACTOR TO CHECK AND VERIFY ALL DIMENSIONS ON SITE PRIOR TO COMMENCEMENT OF WORK OR PREPARATION OF SHOP DRAWINGS. DO NOT SCALE THIS DRAWING

ORIGINAL DRAWING IN COLOUR

ISSUE DATE FOR 28.08.20 WIP SSDA FOR CLIENT REVIEW 16.09.20 DRAFT SSDA 30.09.20 SSDA SUBMISSION 04.05.21 SSDA SUBMISSION

GENERAL NOTES

ALL SHAFT LABELS AND MECH. EQUIP ARE SHOW REFERENCE ONLY, SEE MEP DWGS. STRUCTURAL ELEMENTS SHOWN FOR REFERENCE SEE STR DWGS.

FOR ENCLOSURE DOCUMENTATION, SEE DA-40'S AND D

- XX-XXX FOR FURTHER INFORMATION ON ELEMENT CODES REFER ARCHITECTURAL REPORT
- **FWT-XXX** FWT CODES REFER PROJECT ENCLOSURE SYSTEMS DA-40A-XXX-01

| | | | | | | \sim |
|-----------------------------------|--|---|---|--|--|---|
| OFFICE A 1853.1 m ² | | COLOR LEGEND CORE FACADE MECH. OFFICE A VOID | DA_LEVEL T32 - GROSS FLOOR AREA (GFA) AREA TYPE AREA TYPE AREA OFFICE A 1482.1 m² OFFICE B 203.5 m² OFFICE C 16.5 m² 1905.8 m² | P VOID | 12 MECH. 4.2 m ² | MECH. 3.8 m ² MECH. 29.1 m ² 0.3 m ² MECH. 3.8 m ² |
| | 0 | SOVERNMENT Indu SOVERNMENT Enviro | ning, Istry & ironment Inmental Planning and Assessment Act 1979 Intion No: SSD 10405 | 375.9 m ² | OFFICE C | |
| | | Granted on: 15 Signed: AW | October 2021 Sheet No: 98 of 161 | | | |
| LEVEL T34 | 1 : 250 | 4 10C-XXX-01 DA-19U-XXX-78 | | | | |
| | FACADE | COLOR LEGEND CORE FACADE MECH. OFFICE A OFFICE B OFFICE C VOID | DA_LEVEL T31 - GROSS FLOOR AREA (GFA) AREA TYPE AREA CORE 240.7 m² OFFICE A 1246.1 m² OFFICE B 267.7 m² OFFICE C 555.6 m² 2310.2 m² | | MECH. 29.1 m ² 4.2 m ² 4.2 m ² 4.2 m ² 4.2 m ² 5.3 m ² 5.3 m ² 0FFICE B 54.6 m ² | MECH. 3.8 m ² CORE 29.1 m ² MECH. 3.8 m ² MECH. 3.8 m ² |
| LEVEL T33 | 1 : 250 | 3 10C-XXX-01 DA-19U-XXX-78 | ······ | <u> </u> | | |
| WN FOR NCE ONLY, | ARCHITE SHOP A TEL +1 CLIMATE | 1 2 8297 7200 CT rchitects 212 889 9005 CONSULTANT | STRUCTURAL & FACADE ENGINEER Eckersley O'Callaghan TEL +1 415 813 3810 MEP ENGINEER & VT CONSULTANT LCI TEL +61 2 9157 0570 ACOUSTIC CONSULTANT | TOWN PLANNER Urbis TEL +61 2 8233 9900 BCA/DDA CONSULTANT Blackett Maguire + Goldsmith TEL +61 2 9211 7777 FIRE ENGINEER | KEY PLAN | CLII Atl |
| DA-43's NT CODES REFER | Transso TEL +49 | lar 9 711 679 76 0 | STANTEC TEL +61 2 8484 7000 | Norman Disney & Young TEL +61 2 9928 6800 | | At |

LANDSCAPE ARCHITECT ASPECT Studios TEL +61 2 9699 7182 STRUCTURAL & CIVIL ENGINEER TTW TEL +612 9439 7288

LIGHTING CONSULTANT ISP Design TEL +1 305 278 1565

